UNITED STATES SECURITIES AND EXCHANGE COMMISSION

WASHINGTON, D.C. 20549

FORM 10-K

(Mark One)

ANNUAL REPORT PURSUANT TO SECTION 13 OR 15(d) OF THE SECURITIES EXCHANGE ACT OF 1934

For the fiscal year ended January 2, 2021

OR

□ TRANSITION REPORT PURSUANT TO SECTION 13 OR 15(d) OF THE SECURITIES EXCHANGE ACT OF 1934

SECUR

For the transition period from______ to _____

Commission file number 0-21835

HELIOS TECHNOLOGIES, INC.

(Exact name of registrant as specified in its charter)

FLORIDA

(State or Other Jurisdiction of Incorporation or Organization) 1500 WEST UNIVERSITY PARKWAY

SARASOTA, FLORIDA (Address of Principal Executive Offices)

941/362-1200

(Registrant's Telephone Number, Including Area Code)

Securities registered pursuant to Section 12(b) of the Act:

Trading								
Title of each class	Symbol(s)	Name of each exchange on which registered						
Common Stock \$.001 Par Value	HLIO	The NASDAQ Global Select Market						
Securities registered pursuant to Section 12(g) of the Act: None								
Indicate by check mark if the registrant is a well-known seaso	ned issuer, as defined in Rule 405 of	the Securities Act. Yes 🗵 No 🗆						
Indicate by check mark if the registrant is not required to file	reports pursuant to Section 13 or Sect	ion 15(d) of the Exchange Act. Yes \Box No \boxtimes						
Indicate by check mark whether the Registrant (1) has filed all reports required to be filed by Section 13 or 15(d) of the Securities Exchange Act of 1934 during the preceding 12 months (or for such shorter period that the Registrant was required to file such reports), and (2) has been subject to such filing requirements for the past 90 days. Yes 🛛 No								
Indicate by check mark whether the registrant has submitted e 232.405 of this chapter) during the preceding 12 months (or for such s	5 5	ile required to be submitted pursuant to Rule 405 of Regulation S-T (§ equired to submit such files). Yes \boxtimes No \square						
Indicate by check mark whether the registrant is a large accelerated filer, an accelerated filer, a non-accelerated filer, smaller reporting company, or an emerging growth company. See the definitions of "large accelerated filer," "accelerated filer," "smaller reporting company," and "emerging growth company" in Rule 12b-2 of the Exchange Act.								
Large accelerated filer	⊠ Accelerated f	ĭler 🛛						
Non-accelerated filer	□ Smaller Repo	orting Company 🛛						
Emerging growth company								

59-2754337 (I.R.S. Employer Identification No.)

entification N

34243 (Zip Code)

If an emerging growth company, indicate by check mark if the registrant has elected not to use the extended transition period for complying with any new or revised financial accounting standards provided pursuant to Section 13(a) of the Exchange Act. \Box

Indicate by check mark whether the registrant has filed a report on and attestation to its management's assessment of the effectiveness of its internal control over financial reporting under Section 404(b) of the Sarbanes-Oxley Act (15 U.S.C. 7262(b)) by the registered public accounting firm that prepared or issued its audit report. Indicate by check mark whether the registrant is a shell company (as defined in Rule 12b-2 of the Exchange Act). Yes 🗆 No 🗵

The aggregate market value of the shares of voting common stock held by non-affiliates of the Registrant, computed by reference to the closing sales price of such shares on the

Nasdaq Stock Market, LLC, as of the last business day of the Registrant's most recently completed second fiscal quarter was \$1,167,758,700. The Registrant had 32,193,734 shares of common stock, par value \$.001, outstanding as of February 19, 2021.

DOCUMENTS INCORPORATED BY REFERENCE

Portions of the Registrant's Proxy Statement for the 2021 Annual Meeting of Shareholders to be held June 3, 2021, which is expected to be filed with the Securities and Exchange Commission on or about April 23, 2021, have been incorporated by reference into Part III, Items 10, 11, 12, 13 and 14 of this Annual Report on Form 10-K.

PART 1

ITEM 1. BUSINESS

Our Business

Overview and Strategy

Helios Technologies, Inc. ("Helios," the "Company," "we," "us" or "our"), and its wholly-owned subsidiaries, is a global industrial technology leader that develops and manufactures solutions for both the hydraulics and electronics markets. We were originally founded in 1970 as Sun Hydraulics Corporation, which designed and manufactured cartridge valves for hydraulics systems. We changed the Company's legal name on June 13, 2019, from Sun Hydraulics Corporation to Helios Technologies, Inc.

Today we operate under two business segments: Hydraulics and Electronics. These businesses design and manufacture hydraulic cartridge valves, hydraulic quick release couplings and customized electronic controls systems and displays for a variety of end markets, as well as design complete hydraulic systems.

A little over five years ago, we set out a 10-year vision to achieve \$1 billion in sales through a combination of organic growth and acquisitions and to deliver operating margins in excess of 20%.

In addition to our expectation of compounded annual organic growth in the high single digits to low double digits, we have an active pipeline and a history of acquiring companies with niche technologies as well as strong profitability. We are augmenting our strategy with additional value streams that will help us to execute on our goals and potentially accelerate the achievement of our strategic vision. We believe the value streams will deliver growth, diversification and market leading financial performance as we develop into a more sophisticated, globally oriented, customer centric and learning organization. These are:

- 1. <u>Protect the business</u> through customer centricity and drive cash generation through the launch of new products and leveraging existing products;
- 2. <u>Think and act globally</u> to better leverage our assets, accelerate innovation and diversify end markets by driving intra- and inter-company initiatives and by building in the region for the region;
- 3. Create greater opportunities for growth while reducing risk and cyclicality by <u>diversifying our markets and sources of revenue</u> by swarming commercial opportunities that leverage our products and technologies' value in new markets such as defense and commercial food service; and
- 4. <u>Develop our talent</u>, our most critical resource, through a culture of customer-centricity through the embracement of diversity, engagement of the team, focus on shared, deeply rooted values and promotion of a learning organization.

Our strategy is underpinned by the execution of acquisitions which we expect to include bolt-on flywheel type acquisitions (up to \$100 million in enterprise value) and the evaluation of more transformative type acquisitions (\$100 million to \$1 billion in enterprise value). The objective of our acquisition strategy is to enhance Helios by:

- Growing our current product portfolio or adding new technologies and capabilities that complement our current offerings;
- Expanding geographic presence; and
- Bringing new customers or markets.

To support the execution of our strategy, our financial strategy is oriented on delivering industry leading margins, a strong balance sheet and sufficient financial flexibility to support organic and acquisitive growth.

We align our internal key performance indicators with our strategy to ensure our short-term actions will deliver long-term expectations.

A primary focus of our strategic thinking is the identification of megatrends that will impact the future capital equipment and industrial goods markets. We have identified three megatrends: globalization, growing sophistication of safe machinery and equipment and increased computing power, as further described below:

Globalization. We believe global population growth and urbanization, driven predominantly by Asian mega-cities, will generate ongoing demand for infrastructure projects, resources and food production, all of which require equipment and machinery from our key end markets.

Sophistication of safe machinery and equipment. Machine users increasingly demand safety, productivity, efficiency, and automated control. Advancements in the design of these machines require continuous evolution of critical components such as hydraulic and electronic functionality and control.

Increased computing power. In the current electronic and digital age, electronics are increasingly used to activate processes which were once activated only manually or mechanically. Information is increasingly being converted into a form that allows it to be processed, stored and transmitted digitally, resulting in both time and energy savings.

Our culture of innovation is at the core of our business. We have approximately 200 engineers in support of product innovation, as well as technical support and customer service. We believe our product innovation will aid organic growth and fill the expected demand resulting from the identified megatrends. All growth initiatives are intended to preserve Helios's history of superior profitability and financial strength.

Acquisitions

We initiated our strategy to diversify and grow in 2016 with an acquisition in the electronics industry which served a variety of end markets. Since then, our acquisitions have further diversified our product offerings and the markets we serve as well as expanded our geographic presence.

- On December 5, 2016 we acquired Enovation Controls, LLC ("Enovation"). With this acquisition, we expanded our electronic and digital capabilities and further diversified our business, gaining access to the new, highly specialized engine driven equipment, marine and recreation vehicle markets and customers seeking complete machine control.
- On April 5, 2018, we acquired Faster S.r.l. ("Faster") and expanded our hydraulics product offering with quick release hydraulic coupling solutions. The Faster acquisition further strengthened our position within the agriculture, construction equipment and general industrial markets. Faster's primary manufacturing operations are co-located with its headquarters near Milan, Italy. Additional manufacturing occurs in the U.S. and India and the company has sales offices in China, Brazil and Germany.
- On August 1, 2018, Helios acquired Custom Fluidpower Pty Ltd ("Custom Fluidpower"). Custom Fluidpower is a leading Australian fluid power distributor and custom design solutions and service provider, serving a broad array of industrial end markets, including mining, material handling, agriculture, construction, energy/oil & gas and others. Custom Fluidpower has eight locations throughout Australia where engineering solutions are provided, including four that operate as value-add distributors and four that conduct repair work for hydraulics systems. The Custom Fluidpower acquisition further diversified our hydraulics product and service portfolio, broadened our global footprint and provided us with access to the growing Asia Pacific ("APAC") market.

- On November 6, 2020, we acquired BWG Holding I Corp. (known as "Balboa Water Group" or "Balboa"). Balboa is an innovative market leader of
 electronic controls for the health and wellness industry with proprietary and patented technology that enables end-to-end electronic control systems
 for therapy baths and spas. Headquartered in Costa Mesa, California, Balboa's manufacturing operations are located in Mexico, with additional sales
 and warehouse operations in Denmark. The Balboa acquisition expanded Helios's electronic control technology with complementary AC
 (alternating current) capabilities and enabled further diversification of end markets.
- Subsequent to the end of 2020, we acquired all of the assets of BJN Technologies, LLC, an innovative engineering solutions provider that was
 founded in 2014. With the acquisition, we formed the Helios Center of Engineering Excellence ("Engineering Center" or "Helios Engineering") to
 centralize our technology advancements and new product development and better leverage existing talents across the electronics segment initially,
 and then throughout all of Helios.

Business Segments

Our Hydraulics segment includes products sold under the Sun Hydraulics, Faster and Custom Fluidpower brands. The Electronics segment includes products sold under the Enovation Controls, Murphy and Balboa Water Group brands. Financial information about our business segments is presented in Note 16 of the Notes to the Consolidated Financial Statements included in this Annual Report.

Hydraulics

There are three key technologies within our Hydraulics segment: cartridge valve technology ("CVT"), quick-release hydraulic couplings solutions ("QRC") and hydraulic system design ("Systems"). Our CVT products provide functions important to a hydraulic system: to control rates and direction of fluid flow and to regulate and control pressures. We pioneered a fundamentally different design platform employing a floating construction that results in a self-alignment characteristic. This design provides better performance and reliability advantages compared with most competitors' product offerings. Our cartridge valves are offered in five size ranges and include both electrically actuated and hydro-mechanical products. They are designed to be able to operate reliably at higher pressures, making them equally suitable for both industrial and mobile applications.

Hydraulic systems are increasingly taking signals from on-board electronic control systems, making it necessary for hydraulic products to be capable of digital communication. In response to this we have aggressively expanded our CVT offering of electrically actuated cartridge valves. In 2017, we introduced FLeXTM, a new electro-hydraulic product line offering high-performance electro-hydraulic products. Since 2018, we have continued to introduce new products under the FLeXTM Series, further expanding our electro-hydraulic product offering for both the mobile and industrial hydraulics markets.

QRC products allow users to connect and disconnect quickly from any hydraulic circuit without leakage and ensure high-performance under high temperature and pressure using one or multiple couplers. Quick connection of multiple hydraulic lines can be accomplished through the use of a MultiFaster or casting solution. Simultaneous connection of several lines is an important feature in many applications and allows for dramatic reduction of connection time, even when the system is under pressure. We design, engineer and distribute hydraulic coupling solutions primarily in the agriculture, construction equipment and industrial markets.

Systems provides engineered solutions for machine users, manufacturers or designers to fulfill complete system design requirements including electro-hydraulic, remote control, electronic control and programmable logic controller systems, as well as automation of existing equipment. The systems we manufacture:

- are highly efficient;
- increase and optimize productivity;
- introduce safer operating procedures;

- are smaller in size than competitive products;
- allow for ease of maintenance; and
- reduce energy costs.

Electronics

We are an international leader in custom-tailored solutions for many industrial and commercial applications, including engines, engine-driven equipment and specialty vehicles with a broad range of rugged and reliable instruments such as displays, controls and instrumentation products through our Enovation Controls, Zero Off, Murphy and HCT brands. With the Balboa brand, we are also an industry leader in the health and wellness market providing comprehensive, electronic control systems with proprietary and patented technology for therapy bath and spas from a single source.

As an innovative manufacturer of electronic controls and displays, we serve a variety of markets including off-highway, recreational and commercial marine, power sports and specialty vehicles, agriculture and water pumping, power generation, engine-driven industrial equipment and health and wellness. We partner directly with OEMs and support a worldwide network of authorized distributors and systems integrators. We make significant investments to garner an intense understanding of unique applications to solve complex system challenges.

Our focus is on creating customized systems that solve complex problems for niche mid-market volume customers. This allows us to target customers or industries that see value in this level of integration, and as a result, our customer list contains a wide variety of OEM applications. Product categories include traditional mechanical and electronic gauge instrumentation, plug and go CAN-based instruments, robust environmentally sealed controllers, hydraulic controllers, pumps and water flow systems, engineered panels, process monitoring instrumentation, printed circuit board assembly and wiring harness design. Our technologies can be used in both mobile, or DC power applications, as well as fixed, or AC power applications.

We offer our customers the ability to customize software on their products from the graphics for our PowerView®TM line of LCD displays. Our displays offer easy-to-read, bonded LCD graphical views with the industry's best readability even in direct sunlight or harsh weather conditions. Our controllers are built with the ability to withstand a wide ambient temperature range. User friendly software configuration tools allow engineers and non-engineers alike to create customized systems that solve complex problems on their equipment making the user experience more seamless.

Our panel solutions offer customized design and simple, turnkey solutions and our Industrial Panel Division offers engineers dedicated to applications, wire harnesses, panels and software development. Engineers focus entirely on custom and standard solutions built to desired specifications. Our services for design and development include on-site installation and testing with reviews to ensure the solution works with the application out of the box.

Globally, electronics products are sold primarily direct to OEM customers, with about 25% sold through independent, authorized channel partners in 2020. We continue to implement a strategic initiative to further diversify our channels to market, our geographic reach and end markets served. In addition to acquisitions such as Balboa, this effort includes the development of distribution partners globally. These efforts assist in our ability to diversify our global customer base, allowing us to grow more quickly, diversify the end-markets we serve, and expand our customer base.

Engineering

Subsequent to the end of 2020, we established the Helios Center of Engineering Excellence, LLC to serve both our segments. Helios Engineering will play an important role in all aspects of our business including design, manufacturing, sales, marketing and technical support. Importantly, Helios Engineering will advance ongoing joint product development efforts to address the megatrend of the electrification of machines.



Engineering teams work cross-functionally between the segments where engineers in the Electronics segment bring expertise to enable electrification of products and systems within the Hydraulics segment. While the core value of our products have been critical to our companies' historical success and will remain important in the future, we see significant opportunities in bringing together the technology of hydraulics and electronics to create new products to better serve future market trends.

Manufacturing

<u>Hydraulics</u>

We utilize process-intensive manufacturing operations that make extensive use of automated handling and assembly technology, where possible, to perform repetitive tasks, thus promoting manufacturing efficiencies and workplace safety. We employ lean techniques to continually improve our productivity and efficiency. Our hydraulics business is capital intensive which affords us the ability to choose whether we produce in-house and/or out-source component parts and finishing processes. We have manufacturing hubs in the U.S., Europe, the Middle East and Africa ("EMEA") and APAC providing "in the region, for the region" support to our customers. In 2019, we added manufacturing capacity and capability in China, further extending our global footprint as part of that element of our strategy.

We hold significant raw materials, work in process and finished goods in all of the businesses within the Hydraulics segment. The raw materials used, primarily aluminum and steel, are commercially available from multiple sources. Finished goods consist of customer orders that are completed but have not been shipped.

We have negotiated certain long-term agreements ("LTA") with our key suppliers. Terms and conditions of these agreements include pricing, annual quantity estimates, quality standards, safety stock quantities and lead time expectations. The LTAs are intended to provide the Company and the supplier with a framework for effective long-term planning and utilization of assets.

<u>Electronics</u>

We offer a wide range of advanced manufacturing and engineering capabilities, including mechanical and electrical hardware design, software design, product testing, harness engineering and more. State-of-the-art manufacturing and test capabilities include LCD bonding, surface mount technology ("SMT") with 3D solder paste inspection, 3D automated optical inspection, x-ray inspection and highly accelerated life test and highly accelerated stress screen ("HALT" and "HASS") chambers for accelerated product lifecycle testing. Multipoint functional testing is conducted to ensure quality control of our products before they are delivered to our customers. Products are serialized, and test data is captured against serial numbers and stored in a manufacturing execution system ("MES") database.

Our global operating system is tied together via an enterprise and manufacturing resource planning system, and we deploy Lean manufacturing and Six Sigma principles and tools to drive ongoing quality and productivity improvements. This allows us to identify and remove variation and waste in our manufacturing and business processes while driving continuous improvements in lead times and quality.

We are a customer focused, project-based organization engaging with customers in long-term product plans and contracts, backed by vertically integrated manufacturing capabilities. Our strategic investment in vertically integrated manufacturing processes such as wire processing, sheet metal fabrication, LCD bonding, and surface mount technology enable speed to market in developing highly engineered electronics engine and machine control solutions for OEMs.

Our globally aligned raw materials and finished goods inventory strategies allow us to maintain high service levels for customers. Electronics raw materials long lead times are carefully planned and managed to ensure we meet demand.

Sales and Marketing

In 2020, no single customer made up more than 6% of consolidated net sales across the company.

Hydraulics

In 2020, 78% of Helios's sales were derived from the Hydraulics segment. Our 2020 Hydraulics segment sales were distributed fairly evenly among our three major geographic regions with 32% to the Americas, 32% to EMEA and 36% to APAC.

We market and sell hydraulic products through value-add distributors and directly to OEMs. Our global channel partner network includes representation in many industrialized markets, and approximately 60% of segment sales are attributed to our channel partners who generally combine our products with other hydraulic components to design a complete hydraulic system. Sales direct to OEMs for integration in their machines make up the remaining 40%. We rely heavily on our distribution network in the U.S. with 72% of segment sales in this region going through channel partners. In EMEA and APAC, sales are split more evenly between OEMs and distributors. Technical support is provided by local experts based at each of our global operations.

We provide end users with technical information through the websites of our operating companies and catalogs in multiple languages, including all information necessary to specify and obtain our products. We believe this approach helps stimulate demand for our products.

<u>Electronics</u>

Electronic products are sold globally both to OEM customers and through distributors. OEM sales constituted 75% of total Electronics segment sales in 2020. Building strong partnerships with OEMs is a priority. We rely on direct customer contacts to stimulate demand for our products. We work closely with our OEM customers to design and deliver innovative reliable products for specific applications. Our hardware and software products are designed and modified with the customer utilizing our extensive application knowledge to create unique system level products that cannot be easily replaced by simply switching out components. Twenty-four-hour customer service support and an in-house technical service department is available before, during and after the initial sale to create sustainable partnerships with our customers.

Our OEM sales team collaborates with large OEMs, whereas the Distributor sales team works with a large number of distributors of varying sizes. Over the last few years, we reconstituted our sales teams to create a heavier focus on distributor sales. Overall, approximately 25% of 2020 segment sales were derived from independent, authorized distributor channel partners.

Geographically, our 2020 Electronics segment sales represented 81% to the Americas, 9% to EMEA and 10% to APAC. There is a well-defined initiative to grow sales in EMEA and APAC as part of our growth strategy. Additionally, synergies identified at the time of acquisition utilize customer relationships from the Hydraulics segment to create pull through of electronic products, and joint product development has created additional sales opportunities for both segments.

Competition

Hydraulics

Competitors in the hydraulics market are broken down into three categories: full-line hydraulics system producers, component-only producers of CVT or QRC products, and low-cost producers. Most competitors market globally. Full-line producers, such as Parker Hannifin and Danfoss, can provide complete hydraulic systems to their customers, including components functionally like those manufactured in our Hydraulics segment. Similar to Helios, component-only producers are entities that offer only CVT or QRC products, while additional parts of the hydraulics system are obtained from other manufacturers. These include HydraForce, Inc. and Delta Power Company. Low-cost producers, such as Winner and Valvole Italia, are competitors who have emerged in low-cost production areas such as APAC and Europe. These competitors will typically copy our products and like products designed by competitors. Low-cost producers generally have a limited product range compared with full line or cartridge valve and quick release coupling only producers, which restricts their ability to be competitive.

We believe that we compete based upon the quality, reliability, price, value, speed of delivery and technological characteristics of our products and services.

Electronics

Competition within the electronics market is very broad with competitors ranging from large multinational companies with full electronics offerings, such as Continental and Garmin, to small niche companies that specialize in one product type. Enovation Controls is a niche player in the displays, controllers, gauges and instrumentation panel markets. Balboa is a niche player providing single source control and water flow systems in the health and wellness industry.

The market for products designed and manufactured by Enovation Controls is relatively fragmented with the top four to six companies comprising the majority of the market, mostly servicing the automotive space. Enovation Controls differentiates itself through product quality, customization ability and service with a focus on mid-market niche markets that are not well served by the large competitors. Our engagement and speed to market set us apart from larger competitors.

Balboa Water Group is the largest supplier of integrated end-to-end solutions for the therapy and wellness spa and bath market and is the only supplier capable of providing the full spectrum of components, from controls and displays to pumps and jets. By providing integrated architecture of hardware and software that is customized to match specific OEM products, Balboa creates a high cost to switch suppliers.

Our overall position in our key markets is defensible due to high barriers to switching suppliers, such as up-front engineering and programming costs, and positive perceptions among core customers on key selection criteria, including quality and service.

Human Capital

We believe our employees are fundamental to our success. We are focused on continuing to attract and retain strong talent and furthering the development of our workforce through programs that not only enhance technical abilities but also strengthen leadership, communication and collaboration skills that contribute to our high performing, team-oriented culture. Helios is committed to attracting and developing a diverse workforce. In our core values, we believe that we should treat others as they want to be treated, fostering an inclusive and welcoming environment for our colleagues and their ideas.

At the end of our 2020 fiscal year we employed over 2,000 colleagues worldwide. Approximately 54% of our employees are located in the Americas region, 27% in the EMEA region and 19% in APAC. In addition, we have a committed service agreement with a third party that supports nearly 1,200 jobs in Mexico and serves as an integral part of our supply chain. We also hire consultants, independent contractors and temporary workers as needed to augment our workforce.

Employees are guided by our core values and Code of Business Conduct and Ethics. The Company and its employees believe that respecting others means recognizing the dignity of every person and embracing diversity around the globe. Helios is committed to maintaining a workplace free from discrimination and harassment and encourages diversity in its hiring and employment practices. Our leadership and employees strive to "do the right thing by living with integrity," which includes caring for communities around the world and the people they employ.

We continue to promote diversity throughout our organization. Notably, sixty percent (60%) of our executive officers are female and our executive team represents three different national origins.

As part of our talent development initiatives, and to support our diversity and inclusion efforts, we partner with a third-party consulting firm with whom we have developed and launched multiple programs including the Helios Leadership Development Program ("HLDP"), with employees based in six different countries. The in-depth year-long program reinforces the importance of diversity & inclusion, as well as many elements of business acumen. Also core to the program was the establishment of a global mentoring program to help guide these future leaders of our Company.

Our employees also participate in a 3C Triad Coaching Program, a three-month online coaching program which focuses on the core elements of Coaching, Communication & Collaboration. The Triad Program goals are to build leadership capabilities while developing skills to support the growth and development of peers, and involves participants from nine countries across all of our businesses.

The Company is committed to the safety of its employees. Each company within our group maintains environmental, health and safety policies that seek to promote the operation of our business in a manner that is protective of the health and safety of the public and our employees. Several of our businesses have onsite medical clinics for employees and their families. Our companies offer several health and welfare programs to employees to promote fitness and wellness and preventative healthcare. In addition, our employees are offered a confidential employee assistance program that provides professional counseling to employees and their family members.

We have approximately 440 employees in Italy who are represented by a union. We have constructive and productive dialog on a regular basis with union leaders. To the best of our knowledge, there is no labor dispute, strike, controversy, slowdown, work stoppage or lockout pending or threatened against or affecting the Company, nor is there any basis for any of the foregoing.

Patents and Trademarks

In addition to trade secrets, unpatented know-how, and other intellectual property rights, we own approximately 270 active patents and trademarks relating to certain of our products and businesses. We believe that the growth of our business is dependent upon the quality and functional performance of our products and our relationship with the marketplace, rather than on any single patent, trademark, copyright or other item of intellectual property or group of patents, trademarks or copyrights. However, our patents are important in the defense of our intellectual property from competitors who exploit product development that is not otherwise legally protected by its creator.

Governmental Regulations

We are subject to a variety of federal, state, and local laws and regulations, including in foreign jurisdictions, relating to our business practices, labor and employment, construction, land use, and taxation, among others. These laws and regulations are complex, change frequently and have tended to become more stringent over time. Compliance with government regulations, including environmental regulations, has not had, and based on current information and the applicable laws and regulations currently in effect, is not expected to have a material effect on our capital expenditures, earnings or competitive position. However, laws and regulations may be changed, accelerated or adopted that impose significant operational restrictions and compliance requirements upon our company and which could negatively impact our operating results. See Item 1A - Risk Factors.



Anti-Corruption and Anti-Bribery Laws and Regulations

We are subject to the U.S. Foreign Corrupt Practices Act (FCPA) and anti-corruption laws, and similar laws in foreign countries, such as the UK Anti-Bribery Act. Any violation of these laws by us or our agents or distributors could create substantial liability for us, subject our officers and directors to personal liability, and cause a loss of reputation in the market. Increased business in higher risk countries could subject us and our officers and directors to increased scrutiny and increased liability. In addition, becoming familiar with and implementing the infrastructure necessary to comply with laws, rules and regulations applicable to new business activities and mitigating and protecting against corruption risks could be quite costly.

Export Controls and Trade Policies

We are subject to numerous domestic and foreign regulations relating to our operations worldwide. In particular, we are subject to trade and import and export regulations in multiple jurisdictions, including sanctions administered by the Office of Foreign Asset Controls of the U.S. Treasury Department (OFAC). Our businesses may also be impacted by additional domestic or foreign trade regulations ensuring fair trade practices, including trade restrictions, tariffs and sanctions.

Environmental Regulations

Our operations and properties are subject to laws and regulations relating to environmental protection, including those governing air emissions, water discharges, waste management and workplace safety. We use, generate and dispose of hazardous substances and waste in our operations and could be subject to material liabilities relating to the investigation and clean-up of contaminated properties and related claims. We are required to conform our operations and properties to these laws and adapt to regulatory requirements in all countries as these requirements change. In connection with our acquisitions, we may assume significant environmental liabilities, some of which we may not be aware of, or may not be quantifiable, at the time of acquisition. In addition, new laws and regulations, the discovery of previously unknown contamination or the imposition of new requirements could increase our costs or subject us to new or increased liabilities.

Occupational Health and Safety Regulations

The Company's operations are subject to extensive and stringent governmental regulations including regulations related to the Occupational Safety and Health Act (OSHA) and similar safety and health regulations promulgated in other countries. The Company's employees in its manufacturing facilities operate complicated machinery that may cause substantial injury or death upon malfunction or improper operation. The Company's manufacturing locations are subject to the workplace safety rules and regulations of OSHA and local safety and health laws. The Company believes that it is in compliance with the requirements of these laws. However, in the event that the Company is unable to comply with OSHA or other environmental requirements, the Company could be subject to substantial sanctions, including restrictions on its business operations, monetary liability and criminal sanctions, any of which could have a material adverse effect upon the Company's business.

Sustainability

Corporate responsibility and sustainability are reflected in the Company's business strategy. The board of directors recently reviewed the Company's historical commitment to principles of corporate and social responsibility. The Company is committed to reducing emissions, recycling, and minimizing its environmental footprint and has implemented several strategies to achieve these goals. The Company is also fully committed to the safety of its employees and the safety of those who use its products. Additionally, the Company actively seeks to support diversity initiatives in its hiring and employment practices. The Board and its committees will continue to assist the Company in its oversight of corporate social responsibilities, significant public policy issues, health and safety, and climate-change related trends.

Available Information

Our annual report on Form 10-K, quarterly reports on Form 10-Q, current reports on Form 8-K, and amendments to those reports, as well as our proxy statements and other materials which are filed with or furnished to the Securities and Exchange Commission ("SEC") are made available, free of charge, on or through the Helios website under the heading "Investors" and "SEC Filings" as soon as reasonably practicable after they are filed with, or furnished to, the SEC.

The Company's executive offices are located at 1500 West University Parkway, Sarasota, Florida 34243, and our telephone number is (941) 362-1200. Our websites include www.heliostechnologies.com, www.sunhydraulics.com, www.enovationcontrols.com, www.fastercouplings.com, www.custom.com.au and www.balboawatergroup.com.

ITEM 1A. RISK FACTORS

FACTORS INFLUENCING FUTURE RESULTS - FORWARD-LOOKING STATEMENTS This Annual Report contains "forward-looking statements" (within the meaning of the Private Securities Litigation Reform Act of 1995) that are based on current expectations, estimates, forecasts, projections, our beliefs, and assumptions made by us, including (i) our strategies regarding growth, including our intention to develop new products and undertake acquisitions; (ii) our financing plans; (iii) trends affecting our financial condition or results of operations; (iv) our ability to continue to control costs and to meet our liquidity and other financing needs; (v) the declaration and payment of dividends; and (vi) our ability to respond to changes in customer demand domestically and internationally, including as a result of standardization. In addition, we may make other written or oral statements, which constitute forward-looking statements, from time to time. Words such as "may," "expects," "projects," "anticipates," "intends," "plans," "believes," "seeks," "estimates," variations of such words, and similar expressions are intended to identify such forward-looking statements. Similarly, statements that describe our future plans, objectives or goals also are forward-looking statements are not guaranteeing future performance and are subject to a number of risks and uncertainties, including those discussed below and elsewhere in this report. Our actual results may differ materially from what is expressed or forecasted in such forward-looking statements, and undue reliance should not be placed on such statements. All forward-looking statements are made as of the date hereof, and we undertake no obligation to update any forward-looking statements, hutter events or otherwise.

Factors that could cause actual results to differ materially from what is expressed or forecasted in such forward-looking statements include, but are not limited to: (i) conditions in the capital markets, including the interest rate environment and the availability of capital; (ii) changes in the competitive marketplace that could affect our revenue and/or cost bases, such as increased competition, lack of qualified engineering, marketing, management or other personnel, and increased labor and raw materials costs; (iii) risks related to heath epidemics, pandemics and similar outbreaks, including, without limitation, the current COVID-19 pandemic, which may have material adverse effects on our business, financial position, results of operations and cash flows; (iv) new product introductions, product sales mix and the geographic mix of sales nationally and internationally; and (v) the following risk factors:

Risks Relating to Our Business: Global Regulatory and Economic Conditions

General global economic trends and industry trends may affect our sales. The capital goods industry in general, and our businesses, are subject to economic cycles, which directly affect customer orders, lead times and sales volume. Economic downturns generally have a material adverse effect on our business and results of operations, as they did in 2009. Cyclical economic expansions such as those of 2017 and 2018, provide a context where demand for capital goods is stimulated, creating higher incoming order rates for the products we produce. Higher demand can lead to part shortages which drive costs up. If demand gets too strong, lead times can be extended which may cause some customers to cancel orders. In the Electronics segment, our business is dependent on the general economy and widespread adoption of advanced digital control solutions that integrate technologies such as high-resolution displays, configurable software GPS navigation, vehicle management systems, engine safety diagnostics and engine energy efficiency. If one or more of these expected industry trends fails to occur, or occurs at a slower rate than expected, our sales growth will be negatively impacted, and our business will be adversely affected. In the future, continued weakening or improvement in the economy will directly affect orders and influence results of operations.

Our business could be harmed by adverse global and regional economic and political conditions. In June 2016, voters in the UK approved the UK's exit ("Brexit") from the European Union ("EU") and officially exited on January 31, 2020. A transition period ended on December 31, 2020, during which the UK and the EU negotiated the terms of the UK's relationship with the EU going forward. Despite the implementation of the UK Trade and Cooperation Agreement beginning on January 1, 2021, it is still unclear how Brexit will ultimately impact relationships within the UK and between the UK and other countries on many aspects of fiscal policy, cross-border trade and international relations. The effects of and the perceptions as to the impact from the UK's withdrawal from the EU has affected and may continue to adversely affect business activity and economic and market conditions in the UK, EU and globally, and could contribute to instability in global financial and foreign exchange markets, including volatility in the value of the pound sterling and the euro. In addition, Brexit could lead to additional political, legal, and economic instability in the EU. Any of these effects of Brexit, and others we cannot anticipate, could adversely affect our business in the UK, as well as our financial condition, results of operations and cash flows. It is also unclear what long-term economic, financial, trade, and legal implications the withdrawal of the UK from the EU will have and how such withdrawal will affect our customers and our operations in the UK and EU. If the UK were to significantly alter its regulations affecting the manufacturing industry, we could face significant new costs. Any of the effects of Brexit could adversely affect our business, business opportunities, results of operations, financial condition and cash flows. Further, uncertainty still remains regarding the potential for the future imposition of tariffs on imports across EU borders. In addition, Brexit could lead to legal uncertainty and potentially dive

Our operations and transactions also depend upon favorable trade relations between the U.S. and those foreign countries in which our customers and suppliers have operations. A protectionist trade environment in either the U.S. or those foreign countries in which we do business or sell products, such as a change in the current tariff structures, export compliance laws, government subsidies, or other trade policies, may adversely affect our ability to economically source materials, sell our products, or do business in foreign markets. Trade restrictions, including withdrawal from or modification of existing trade agreements, negotiation of new trade agreements, including a possible new trade agreement with the UK, and imposition of new (and retaliatory) tariffs against certain countries or covering certain products, including developments in U.S.-China trade relations, could limit our ability to capitalize on current and future growth opportunities in international markets and impair our ability to expand the business. These trade restrictions, and changes in, or uncertainty surrounding, global trade policies may affect our competitive position. Our overall success as a global business depends, in part, upon our ability to succeed in differing economic, social and political conditions. We may not succeed in developing and implementing policies and strategies to counter the foregoing factors effectively in each location where we do business and the foregoing factors may cause a reduction in our sales, profitability, or cash flows, or cause an increase in our liabilities.

Failure to comply with laws, regulations and policies, including the U.S. Foreign Corrupt Practices Act and UK Bribery Act or other applicable anticorruption legislation, could result in fines, criminal penalties and an adverse effect on our business. We are subject to regulation under a wide variety of U.S. federal and state and non-U.S. laws, regulations and policies, including anti-corruption laws, due to our global operations. In particular, the U.S. Foreign Corrupt Practices Act ("FCPA"), the UK Bribery Act of 2010 and similar anti-bribery laws in other jurisdictions generally prohibit companies, their agents, consultants and other business partners from making improper payments to government officials or other persons (i.e., commercial bribery) for the purpose of obtaining or retaining business or other improper advantage. The laws also impose recordkeeping and internal control provisions on companies such as ours. We operate and/or conduct business, and any acquisition target may operate and/or conduct business, in some parts of the world, such as China, India and Russia, that are recognized as having governmental and commercial corruption and in such countries, strict compliance with anti-bribery laws may conflict with local customs and practices. We cannot provide assurance that our or any acquisition target's internal control policies and procedures have protected us, or will protect us, from unlawful conduct of our employees, agents, consultants and other business partners. In the event that we believe or have reason to believe that violations of anti-corruption laws may have occurred, we may be required to investigate and/or have outside counsel investigate the relevant facts and circumstances, which can be expensive and require significant time and attention from senior management. Violation may result in substantial civil and/or criminal fines, disgorgement of profits, sanctions and penalties, debarment from future work with governments, curtailment of operations in certain jurisdictions and imprisonment of the individuals involved. As a result, any such violations may materially and adversely affect our business, results of operations or financial condition. In addition, actual or alleged violations could damage our reputation and ability to do business. Any of these impacts could have a material, adverse effect on our business, results of operations or financial condition.

Our business is subject to a variety of governmental regulations that may restrict our business and may result in costs and penalties. We are subject to a variety of federal, state, and local laws and regulations relating to foreign business practices, labor and employment, construction, land use, and taxation, among others. These laws and regulations are complex, change frequently and have tended to become more stringent over time. Failure to comply with these laws and regulations may result in a variety of administrative, civil and criminal enforcement measures, including assessment of monetary penalties and the imposition of corrective requirements. From time to time, as part of the regular overall evaluation of our operations, including newly acquired operations, we may be subject to compliance audits by regulatory authorities. In addition, any failure to comply with regulations related to the government procurement process at the federal, state or local level, or restrictions on political activities and lobbying may result in administrative or financial penalties including being barred from providing services to governmental entities, which could have a material adverse effect on our results of operations.

Our operations expose us to risks of non-compliance with numerous countries' import and export laws and regulations. Due to our significant foreign sales, we are subject to trade and import and export regulations in multiple jurisdictions, including the U.S. Treasury Department's Office of Foreign Assets Control's regulations. As a result, compliance with multiple trade sanctions and embargoes and import and export laws and regulations pose a constant challenge and risk to us. Furthermore, the laws and regulations concerning import activity, export recordkeeping and reporting, export control and economic sanctions are complex and constantly changing. Any failure to comply with applicable legal and regulatory trading obligations could result in criminal and civil penalties and sanctions, such as fines, imprisonment, debarment from governmental contracts, seizure of shipments, loss of import and export privileges, reputational damage and a reduction in the value of our common stock.

Risks Relating to Our Business: Environmental, Health & Safety

We face various risks related to health epidemics, pandemics and similar outbreaks, which may have material adverse effects on our business, financial position, results of operations and/or cash flows. We face various risks related to health epidemics, pandemics and similar outbreaks, including the global outbreak of COVID-19. The continued spread of COVID-19 has led to disruption and volatility in the global capital markets, which increases the cost of capital and adversely impacts access to capital. If significant portions of our workforce are unable to work effectively, including because of illness, quarantines, government actions, facility closures or other restrictions in connection with the COVID-19 pandemic, our operations will likely be impacted. We may be unable to perform fully on our contracts and our costs may increase as a result of the COVID-19 outbreak. These cost increases may not be fully recoverable or adequately covered by insurance.

It is possible that the continued spread of COVID-19 could also cause further disruption in our supply chain; cause delay, or limit the ability of customers to perform, including in making timely payments to us; impact investment performance; and cause other unpredictable events.

We continue to work with our stakeholders (including customers, employees, suppliers and local communities) to responsibly address this global pandemic. We continue to monitor the situation to assess further possible implications to our business, supply chain and customers, and to take actions in an effort to mitigate adverse consequences.

As a result of current economic conditions and expected future impacts from the COVID-19 pandemic, the carrying value of goodwill with respect to certain of our assets was impaired, resulting in impairment charges that negatively impacted our results of operations. We may be required to record additional impairment charges in the future if the COVID-19 pandemic continues. We cannot predict the amount and timing of any such additional charges, which could adversely impact our results of operations.

We cannot at this time predict the impact of the COVID-19 pandemic, but it could have a material adverse effect on our business, financial position, results of operations and/or cash flows.

Our operations are subject to environmental, health and safety laws and regulations, and we may face significant costs or liabilities associated with environmental, health and safety matters. We are subject to a variety of federal, state, local and foreign environmental, health, and safety laws and regulations

concerning, among other things: the discharge of pollutants into the soil, air and water; the generation, storage, handling, use, release, disposal and transportation of hazardous materials and wastes; environmental cleanup; and the health and safety of our employees. Environmental, health, and safety laws and regulations continue to evolve, and we may become subject to increasingly stringent environmental standards in the future, particularly related to air quality and water quality, which could require us to make changes to our operations or incur significant costs relating to compliance. We are also required to obtain and maintain environmental, health and safety permits and approvals for our facilities and operations. In addition, the potential impacts of climate change on our operations are highly uncertain. Although the financial impact of these potential changes is not reasonably estimable at this time, our operations in certain locations and those of our customers and suppliers could potentially be adversely affected, which could adversely affect our sales, profitability and cash flows. Our failure to comply with such laws, regulations, permits and approvals could subject us to increased employee healthcare and workers' compensation costs, liabilities, fines and other penalties or compliance costs, and could have a material adverse effect on our business, financial condition and results of operations.

Risks Relating to Our Business: Growth Strategy

We are subject to various risks relating to our growth strategy. In pursuing our growth strategy, we intend to expand our presence in existing markets, enter new markets and pursue acquisitions and joint ventures to complement our business. Many of the expenses arising from expansion efforts may have a negative effect on operating results until such time, if at all, that these expenses are offset by increased revenues. We cannot assure that we will be able to improve our market share or profitability, recover our expenditures or successfully implement our growth strategy.

The expansion strategy also may require substantial capital investment for the construction of new facilities and their effective operation. We can give no assurance that additional financing will be available on terms favorable to us, or at all.

We may fail to successfully acquire or integrate companies that provide complementary products or technologies. A key component of our growth strategy and financial goals depends upon our ability to successfully identify and integrate acquisition targets that complement our existing products and services. Such a strategy involves the potential risks inherent in assessing the value, strengths, weaknesses, contingent or other liabilities, and potential profitability of acquisition candidates, as well as integrating the operations of acquired companies. In addition, any acquisitions of businesses with foreign operations or sales may increase our exposure to risks inherent in doing business outside the U.S. From time to time, we may have acquisition discussions with potential target companies both domestically and internationally. Any acquisition may or may not occur and, if an acquisition does occur, it may not be successful in enhancing our business for one or more of the following reasons:

- Any business acquired may not be integrated successfully and may not prove profitable;
- The price we pay for any business acquired may overstate the value of that business or otherwise be too high;
- Liabilities we take on through the acquisition may prove to be higher than we expected;
- Impairment of relationships with employees and customers of the business acquired, as a result of the change in ownership;
- We may fail to achieve acquisition synergies; or
- The focus on the integration of operations of acquired entities may divert management's attention from the day-to-day operation of our businesses.

Inherent in any future acquisition is the risk of transitioning company cultures and facilities. The failure to efficiently and effectively achieve such transitions could increase our costs and decrease our profitability.

We also may incur significant costs such as transaction fees, professional service fees and other costs related to future acquisitions, as well as integration costs following the completion of any such acquisitions. Although we expect that the realization of efficiencies related to the integration of any acquired businesses will offset the incremental transaction and acquisition-related costs over time, this net financial benefit may not be achieved in the near term, or at all.

We are subject to intense competition. Our products in both the Hydraulics and Electronics segments currently, and will continue to, face significant competition, both from other companies and from incumbent technologies. In the case of our Hydraulics segment, some of our competitors are full-line hydraulic system producers and others are niche suppliers like us. In the case of our Electronics segment, our competitors include companies that have substantially longer operating histories, larger customer bases, name recognition, and financial and marketing resources than we do. Our competitors also include companies that have emerged in low cost production areas such as Asia and Eastern Europe with look-alike products. We believe that we compete with our competitors based upon quality, reliability, price, value, speed of delivery and technological characteristics. However, we cannot provide assurance that we will continue to be able to compete effectively with these companies.

Currently, certain of our customers purchase parts or products from us to meet a specific need in a system that cannot be filled by a component that they make themselves. However, given their superior technological capabilities and financial resources, our competitors could be engaged in the internal development of products and technologies that are similar to, or may compete with, certain of our products and technologies.

The future prospects for our products are dependent upon our customers' acceptance of our products as an alternative to their internally developed products. Future sales prospects also are dependent upon acceptance of third-party sourcing for products as an alternative to in-house development. In the future, customers may continue to use internally developed components. They also may decide to develop or acquire products that are similar to, or that may be substituted for, our products.

We also sell products into competitive markets. Within our primary markets, we compete with a range of companies that offer certain individual components of our full system solutions. Particularly within our Electronics segment, the components of our overall systems most commonly include displays, panels, sensors, valves, and other end-devices. If our customers fail to accept our full system products or seek to internally develop alternatives to our full system products using component parts sourced from our competitors, or if we are otherwise unable to develop or maintain strong relationships with our customers, our business, financial condition and results of operations would be materially and adversely affected.

Competitive actions, such as price reductions, consolidation in the industry, improved delivery and other actions, could adversely affect our revenue and earnings. We could experience a material adverse effect to the extent that our competitors are successful in reducing our customers' purchases of products and services from us. Competition could also cause us to lower our prices, which could reduce our margins and profitability.

Risks Relating to Our Business: Operations

If we are unable to continue our technological innovation and successful introduction of new commercial products in an efficient, cost-effective manner, our business will be adversely affected. Our business involves a significant level of product development activities, generally in connection with our customers' development activities. Industry standards, customer expectations or other products may emerge that could render one or more of our products or services less desirable or obsolete. Maintaining our market position requires continued investment in research and development, particularly in the Electronics segment, which experiences ongoing technological change and product improvement. Our future growth will depend on our ability to gauge the direction of the commercial and technological progress in our markets, as well as our ability to acquire new product technologies or to fund and successfully develop, manufacture and market products in this constantly changing environment. During an economic downturn or a subsequent recovery, we may need to maintain our investment in research and development may divert resources from other potential investments in our business, such as acquisitions or investments in our facilities, processes and operations. If these activities are not as successful as currently anticipated, are not completed on a timely basis, or are more costly than currently anticipated, or if we are not able to produce newly developed products at a cost that meets the anticipated product cost structure, then our future sales, margins and/or earnings could be lower than expected, which could have a material adverse effect on our business, financial condition, results of operations and cash flows. Further, if we fail to keep pace with evolving technological innovations in the markets we serve, our business will be adversely affected.

We are subject to fluctuations in the prices of parts and raw materials, and dependent on our suppliers of these parts. We are dependent upon suppliers for parts and raw materials used in the manufacture of components that we sell to our customers, and some of our raw material costs are subject to commodity market price fluctuations. We may experience an increase in costs for parts or raw materials that we source from our suppliers, or we may experience a shortage of parts or raw materials for various reasons, such as the loss of a significant supplier, high overall demand creating shortages in parts and supplies we use, financial distress, work stoppages, natural disasters, fluctuations in commodity prices or production difficulties that may affect one or more of our suppliers. In particular, current or future global economic uncertainty may affect our key suppliers in terms of their operating cash flow and access to financing. This may, in turn, affect their ability to perform their obligations to us. In addition, quality and sourcing issues that our suppliers may experience can also adversely affect the quality and effectiveness of our products and services and may result in liability or reputational harm to us. Our customers rely on us to provide on-time delivery and have certain rights if our delivery standards are not maintained. A significant increase in our supply costs, including for raw materials that are subject to commodity price fluctuations, or a protracted interruption of supplies for any reason, could result in the delay of one or more of our customer contracts, or could damage our reputation and relationships with our customers. Any of these events could have a material adverse effect on our business, financial condition, results of operations and cash flows.

Unforeseen or recurring operational problems at any of our facilities, or other catastrophic loss of one of our key manufacturing facilities, may cause significant lost production and adversely affect our results of operations. Our manufacturing process could be affected by operational problems that could impair our production capability. Many of our manufacturing facilities contain high cost and sophisticated machines that are used in our manufacturing processes. Disruptions or shutdowns at any of our facilities could be caused by:

- maintenance outages to conduct maintenance activities that cannot be performed safely during operations;
- prolonged power failures or reductions;
- breakdown, failure or substandard performance of any of our machines or other equipment;

- · noncompliance with, and liabilities related to, environmental requirements or permits;
- disruptions in the transportation infrastructure, including railroad tracks, bridges, tunnels or roads;
- fires, floods, earthquakes, tornadoes, hurricanes, microbursts or other catastrophic disasters, national emergencies, political unrest, war or terrorist activities; or
- other operational problems.

If some of our facilities are shut down, they may experience prolonged startup periods, regardless of the reason for the shutdown. Those startup periods could range from several days to several weeks or longer, depending on the reason for the shutdown and other factors. Any prolonged disruption in operations at any of our facilities could cause a significant loss of production and adversely affect our results of operations and negatively impact our customers and dealers.

We currently have operations located in geographies susceptible to severe weather events, such as hurricanes, floods, earthquakes and tornadoes. A catastrophic event, whether resulting from severe weather or otherwise, could result in the loss of the use of all or a portion of one of our manufacturing facilities. Although we carry property and business interruption insurance, our coverage may not be adequate to compensate us for all losses that may occur. Any of these events individually or in the aggregate could have a material adverse effect on our business, financial condition and operating results.

A disruption in our supply chain or other factors impacting the distribution of our products could adversely affect our business. A disruption within our logistics or supply chain network at any of the freight companies that deliver components for our manufacturing operations or ship our fully-assembled products to our customers could adversely affect our business and result in lost sales or harm to our reputation. Our supply chain is dependent on third-party ocean-going container ships, rail, barge and trucking systems and, therefore, disruption in these logistics services because of weather-related problems, strikes, bankruptcies or other events could adversely affect our financial performance and financial condition, negatively impacting sales, profitability and cash flows. Additionally, we rely on supplied labor through a third-party provider to support key operations in Mexico. A disruption in the ability of this provider to deliver qualified personnel and to operate our facility in Mexico could have a material adverse effect on our business, financial condition and operating results.

Risks Relating to Our Business: Financial

We may need additional capital in the future, and it may not be available on acceptable terms, or at all. We may require additional capital in the future to:

- fund our operations;
- finance investments in equipment and infrastructure needed to maintain and expand our manufacturing and distribution capabilities;
- enhance and expand the range of products we offer; and
- respond to potential strategic opportunities, such as investments, acquisitions, and international expansion.

We can give no assurance that additional financing will be available on terms favorable to us, or at all. The terms of available financing may place limits on our financial and operating flexibility. If adequate funds are not available on acceptable terms, we may be forced to reduce our operations or to delay, limit or abandon expansion opportunities. Moreover, even if we are able to continue our operations, the failure to obtain additional financing could reduce our competitiveness. Our senior credit facility limits our ability to incur additional debt and therefore we likely would have to issue additional equity to raise additional capital. If we issue additional equity, a shareholder's interest in us will be diluted.



Our existing indebtedness could adversely affect our business and growth prospects. As of January 2, 2021, we had total indebtedness of approximately \$462 million. Our indebtedness, or any additional indebtedness we may incur, could require us to divert funds identified for other purposes for debt service and impair our liquidity position. If we cannot generate sufficient cash flow from operations to service our debt, we may need to refinance our debt, dispose of assets or issue equity to obtain necessary funds. We do not know whether we would be able to take any of these actions on a timely basis, on terms satisfactory to us or at all.

Our indebtedness, the cash flow needed to satisfy our debt and the covenants contained in our senior credit facility have important consequences, including:

- limiting funds otherwise available for financing our capital expenditures by requiring us to dedicate a portion of our cash flows from operations to the repayment of debt and the interest on this debt;
- limiting our ability to incur additional indebtedness;
- limiting our ability to capitalize on significant business opportunities;
- placing us at a competitive disadvantage to those of our competitors that are less indebted than we are;
- making us more vulnerable to rising interest rates; and
- making us more vulnerable in the event of a downturn in our business.

More specifically, under the terms of our senior credit facility, we have agreed to certain financial covenants. In addition, our senior credit facility places limitations on our ability to acquire other companies. Any failure by us to comply with the financial or other covenants set forth in our senior credit facility in the future, if not cured or waived, could result in our senior lender accelerating the maturity of our indebtedness or preventing us from accessing availability under our senior credit facility. If the maturity of our indebtedness is accelerated, we may not have sufficient cash resources to satisfy our debt obligations and we may not be able to continue our operations as planned.

If our long-lived assets, goodwill or other intangible assets become impaired, we may be required to record significant non-cash charges to our earnings. We recognize impairments of goodwill when the fair value of any of our reporting units becomes less than its carrying value. Our estimates of fair value are based on assumptions about future cash flows of each reporting unit, discount rates applied to these cash flows and current market estimates of value. Based on the uncertainty of future revenue growth rates and other assumptions used to estimate our reporting units' fair value, future reductions in our expected cash flows could cause material non-cash impairment charges, which could have a material adverse effect on our results of operations and financial condition. We also have certain long-lived assets and other intangible assets which could be at risk of impairment or may require reserves based upon anticipated future benefits to be derived from such assets. Any change in the valuation of such assets could have a material effect on our profitability.

Fluctuations in exchange rates may affect our operating results and impact our financial condition. Fluctuations in the value of the U.S. dollar may increase or decrease our sales or earnings. Because our consolidated financial results are reported in U.S. dollars, when we generate sales or earnings in other currencies, or we pay expenses in other currencies, the translation of those results into U.S. dollars can result in a significant increase or decrease in the reported amount of those sales or earnings. If the U.S. dollar strengthens relative to the value of the local currency, we may be less competitive. In addition, our debt service requirements are predominantly in U.S. dollars and a portion of our cash flow is generated in British pounds, euros and other foreign currencies. Significant changes in the value of the foreign currencies relative to the U.S. dollar could impair our cash flow, results of operations and financial condition.

In addition, fluctuations in currencies relative to the U.S. dollar may make it more difficult to perform period-to-period comparisons of our reported results of operations. For purposes of accounting, the assets and liabilities of our foreign operations, where the local currency is the functional currency, are translated using period-end exchange rates, and the revenues and expenses of our foreign operations are translated using average exchange rates during each period.

In addition to currency translation risks, we incur currency transaction risk whenever we enter into either a purchase or a sales transaction using a currency other than U.S. dollars. Given the volatility of exchange rates, we may not be able to effectively manage our currency or translation risks. Volatility in currency exchange rates may decrease our sales and profitability and impair our financial condition. We periodically evaluate our need to hedge our exposures to foreign currencies and enter into forward foreign exchange contracts as we deem necessary.

Changes in tax rates, laws or regulations and the resolution of tax disputes could adversely impact our financial results. As a global company, we are subject to taxation in the U.S. and numerous non-U.S. jurisdictions. Significant judgment is required to determine our consolidated income tax provision and related liabilities. The Company's effective tax rate, cash flows and operating results could be affected by changes in the mix of earnings in countries with different statutory tax rates, as well as by changes in the local tax laws and regulations, or the interpretations thereof. On December 22, 2017, the Tax Cuts and Jobs Act ("TCJA") was signed into law. The TCJA made comprehensive changes to U.S. federal income tax laws, including lowering the statutory rate and moving from a global to a modified territorial tax regime. As the U.S. Department of Treasury and the IRS continue to issue regulations interpreting the implications of the TCJA, we continue to examine the impact that this tax reform legislation may have on our business. In addition, the Company's tax returns are subject to regular review and audit by U.S. and non-U.S. tax authorities. While we believe our tax provisions are appropriate, the final outcome of tax audits or disputes could result in adjustments to the Company's tax liabilities, which could adversely affect our financial results.

Risks Relating to Our Business: Intellectual Property

The inability to protect our intellectual property could reduce or eliminate any competitive advantage and reduce our sales and profitability, and the cost of protecting our intellectual property may be significant. We have obtained and applied for some U.S. and foreign trademark and patent registrations and will continue to evaluate the registration of additional trademarks and patents, as appropriate. We cannot guarantee that any of our pending patent and trademark applications will be approved. Moreover, even if the applications are approved, third parties may seek to oppose or otherwise challenge them. An inability to obtain registrations in the U.S. or elsewhere could limit our ability to protect our trademarks and technologies and could impede our business. Further, the protection of our intellectual property rights may require expensive investment in protracted litigation and substantial management time, and there is no assurance we ultimately would prevail or that a successful outcome would lead to an economic benefit that is greater than the investment in the litigation. In the Electronics segment, the patents in our portfolio are scheduled to expire at various dates through 2038. In the Hydraulics segment, the patents in our portfolio are schedule to expire at various dates through 2040.

We may also face difficulties protecting our intellectual property rights in foreign countries. The laws of foreign countries in which our products are sold or manufactured may not protect our intellectual property rights to the same extent as the laws of the U.S. For example, we are increasing our technical capabilities and sales in China, where laws may not afford the same intellectual property protections.

If we are alleged to have infringed upon the intellectual property rights owned by others, our business and results of operations could be materially adversely affected. Competitors or other third parties may allege that we, or consultants or other third parties retained or indemnified by us, infringe on their intellectual property rights. We also may face allegations that our employees have misappropriated intellectual property rights of their former employers or other third parties. From time to time, we receive notices from other companies that allege we may be infringing certain of their patents or other rights. If we are unable to resolve these matters satisfactorily, or to obtain licenses on acceptable terms, we may face litigation. Given the potential risks and uncertainties of intellectual property-related litigation, the assertion of an infringement claim against us may cause us to spend significant amounts to defend the claim (even if we ultimately prevail), pay significant money damages, lose significant revenues, be prohibited from using the relevant technologies or other intellectual property rights, cease offering certain products or services, or incur significant license royalty, or technology development expenses. Even in instances where we believe that claims and allegations of intellectual property infringement against us are without merit, defending against such claims is time consuming and expensive and could result in the diversion of time and attention of our management and employees. In addition, although in some cases a third party may have agreed to indemnify us for such costs, such indemnifying party may refuse or be unable to uphold its contractual obligations.

If we are unable to protect the confidentiality of our trade secrets, our business and competitive position would be harmed. We maintain trade secrets, confidential, and proprietary information in the course and scope of our business. In the Electronics segment particularly, we rely significantly on trade secrets such as unpatented software algorithms, know-how, technology and other proprietary information to maintain our competitive position. We seek to protect software algorithms through encryption mechanisms in the distribution of our binary files used in programming our engine control products. However, we cannot guarantee that these encryption techniques can protect all or any portion of these binary files. In practice, we seek to protect our trade secrets by entering into non-disclosure and confidentiality agreements with parties who have access to them, such as our employees, corporate collaborators, outside scientific collaborators, contract manufacturers, consultants, advisors and other third parties. The agreements obligate them to assign to us any inventions developed in the course of their work for us. However, we cannot guarantee that we have executed these agreements with each party that may have or has had access to our trade secrets or that the agreements we have executed will provide adequate protection. Despite these efforts, any of these parties may breach the agreements and disclose our proprietary information, including our trade secrets, and we may not be able to obtain adequate remedies for such breaches. As a result, we may be forced to bring claims against third parties, or defend claims that they bring against us, to determine ownership of what we regard as our intellectual property. Monitoring unauthorized disclosure is difficult and we do not know whether the procedures we have followed to prevent such disclosure are, or will be, adequate. Enforcing a claim that a party illegally disclosed or misappropriated a trade secret is difficult, expensive and time-consuming, and the outcome is unpredictable. In addition, some courts inside and outside the U.S. may be less willing or unwilling to protect trade secrets. If any of our trade secrets were to be disclosed to, or independently developed by, a competitor, our competitive position would be harmed, which could have an adverse effect on our business and financial condition.

Our use of open source software may expose us to additional risks. We use open source software in our business, including in some of our products. While we try to monitor all use of open source software in our business to ensure that no open source software is used in such a way as to require us to disclose the source code to critical or fundamental elements of our software or technology, we cannot be certain that such use may not have inadvertently occurred in deploying our solutions. Furthermore, the terms of many open source licenses have not been interpreted by U.S. courts. As a result, there is a risk that these licenses could be construed in a way that could impose unanticipated conditions or restrictions on our ability to commercialize our products. The risks associated with usage of open source software cannot be eliminated and could potentially have a material adverse effect on our business, financial condition, and results of operations.

Risks Relating to Our Business: Other

We are subject to risks relating to international sales. International sales represent a significant proportion of our consolidated sales. Approximately 62% and 59% of our net sales were outside of the U.S. during 2020 and 2019, respectively. We will continue to expand the scope of operations outside the U.S., both through direct investment and distribution, and expect that international sales will continue to account for a substantial portion of net sales in future periods.

Our future results could be harmed by a variety of factors, including:

- · changes in the political and economic conditions in the countries in which we operate, including civil uprisings and terrorist acts;
- unexpected changes in regulatory requirements;
- the imposition of duties and tariffs and other trade barriers;
- import and export controls;
- potentially negative consequences from changes in U.S. and international tax laws;
- fluctuations in currency exchange rates and the value of the U.S. dollar;
- exchange controls and currency restrictions;
- expropriation of property without fair compensation;
- governmental actions that result in the deprivation of contract or proprietary rights;
- the acceptance of business practices that are not consistent with or are antithetical to prevailing business practices we are accustomed to in the U.S., including bribery and corruption;
- difficulty in staffing and managing geographically widespread operations;
- the unionization of, or increased union activity, such as strikes or work stoppages, with respect to, our workforce outside the U.S.;
- differing labor regulations;
- global and/or regional pandemics;
- · requirements relating to withholding taxes on remittances and other payments by subsidiaries;
- · different regulatory regimes controlling the protection of our intellectual property;
- difficulty in enforcement of contractual obligations under non-U.S. law;
- refusal or inability of foreign banks to make payment on letters of credit in connection with foreign sales, and our inability to collect from our foreign customers in such circumstances;
- restrictions on our ability to own or operate subsidiaries, repatriate dividends or earnings from our foreign subsidiaries, or to make investments or acquire new businesses in these jurisdictions; and
- the burden of complying with multiple and potentially conflicting laws.



Our international operations and sales also expose us to different local political, regulatory and business risks and challenges. For example, we are faced with potential difficulties in staffing and managing local operations and we have to design local solutions to manage credit and legal risks of local customers and channel partners, which may not be effective. In addition, because some of our international sales are to suppliers that perform work for foreign governments, we are subject to the political and legal risks associated with foreign government projects. For example, certain foreign governments may require suppliers for a project to obtain products solely from local manufacturers or may prohibit the use of products manufactured in certain countries.

International growth and expansion into markets such as Europe, Asia and Latin America may cause us difficulty due to greater regulatory barriers than in the U.S., the necessity of adapting to new regulatory systems, problems related to entering new markets with different economic, social and political systems and conditions, and significant competition from the primary participants in these markets, some of which may have substantially greater resources and political influence than we do. For example, unstable political conditions or civil unrest could negatively impact our order levels and sales in a region or our ability to collect receivables from customers or operate or execute projects in a region.

We are dependent upon key individuals and skilled personnel. Our success depends, to some extent, upon a number of key individuals. The loss of the services of one or more of these individuals could have a material adverse effect on our business. Future operating results depend to a significant degree upon the continued contribution of key management, technical personnel and the skilled labor force. As the Company continues to expand internationally, additional management and other key personnel will be needed. Competition for management and engineering personnel is intense, and other employers may have greater financial and other resources to attract and retain these employees. We conduct a substantial part of our operations in Sarasota, Florida; Tulsa, Oklahoma; Rivolta D'adda, Italy; various locations across Australia; Costa Mesa, California and Baja, Mexico. Our continued success is dependent on our ability to attract and retain a skilled labor force at these locations. There are no assurances that we will continue to be successful in attracting and retaining the personnel required to develop, manufacture and market our products and expand our operations.

Increased IT security threats and more sophisticated and targeted computer crime could pose a risk to our systems, networks, products, solutions and services. We are dependent on various information technologies throughout our Company to administer, store and support multiple business activities. Increased global IT security threats and more sophisticated and targeted computer crime pose a risk to the security of our systems and networks and the confidentiality, availability and integrity of our data. While we attempt to mitigate these risks by employing a number of measures, including employee training, comprehensive monitoring of our networks and systems, and maintenance of backup and protective systems, our systems, networks, products, solutions and services remain potentially vulnerable to advanced persistent threats. Depending on their nature and scope, such threats could potentially lead to the compromising of confidential information, improper use of our systems and networks, manipulation and destruction of data, defective products, products, and operational disruptions, which in turn could adversely affect our reputation, competitiveness, and results of operations.

Due to the nature of our business and products, we may be liable for damages based on product liability and other tort and warranty claims. We face an inherent risk of exposure to claims in the event that the failure, use or misuse of our products results, or is alleged to result, in death, bodily injury, property damage, or economic loss. In the past, we have been subject to product liability claims relating to our products, and we may be subject to additional product liability claims in the future for both past and current products.

Although we currently maintain product liability coverage, which we believe to be adequate for the continued operation of our business, such insurance may become difficult or impossible to obtain in the future on terms acceptable to us. Moreover, our insurance coverage includes customary exclusions and conditions, may not cover certain specialized applications and generally does not cover warranty or recall claims. A successful product liability claim or series of claims against us, including one or more consumer claims purporting to constitute class actions or claims resulting from extraordinary loss events, in excess of or outside our insurance coverage, or a significant warranty claim or series of claims against us, could materially decrease our liquidity, impair our financial condition and adversely affect our results of operations. Furthermore, regardless of the outcome, product liability claims can be expensive to defend, divert the attention of management and other personnel for significant periods of time and cause reputational damage.

We are subject to a variety of claims, investigations and litigation that could adversely affect our results of operations and harm our reputation. In the normal course of our business, we are subject to claims and lawsuits, including from time to time claims for damages related to product liability and warranties, investigations by governmental agencies, litigation alleging the infringement of intellectual property rights and litigation related to employee matters and commercial disputes. Defending these lawsuits and becoming involved in these investigations may divert our management's attention, and may cause us to incur significant expenses, even if there is no evidence that our systems or components were the cause of the claim. In addition, we may be required to pay damage awards, penalties or settlements, or become subject to injunctions or other equitable remedies, that could have a material adverse effect on our business, financial condition, results of operations and cash flows. Moreover, any insurance or indemnification rights that we have may be insufficient or unavailable to protect us against potential loss exposures.

We are subject to risks related to sustainability, corporate social responsibility and reputation. Many factors influence our reputation and the value of our brands including the perception held by our customers, business partners, investors, other key stakeholders and the communities in which we do business. Our business faces increasing scrutiny related to environmental, social and governance activities and disclosures and risk of damage to our reputation and the value of our brands if we fail to act responsibly in a number of areas, such as environmental stewardship, supply chain management, climate change, diversity and inclusion, workplace conduct, human rights, philanthropy and support for local communities. Any harm to our reputation could impact employee engagement and retention and the willingness of customers and our partners to do business with us, which could have a material adverse effect on our business, results of operations and cash flows. In addition, how governments act to mitigate climate and related environmental risks, as well as associated changes in the behavior and preferences of businesses and consumers, could have an adverse effect on our business and financial results. Changes in climate and related environmental risks, perceptions of them, and governmental responses to them, may also occur more rapidly than we are able to adapt without disrupting our business and impairing our financial results.

Risks Relating to Our Common Stock

Future sales of our common stock in the public market or the issuance of securities senior to our common stock could adversely affect the trading price of our common stock and our ability to raise funds in new stock offerings. Sales by us or our shareholders of a substantial number of shares of our common stock in the public markets, or the perception that these sales might occur, could cause the market price of our common stock to decline or could impair our ability to raise capital through a future sale of, or pay for acquisitions using, our equity securities.

We may issue common stock or equity securities senior to our common stock in the future for a number of reasons, including to finance our operations and business strategy, as consideration in acquisitions or for other reasons. We cannot predict the effect, if any, that future sales or issuances of shares of our common stock or other equity securities, or the availability of shares of our common stock or any other equity securities for future sale or issuance, will have on the trading price of our common stock.

Additional issuances of equity securities would dilute the ownership of existing shareholders and could reduce our earnings per share. We may issue equity securities in the future in connection with capital raising activities, acquisitions, strategic transactions or for other purposes. To the extent we issue additional equity securities, the ownership of our existing shareholders would be diluted and our earnings per share could be reduced.

We may not pay dividends on our common stock. Holders of our common stock are only entitled to receive such dividends as our board of directors may declare out of funds legally available for such payments and as permitted by our debt agreements. Although historically we have paid a continuous quarterly dividend and a periodic special dividend, we are not required to declare cash dividends on our common stock, and the payment of future quarterly and special dividends is subject to the discretion of our board of directors. In determining the amount of any future quarterly or special dividends, our board of directors will consider economic and market conditions, our financial condition and operating results. Any change in our historical dividend practice could adversely affect the market price of our common stock. If our board of directors decides not to pay dividends in the future, then a return on investment in our common stock will only occur if our stock price appreciates.

ITEM 1B. UNRESOLVED STAFF COMMENTS

None.

ITEM 2. PROPERTIES

Corporate Office

We lease office space in Sarasota, FL that is used as our corporate headquarters.

Segments

The table below presents information on the primary operating facilities in our Hydraulics and Electronics segments. These locations are generally used for manufacturing and distribution activities as well as sales, engineering and administrative functions. Hydraulics Segment

		ing an autres segment							
		Squ	Square Footage (in thousands)						
Region		Owned	Leased	Total					
U.S.		1,083	62	1,145					
Europe		91	763	854					
Asia/Pacific		59	184	243					
Total		1,233	1,009	2,242					
		Electronics Segment							
		Squ							
Region		Owned	Leased	Total					
U.S.		179	310	489					
Europe		18	7	25					
Asia/Pacific			7	7					
Total		197	324	521					

In addition to our primary operating facilities, we also lease office space that is used for sales, engineering and administrative activities in Argentina, Australia, Brazil, China, Germany, India and Vietnam.

We believe that our properties have been adequately maintained, are generally in good condition, and are suitable and adequate for our business as presently conducted. The extent of utilization of our properties varies from time to time and among our facilities.

ITEM 3. LEGAL PROCEEDINGS

From time to time we are involved in routine litigation incidental to the conduct of our business. We do not believe that any pending litigation will have a material adverse effect on our consolidated financial position or results of operations.

ITEM 4. MINE SAFETY DISCLOSURE

Not applicable.

PART II

ITEM 5. MARKET FOR REGISTRANT'S COMMON EQUITY, RELATED STOCKHOLDER MATTERS AND ISSUER PURCHASES OF EQUITY SECURITIES

Market Information

Our Common Stock has been trading publicly under the symbol HLIO on the Nasdaq Global Select Market since June 17, 2019 and previously under the symbol SNHY since our initial public offering on January 9, 1997.

Holders

There were 185 shareholders of record of Common Stock on February 19, 2021. The number of record holders was determined from the records of our transfer agent and does not include beneficial owners of Common Stock whose shares are held in the names of securities brokers, dealers, and registered clearing agencies.

Dividends

We have historically paid regular quarterly dividends of \$0.09 per share. Our board of directors currently intends to continue to pay a quarterly dividend of \$0.09 per share during 2021. However, the declaration and payment of future dividends is subject to the sole discretion of the board of directors, and any determination as to the payment of future dividends will depend upon our profitability, financial condition, capital needs, acquisition opportunities, future prospects and other factors deemed pertinent by the board of directors.

Equity Compensation Plans

Information called for by Item 5 is provided in Note 13 of the Notes to the Consolidated Financial Statements included in this Annual Report (Item 8 of this report).

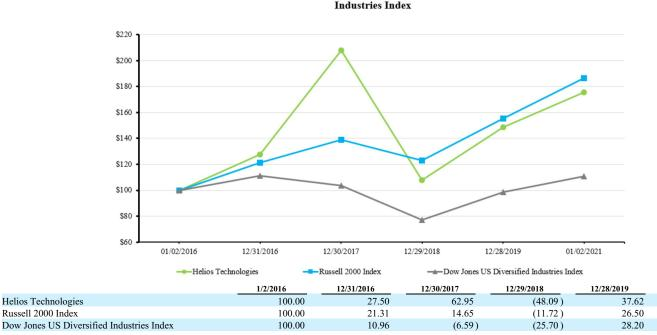
Issuer Purchases of Equity Securities


We did not repurchase any of our stock during the years ended January 2, 2021 and December 28, 2019.

Five-Year Stock Performance Graph

Russell 2000 Index

The following graph compares cumulative total return among Helios, the Russell 2000 Index and the Dow Jones US Diversified Industries Index, from January 2, 2016, to January 2, 2021, assuming \$100 invested in each on January 2, 2016. Total return assumes reinvestment of any dividends for all companies considered within the comparison. The stock price performance shown in the graph is not necessarily indicative of future price performance.





30

1/2/2021

18.24

12.22

19.99

ITEM 6. SELECTED FINANCIAL DATA

The following summary should be read in conjunction with the Consolidated Financial Statements and related notes contained herein. See "Item 7. Management's Discussion and Analysis of Financial Condition and Results of Operations" and "Item 1. Business."

We report on a fiscal year that ends on the Saturday closest to December 31st. Each quarter generally consists of thirteen weeks, with a fourteen-week quarter occurring periodically. The 2020 fiscal year contained 53 weeks, with a fourteen-week fourth quarter, and ended January 2, 2021. Fiscal years 2016 through 2019 contained 52 weeks.

	 Year ended								
	 Jan 2, 2021	E	Dec 28, 2019	I	Dec 29, 2018	D	Dec 30, 2017	D	ec 31, 2016
	(in thousands except per share data)								
Statement of Operations:									
Net sales	\$ 523,040	\$	554,665	\$	508,045	\$	342,839	\$	196,934
Gross profit	196,228		212,282		192,683		136,525		71,349
Operating income	35,412		90,115		75,554		61,491		34,459
Income before income taxes	24,047		75,307		56,395		47,544		34,901
Net income	14,218		60,268		46,730		31,558		23,304
Basic and diluted net income per common share	0.44		1.88		1.49		1.17		0.87
Dividends declared per share	0.36		0.36		0.36		0.38		0.40
Other Financial Data:									
Depreciation and amortization	\$ 39,695	\$	35,215	\$	39,714	\$	19,190	\$	11,318
Capital expenditures	14,580		25,025		28,380		22,205		6,187
Balance Sheet Data:									
Cash and cash equivalents	\$ 25,216	\$	22,123	\$	23,477	\$	63,882	\$	74,221
Working capital	126,007		116,136		103,866		100,913		110,192
Total assets	1,296,979		1,021,751		1,042,165		459,766		444,777
Total debt	462,385		300,393		352,685		116,000		140,000
Shareholders' equity	607,790		577,636		530,768		272,673		236,397

Our acquisition activity impacts the comparability of the selected financial information presented above. We completed the following acquisitions during the periods presented above: Enovation Controls, LLC acquired on December 5, 2016, Faster S.r.l. acquired on April 5, 2018, Custom Fluidpower Pty Ltd acquired on August 1, 2018 and Balboa Water Group acquired on November 6, 2020. The results of operations and estimated fair value of assets acquired and liabilities assumed are included in our financial statements for all periods subsequent to the acquisition dates. Additional details of our acquisitions are provided in Note 3 of the Notes to the Consolidated Financial Statements included in this Annual Report (Item 8 of this report).

Comparability of the selected financial data is further impacted by a goodwill impairment charge totaling \$31.9 million, recognized in the 2020 fiscal year as a result of the impact of COVID-19 pandemic on the global economy. Additional details are provided in Note 8 of the Notes to the Consolidated Financial Statements included in this Annual Report (Item 8 of this report).

ITEM 7. MANAGEMENT'S DISCUSSION AND ANALYSIS OF FINANCIAL CONDITION AND RESULTS OF OPERATIONS

The operating results of the Hydraulics and Electronics segments included in Management's Discussion and Analysis of Financial Condition and Results of Operations are presented on a basis consistent with our internal management reporting. Segment information included in Note 16 of the Notes to the Consolidated Financial Statements included in this Annual Report is also presented on this basis. All differences between our internal management reporting basis and accounting principles generally accepted in the U.S. ("U.S. GAAP"), specifically the allocation of certain corporate and acquisition-related costs, are included in Corporate and Other.

Overview

We are an industrial technology leader that develops and manufactures solutions for both the hydraulics and electronics markets, each of which serves as a reportable segment. We were originally founded in 1970 as Sun Hydraulics Corporation, which designed and manufactured cartridge valves for hydraulics systems. We changed the Company's legal name on June 13, 2019, from Sun Hydraulics Corporation to Helios Technologies, Inc.

On June 17, 2019, shares of Helios began trading on the Nasdaq under the new ticker symbol "HLIO".

Strategic Vision

Our strategic goals are to achieve \$1 billion in sales through a combination of organic growth and acquisitions, while remaining a technology leader and delivering superior profitability, with operating margins in excess of 20%. We are augmenting our strategy with value streams that will help us to execute our goals and potentially accelerate the achievement of our strategic vision.

We believe the value streams will deliver growth, diversification and market leading financial performance as we develop into a more sophisticated, globally oriented, customer centric and learning organization. These are:

- 1. Protect the business through customer centricity and drive cash generation through the launch of new products and leveraging existing products;
- 2. <u>Think and act globally</u> to better leverage our assets, accelerate innovation and diversify end markets by driving intra- and inter-company initiatives and by building in the region for the region;
- 3. Create greater opportunities for growth while reducing risk and cyclicality by <u>diversifying our markets and sources of revenue</u> by swarming commercial opportunities that leverage our products and technologies' value in new markets such as defense and commercial food service; and
- 4. <u>Develop our talent</u>, our most critical resource, through a culture of customer-centricity through the embracement of diversity, engagement of the team, focus on shared, deeply rooted values and promotion of a learning organization.

Our strategy is underpinned by the execution of acquisitions, which we expect to include bolt-on flywheel type acquisitions (up to \$100 million in enterprise value) and the evaluation of more transformative acquisitions (\$100 million to \$1 billion in enterprise value). The objective of our acquisition strategy is to enhance Helios by:

- Growing our current product portfolio or adding new technologies and capabilities that complement our current offerings;
- Expanding geographic presence; and
- Bringing new customers or markets.

To support the execution of our strategy, our financial strategy is oriented on delivering industry leading margins, a strong balance sheet and sufficient financial flexibility to support organic and acquisitive growth.

We align our internal key performance indicators with our strategy to ensure our short-term actions will deliver long-term expectations.

We employ several tactics to execute our strategies, which include capitalizing on our unique and deeply rooted values, structured human capital development and differentiated engineering for both products and processes.

Continued product development is a key factor to organic and synergistic growth in both the Hydraulics and Electronics segments, including joint development between the two segments.

In the Hydraulics segment, we continue to invest in our FLeX series of electro-hydraulic cartridge valves for the mobile and industrial markets in both high and low pressure applications. We have already released over 25 new FLeX series valves and will have a significant number of additional introductions to the FLeX family. These products allow us to compete in parts of the market where we could not before, including complete valve solutions. Investments in sustaining engineering and simulation development are delivering performance improvements of our existing valves by reducing manufacturing costs through improved first pass yield. In addition, the sophistication process of coupling solutions and the electrification of these products has now entered the second phase of its development. We have identified new products to be developed and tested with selected customers with the goal of reinforcing the technological advantage we have historically had and so that we can continue to expand in this market.

In the Electronics segment, we have launched our new line of ACETM-configurable MCx controllers. Built for market flexibility, the MCx controller series empowers original equipment manufacturers ("OEMs") and distribution partners with a machine control hardware and software system solution that can be easily adapted to any application using our intuitive ACE configuration software or the widely used CODESYS platform. ACE software allows users to quickly build a solution using our patented drag-and-drop coding blocks and makes it easy to rapidly incorporate Sun Hydraulics' components and Enovation Controls' customizable displays into a project. MCx hardware and ACE software, combined with Sun's XMD drivers and FLeX Series directional valves, provide customers a complete solution for a wide range of electro-hydraulic control applications. Enovation Controls has also launched a complete family of edge-to-edge connected PowerView displays for existing recreational and off-highway customers. With new smaller, higher-resolution screen sizes to fit the needs of customers, this new platform has brought us significant new customer wins.

Acquisitions

Our acquisition activity, driven by our strategic vision, has enabled us to diversify our product offerings and the markets we serve and expand our geographic presence. Prior to 2016, we operated primarily in the Hydraulics market with a small presence in electronics. Since our acquisitions of Enovation Controls in 2016 and Faster and Custom Fluidpower in 2018, we have entered into several new markets, including, marine, power generation, recreational vehicles and mining. We have also expanded our presence in the agricultural, construction equipment, general industrial and material handling end markets. Our product and service portfolio has grown significantly to include quick release hydraulic coupling solutions, complete system design, installation and commissioning, hydraulic system service and repairs, traditional mechanical and electronic gauge instrumentation, plug and go CAN-based instruments, robust environmentally sealed controllers, engineered panels and application specialists, process monitoring instrumentation, proprietary hardware and software development, printed circuit board assembly and wiring harness design and manufacturing.

In November 2020 we acquired Balboa Water Group further diversifying the markets we serve and expanding our technological capabilities in electronics. Balboa is an innovative market leader of electronic controls for the health and wellness industry with proprietary and patented technology that enables end-to-end electronic control systems for therapy baths and spas. Headquartered in Costa Mesa, California, Balboa's manufacturing operations are located in Mexico, with sales and warehouse operations in Denmark. This acquisition expanded our electronic control technology with complementary AC (alternating current) capabilities and enabled further diversification of end markets. In January 2021, we acquired the assets of BJN Technologies, LLC, an innovative engineering solutions provider that was founded in 2014. With the acquisition, we formed the Helios Center of Engineering Excellence ("Engineering Center") to centralize our technology advancements and new product development and better leverage existing talents across the electronics segment initially, and then throughout all of Helios.

Global Economic Conditions

Impact of COVID-19 on our business

The COVID-19 pandemic has caused, and continues to cause, significant economic disruption globally, and substantial uncertainty exists regarding the magnitude and duration of the pandemic and its economic impact. Broad measures taken by governments, businesses and others to limit the spread of the virus are adversely affecting the Company and its customers.

Our primary manufacturing locations are currently fully operational but were impacted throughout the year to differing degrees by various COVID-19 related factors such as:

- Government mandated facility closures.
 - Our Chinese locations were closed throughout February, after the national holiday, and reopened mid-March at about 50% working capacity. We gradually resumed full production in China by the end of the first quarter.
 - Production in our Faster operation located in Italy was shut down for four weeks starting in mid-March. During this time, the facility
 was permitted to ship finished goods to essential business customers and continue administrative functions through remote working
 capabilities. Production resumed in mid-April and Faster has since remained fully operational.
 - Our US locations are considered essential businesses and remained operational; however, production schedules were adjusted as needed for deep cleaning and social distancing accommodations.
- Reduced workforce. Employees are exercising caution and have quarantined when appropriate which has caused a small reduction in the workforce. We also executed layoffs and furlough programs as cost containment measures.
- Supply chain constraints. The majority of our suppliers remain open and we have experienced limited disruption to production due to supply chain issues.
- Delivery constraints. We experienced some delivery delays towards the end of the first quarter and early in the second quarter, primarily due to OEM customers in the U.S. and Europe having temporarily shut down.
- Softening incoming order rates. While we did not experience a significant number of order cancellations during the year, we have experienced a decline in incoming orders. Some OEM customers have requested to delay order delivery dates into later quarters.

Employees continue to work from home when necessary, and we have taken significant measures to ensure the health and safety of those working at our facilities.

As of the date of this filing, pandemic related disruptions to our business are minimal. Our outlook for the 2021 fiscal year assumes the global economy continues to recover, however we cannot at this time predict any future impacts. Refer to Item 1A Risk Factors of this Annual Report for additional COVID-19 related discussion.



Brexit

In January 2020, the UK exited the EU. During the transition period, which ended on December 31, 2020, existing arrangements between the UK and the EU remained in place while the UK and the EU negotiated a free trade agreement that was entered into on December 24, 2020 and went into effect on January 1, 2021. The Company continues to monitor the situation and plan for potential impact. We have considered the following factors that mitigate the potential impact of Brexit on the import and export of goods to and from the UK:

- Helios locations outside of the UK do not source raw materials or parts from UK suppliers;
- Parts and raw materials sourced by our UK locations from EU suppliers can also be sourced from local UK suppliers;
- EU customers served by our UK entities can be serviced by any of our global subsidiaries;
- · Customers who relocate outside of the UK can be serviced by any of our global subsidiaries; and
- The level and type of business conducted at our UK entities limits our exposure to new regulatory risk resulting from Brexit.

The ultimate impact of Brexit on the Company's financial results is uncertain. However, based on the above noted mitigating factors, we do not expect the effects of Brexit to have a material impact on our results of operations or financial position.

Industry Conditions

Market demand for our products is dependent on demand for the industrial goods in which the products are incorporated. The capital goods industries in general, and the Hydraulics and Electronics segments specifically, are subject to economic cycles. We utilize industry trend reports from various sources, as well as feedback from customers and distributors, to evaluate economic trends. We also rely on global government statistics such as Gross Domestic Product and Purchasing Managers Index to understand higher level economic conditions.

Hydraulics

According to the National Fluid Power Association (the fluid power industry's trade association in the U.S.), the U.S. index of shipments of hydraulic products decreased 17% in 2020, after decreasing 7% in 2019 and increasing 13% in 2018. In Europe, the CEMA Business Barometer reports that in February 2021, the business climate index for the European agricultural machinery industry has risen to a clear boom level after having reached the positive range in October for the first times since mid-2019. The CECE (Committee for European Construction Equipment) business climate index continued its recovery in November as future business expectations reached pre-pandemic levels and the climate index hit the neutral line for the first time since March 2020.

Electronics

The Federal Reserve's Industrial Production Index, which measures the real output of all relevant establishments located in the U.S., reports sales of semiconductors and other electronics components improved during the fourth quarter of 2020, exceeding fourth quarter 2019 levels. The Institute of Printed Circuits Association reported that total North American printed circuit board shipments in December 2020 increased 4.5% compared with the same month last year; compared with November 2020, December shipments grew 9.8%. In our Electronics segment, we experienced declining sales in excess of the overall market, due to softer demand in recreational and oil and gas end markets as well as a strategic change we made to our customer base during 2019. In addition, several of our large OEM customers had requested to adjust the timing of order request dates into later quarters. For additional information, refer to the discussion of 2020 results of our Electronics segment below.

2020 Results and Comparison of Years Ended January 2, 2021 and December 28, 2019

The following table sets forth our consolidated results of operations:

(in millions except net income per share)	For the year ended							
	Janua	ry 2, 2021	December 28, 2019			\$ Change	% Change	
Net sales	\$	523.0	\$	554.7	\$	(31.7)	(5.7)%	
Gross profit	\$	196.2	\$	212.3	\$	(16.1)	(7.6)%	
Gross profit %		37.5 %		38.3 %				
Operating income	\$	35.4	\$	90.1	\$	(54.7)	(60.7)%	
Operating income %		6.8 %		16.2 %				
Net income	\$	14.2	\$	60.3	\$	(46.1)	(76.5)%	
Basic and diluted net income per common share	\$	0.44	\$	1.88	\$	(1.44)	(76.6)%	

Consolidated net sales for the 2020 year totaled \$523.0 million, down 5.7% compared with 2019. The Company's acquisition of Balboa on November 6, 2020 added \$26.1 million in sales for the year. Changes in foreign currency exchange rates favorably impacted sales by \$2.0 million for the year. A large portion of the decline in sales compared with 2019 is attributed to the effects of the COVID-19 pandemic on our business, customers and end markets. During the month of April, we experienced a considerable impact on sales due to facility closures, customer shut-downs and regulatory restrictions imposed on shipments. Our production capabilities recovered throughout the second quarter, with the third quarter returning to more typical levels while order intake remained soft throughout the year. Towards the end of the year, we began to experience some recovery, with fourth quarter sales of our legacy businesses exceeding second and third quarter levels driven primarily by demand in the European agriculture market and the U.S. recreational marine market.

From a geographic perspective, excluding the acquisition and foreign currency impacts, our sales to the Americas and EMEA regions were impacted significantly during the year, declining 20.4% and 9.1% over 2019, respectively. Increased demand and our recent expansion efforts in the APAC region drove sales growth of 4.6% over 2019.

Gross profit margin declined 0.8 percentage points during 2020 from 38.3% to 37.5%. The impact of amortization of acquisition-related inventory step up costs resulting from the Balboa acquisition of \$1.9 million accounted for 0.4 percentage points of the decline.

Throughout the year, we implemented multiple cost saving measures to mitigate the effects of the downturn, including decreased use of consultants and contractors, adjustments to our fixed cost labor base by implementing salary reductions, furloughs and layoffs, and reduced travel and other discretionary spending. Our cost saving measures have been partially offset as we have incurred costs related to the purchase of safety equipment, personal protective equipment and higher cleaning costs to ensure our employees' safety during the pandemic.

During the first quarter of 2020, current and expected economic impacts from the COVID-19 pandemic led to an impairment charge of \$31.9 million of goodwill at our Faster reporting unit. Current year profitability was further impacted by non-recurring costs of \$2.6 million related to the transition of two of our officers, including our former Chief Executive Officer and \$6.6 million of transaction costs for our acquisition of Balboa. Amortization on Balboa intangible assets totaled \$4.0 million during 2020. As a result of these impacts, operating margin for the year declined to 6.8%.

Segment Results

Hydraulics

The following table sets forth the results of operations for the Hydraulics segment (in millions):

		For the year ended			
	Jan	uary 2, 2021 Dece	mber 28, 2019	\$ Change	% Change
Net sales	\$	407.2 \$	442.8 \$	(35.6)	(8.0)%
Gross profit	\$	150.3 \$	161.4 \$	(11.1)	(6.9)%
Gross profit %		36.9 %	36.4 %		
Operating income	\$	82.0 \$	86.0 \$	(4.0)	(4.7)%
Operating income %		20.1 %	19.4 %		

Net sales for the Hydraulics segment totaled \$407.2 million in 2020, representing a contraction of \$35.6 million, 8.0%, over the prior year. Changes in foreign currency exchange rates favorably impacted sales for the year by \$2.0 million. Disruptions caused by the pandemic, including our facility closures and regulatory restrictions on shipments experienced during the first and second quarters, as well as ongoing reduced end market demand and related impacts to our customers, led to the diminished sales during the year.

The following table presents net sales based on the geographic region of the sale for the Hydraulics segment (in millions):

		For the y	ear ended				
	J	anuary 2, 2021	Dec	ember 28, 2019	\$	Change	% Change
Americas	\$	130.5	\$	162.3	\$	(31.8)	(19.6)%
EMEA		131.2		141.6		(10.4)	(7.3)%
APAC		145.5		138.9		6.6	4.8 %
Total	\$	407.2	\$	442.8			

Shipments and demand weakened in the Americas region during 2020 with sales declining \$31.8 million, 19.6%, compared with the prior year. Sales to the EMEA region decreased 9.1% after consideration of positive impacts from foreign currency fluctuations totaling \$2.5 million during 2020. Sales to the APAC region during 2020 were up \$6.6 million, 4.8%, over 2019, due to improved demand in China as well as our recent expansion efforts in the region. After consideration of negative impacts from changes in foreign currency exchange rates of \$0.6 million, sales to the APAC region improved 5.2% over 2019.

Hydraulics segment gross profit trended downward in 2020 compared with 2019, due to lower sales volume. Changes in foreign currency exchange rates had a favorable impact on gross profit for the year of \$0.3 million. Gross profit margin improved by 0.5 percentage points in 2020 compared with the prior year. Effective cost management efforts, including adjustment of our fixed cost base by implementing furloughs and temporary salary reductions, savings from our 2019 organizational restructure at Sun Hydraulics and production efficiencies gained from our CVT manufacturing consolidation project, which was completed in the first quarter of 2019 led to the margin gains.

Selling, engineering and administrative expenses ("SEA") were down 3.8% to \$68.3 million in 2020, compared with \$71.0 million in the prior year as a result of the aggressive cost management efforts previously noted and reductions in costs related to wages, travel and marketing, professional fees and other discretionary costs. The segment incurred increased costs for safety equipment and cleaning services as well as increased corporate operating costs allocated to the segment that were incurred to support the growth and change in the structure of Helios. Reduced leverage of our fixed cost base on lower sales led to SEA as a percent of sales increasing 0.8 percentage points during the year.

In the third quarter of 2019, we incurred one-time costs for an organizational restructure which resulted in \$1.7 million of early retirement and severance charges. The restructuring plan was executed at Sun Hydraulics to improve the global cost structure of the business while aligning employee talent with the strategic operational goals of the Company. All actions from this restructuring plan have been completed. Also in the third quarter of 2019, we incurred a one-time cost of \$2.7 million for a loss on disposal of an intangible asset from the termination of our technology licensing agreement with Sturman Industries, Inc. The termination of the agreement is the result of a phase out of the digital logic valve ("DLV") related products and technologies.

As a result of the impacts to gross profit and SEA costs noted above, 2020 operating income declined \$4.0 million, 4.7%, compared with 2019, while 2020 operating margin improved 0.7 percentage points during the year.

Electronics

The following table sets forth the results of operations for the Electronics segment (in millions):

	For the y	ear ende	ed		
	January 2, 2021	D	December 28, 2019	 \$ Change	% Change
Net sales	\$ 115.8	\$	111.9	\$ 3.9	3.5 %
Gross profit	\$ 47.8	\$	50.9	\$ (3.1)	(6.1)%
Gross profit %	41.3 %		45.5 %		
Operating income	\$ 19.4	\$	22.0	\$ (2.6)	(11.8)%
Operating income %	16.8 %		19.7 %		

Net sales for the Electronics segment totaled \$115.8 million in 2020, an increase of \$3.9 million, 3.5%, over the prior year. The acquisition of Balboa added \$26.1 million to current-year sales. Demand in the health and wellness and spa and bath industries has been bolstered by the pandemic as consumers invest in health and home improvements. We have seen the same trend in the recreational marine industry in which demand has remained strong. Decreased demand in many of our other legacy end markets caused by the pandemic has had a significant impact on our 2020 sales, as many of our customers shut down operations for a period of time during the second quarter and several of our large OEM customers requested to adjust the timing of order request dates into later quarters. Demand in the oil and gas end market has been severely impacted, and we continue to experience some decline resulting from our intentional shift in our customer base which included the release of certain contractual obligations to customers that allowed us to leverage all of our products to a broader and more diversified customer base. Changes in exchange rates had a minimal impact on 2020 sales of the Electronics segment.

The following table presents net sales based on the geographic region of the sale for the Electronics segment (in millions):

For the year ended

	Jan	uary 2, 2021	Decen	nber 28, 2019	\$ C	hange	% Change
Americas	\$	93.9	\$	96.3	\$	(2.4)	(2.5)%
EMEA		10.8		8.4		2.4	28.6 %
APAC		11.1		7.2		3.9	54.2 %
Total	\$	115.8	\$	111.9			

Impacted by the Balboa acquisition, sales to the Americas region during 2020 declined \$2.4 million, 2.5%, while sales to the EMEA and APAC regions increased 28.6% and 54.2%, respectively.

Gross profit contracted by \$3.1 million, 6.1%, in 2020, primarily due to the lower sales volume. Gross profit margin declined 4.2 percentage points to 41.3% compared with 45.5% in 2019. Gross margin was heavily impacted by reduced leverage of our fixed cost base on lower sales throughout the year and the addition of spa and bath product sales which have a different margin profile compared with our historical business resulting in higher cost of goods and lower SEA costs. Cost management efforts and a \$0.9 million non-recurring benefit from the release of contractual obligations to customers during the 2020 first quarter helped to mitigate the impacts.

SEA expenses fell \$0.5 million, 1.7%, to \$28.4 million in 2020 compared with \$28.9 million during 2019 and SEA costs as a percentage of sales declined 1.3 percentage points to 24.5%, as cost saving measures focused on managing fixed personnel costs and eliminating non-essential spend ing. Throughout the year we have continued to invest in the engineering and research and development ("R&D") necessary to support new product development that will drive revenue growth in 2021 and beyond.

As a result of the impacts to gross profit and SEA costs noted above, operating income declined \$2.6 million, 11.8%, over the 2019 year while operating margin decreased 2.9 percentage points, to 16.8%.

Corporate and Other

Certain costs are excluded from business segment results as they are not used in evaluating the results of, or in allocating resources to, our operating segments. For the year ended January 2, 2021, these costs totaled \$65.9 million for (i) goodwill impairment of \$31.9 million, (ii) transition costs for two of our officers, including our former Chief Executive Officer totaling \$2.6 million, (iii) acquisition-related items such as transaction costs of \$6.6 million, (iv) charges related to inventory step-up to fair value of \$1.9 million, (v) amortization of acquisition-related intangible assets of \$22.1 million and (vi) \$0.9 million related to other acquisition and integration activities. For the year ended December 28, 2019, these costs totaled \$17.9 million and were for amortization of acquisition-related intangible assets.

Interest Expense, net

Net interest expense decreased \$2.1 million during 2020 to \$13.3 million compared with \$15.4 million in 2019. The decrease is attributable to lower average debt levels during 2020 due to our net debt repayments during the year which totaled \$48.3 million, excluding the amendment of our credit facility at the end of October which increased borrowings to fund the Balboa acquisition.

Income Taxes

The provision for income taxes for the year ended January 2, 2021, was 17.6% of pretax income before non-deductible impairment related charges compared with 20.0% for the year ended December 28, 2019. The 2020 effective tax rate after nondeductible goodwill impairment was 40.9%. These effective rates typically fluctuate relative to the levels of income and different tax rates in effect among the countries in which we sell our products.

On March 27, 2020, the Coronavirus Aid, Relief, and Economic Security Act ("CARES Act") was enacted into law in response to the COVID-19 pandemic. The Company has evaluated the various income and payroll tax provisions and expects little or no impact to income tax expense. However, the Company is taking advantage of the various payment deferments allowed and employee retention credits afforded by the CARES Act and other similar state and/or foreign liquidity measures. The CARES Act allows employers to defer the deposit and payment of the employer's share of Social Security taxes. We deferred the payment of \$1.5 million of payroll taxes normally due between March 27, 2020 and December 31, 2020. These payroll taxes will be paid during the third quarter of 2021 and are included as accrued compensation and benefits in the accompanying Consolidated Balance Sheets.

As of December 2018, the company had recorded \$0.6 million of expense related to the one-time transition tax on mandatory deemed repatriation of foreign earnings. The Company elected to pay the transition tax in full.

As of January 2, 2021, the Company had approximately \$19.3 million of undistributed earnings of its non-U.S. subsidiaries for which it has not provided for non-U.S. withholding taxes and state taxes because such earnings are intended to be reinvested indefinitely in international operations.

2019 Results and Comparison of Years Ended December 28, 2019 and December 29, 2018

For the discussion and analysis of our 2019 results compared with our 2018 results, refer to our Annual Report on Form 10-K for the fiscal year ended December 28, 2019, filed with the SEC on February 25, 2020. The discussion is incorporated herein by reference.

Liquidity and Capital Resources

Historically, our primary source of capital has been cash generated from operations. In recent years we have used borrowings on our credit facilities to fund acquisitions, and during 2018 we raised \$240.0 million in net proceeds from our public offering of our common stock, which was also used to fund acquisition activity during the year. During 2020, net cash provided by operating activities totaled \$108.6 million and as of January 2, 2021 we had \$25.2 million of cash on hand and \$144.0 million of available credit on our revolving credit facility. We also have a \$300.0 million accordion feature available on our credit facility, which is subject to certain pro forma compliance requirements and is intended to support potential future acquisitions.

Our principal uses of cash have been paying operating expenses, paying dividends to shareholders, making capital expenditures, servicing debt and making acquisition-related payments.

We believe that the cash generated from operations and our borrowing availability under our credit facilities will be sufficient to satisfy our operating expenses and capital expenditures for the foreseeable future. In the event that economic conditions were to severely worsen for a protracted period of time, we would have several options available to ensure liquidity in addition to increased borrowing. Capital expenditures could be postponed since they primarily pertain to long-term improvements in operations. Additional operating expense reductions could also be made. Finally, the dividend to shareholders could be reduced or suspended.

Cash flows

The following table summarizes our cash flows for the periods (in millions):

]	for the year	ended		
	January 2, 2021		December 28, 2019		\$ Change
Net cash provided by operating activities	\$	08.6	\$ 90.5	5	\$ 18.1
Net cash used in investing activities	(2	35.9)	(22.4)		(213.5)
Net cash provided by (used in) financing activities	1	37.7	(71.7)		209.4
Effect of exchange rate changes on cash		(7.3)	2.3		(9.6)
Net increase (decrease) in cash and cash equivalents	\$	3.1	\$ (1.3)	5	\$ 4.4

Cash on hand increased \$3.1 million from \$22.1 million at the end of 2019 to \$25.2 million at the end of 2020. Cash and cash equivalents were unfavorably impacted by changes in exchange rates during the year ended January 2, 2021 by \$7.3 million and favorably impacted during the year ended December 28, 2019 by \$2.3 million. Cash balances on hand are a result of our cash management strategy, which focuses on maintaining sufficient cash to fund operations while reinvesting cash in the Company and also paying down borrowings on our credit facilities.

Operating activities

Cash from operations increased \$18.1 million, 20.0%, compared with the prior year. \$10.7 million of the fluctuation resulted from the 2019 payment on the contingent consideration liability related to the Enovation Controls acquisition, which was included in operating cash flows for the 2019 period as the total payments exceeded the acquisition date fair value of the liability. The remaining increase of \$7.4 million resulted from improved cash flow from operating assets and liabilities offset by decreased cash earnings. Changes in inventory, net of acquisitions, increased cash by \$0.6 million in 2020 compared with a decrease in cash of \$1.5 million during 2019. Days of inventory on hand increased to 100 days for the 2020 year, compared with 91 during the 2019 year, impacted by the softer than expected demand during the year and an increase in certain purchased parts inventories to mitigate the risk of potential supplier constraints. There has been no decline in the net realizable value of our inventory as a result of recent economic conditions. Changes in accounts receivable, net of acquisitions, increased cash by \$0.7 million in 2020 compared with \$5.7 million in 2019. Days sales outstanding for the 2020 year went up to 50 days, from 44 days during 2019. We have not experienced significant delays in collection of accounts receivable balances from customers as a result of the COVID-19 pandemic.

Investing activities

Cash used in investing activities increased during 2020 by \$213.5 million, compared with 2019. The acquisition of Balboa accounted for \$217.0 million of the fluctuation. Capital expenditures were \$14.6 million during 2020; \$10.4 million, 41.6%, lower than the prior year. Due to the economic conditions and uncertainty of future cash flows during the year, capital expenditure projects were evaluated and several were postponed. We only proceeded with high priority and critical projects during the year. Capital expenditures for 2021 are forecasted to be approximately 5% of sales, primarily for investments in machinery and equipment to increase capacity, maintain existing machine efficiencies and improve manufacturing technologies.

Financing activities

Cash provided by financing activities totaled \$137.7 million in 2020, compared with cash used in financing activities of \$71.7 million in 2019.

During the second quarter, we entered into a term facility with Intesa Sanpaolo S.p.A to provide us with additional liquidity of \in 5.0 million. We also entered into a term loan and a line of credit with Citibank that allows maximum borrowings of RMB 65.0 million in order to facilitate operational expansion in China.

On October 28, 2020, we amended and restated our credit agreement with PNC Bank, National Association, as administrative agent, and the lenders party thereto. The amendment increased the term loan credit facility to an aggregate principal amount of \$200.0 million. The revolving credit facility's aggregate maximum principal borrowing amount remained unchanged at \$400.0 million, and the accordion feature was increased to an aggregate principal amount of \$300.0 million. The credit facilities will be available through October 28, 2025. We plan to use the proceeds of the amended credit agreement for working capital purposes, to finance acquisitions such as the purchase of Balboa, and for general corporate purposes.

Borrowings on our revolving credit facility and our long-term non-revolving debt with PNC Bank as of January 2, 2021 totaled \$255.9 million and \$200.0 million, respectively. See Note 10 of the Notes to the Consolidated Financial Statements included in this Annual Report for additional information regarding our credit facilities.

During April 2019, we paid \$17.8 million to the former owners of Enovation Controls in connection with the last payment due on the contingent consideration liability.

We have historically declared regular quarterly dividends to shareholders of \$0.09 per share. We paid dividends totaling \$11.6 million, \$11.5 million, and \$11.0 million for the years ended January 2, 2021, December 28, 2019 and December 29, 2018, respectively. The declaration and payment of future dividends is subject to the sole discretion of the Board of Directors, and any determination as to the payment of future dividends will depend upon our profitability, financial condition, capital needs, acquisition opportunities, future prospects and other factors deemed pertinent by the Board of Directors.

Contractual obligations

The timing of payments due under our contractual obligations as of January 2, 2021, are summarized in the table below (in thousands):

			Payments due by Period		
CONTRACTUAL OBLIGATIONS	TOTAL	2021	2022-2023	2024-2025	Thereafter
Revolving lines of credit (1)	\$ 256,224	\$ 315	\$	\$ 255,909	\$
Long-term, non-revolving debt (2)	206,770	16,355	30,415	160,000	_
Interest on long-term debt (3)	62,835	13,844	26,470	22,521	_
Contingent consideration (4)	1,919	242	817	860	—
Supplier purchase commitments (5)	43,542	39,555	3,965	22	_
Building purchase commitment (6)	32,586	_	_	_	32,586
Operating leases	19,798	5,487	6,789	4,602	2,920
Financing leases	734	457	277	_	
Total contractual obligations	\$ 624,408	\$ 76,255	\$ 68,733	\$ 443,914	\$ 35,506

(1) Our revolving credit facilities expire in November 2021 and October 2025. Although we may make earlier principal payments, we have reflected the principal balances due at expiration.

(2) Amounts represent required payments on long-term non-revolving debt obligations and exclude debt issuance costs.

(3) Interest on the revolving line of credit assumes the current interest rate environment and revolver borrowings consistent with January 2, 2021 debt levels. Interest on the non-revolving long-term debt assumes the current interest rate environment and takes into account future required payments.

(4) Represents the fair value estimate of contractual contingent payments related to our acquisition of Balboa.

(5) Amounts represent commitments entered into with key suppliers for minimum purchase quantities. Only obligations that are non-cancelable are included in the table.

(6) The Company has entered into a lease to buy agreement for the purchase of a building. We have the option to purchase the building at any time during the lease period and are committed to buy at the end of the 6-year lease term. The full purchase price has been presented; however, the actual purchase price will be reduced by 60% of the payments made during the lease term.

Critical Accounting Policies and Estimates

We prepare our Consolidated Financial Statements in conformity with U.S. GAAP, which requires management to make certain estimates and assumptions that affect reported amounts and related disclosures. Actual results could differ from those estimates. Based on facts and circumstances inherent in developing estimates and assumptions, we believe it is unlikely that applying other such estimates and assumptions would have caused materially different amounts to have been reported. The following policies are considered by management to be the most critical in understanding the judgements, estimates and assumptions that are involved in the preparation of our Consolidated Financial Statements.



Business Combinations

Business combinations are accounted for under the acquisition method of accounting, which requires recognition separately from goodwill, the assets acquired and the liabilities assumed at their acquisition date fair values. Assigning fair market values to the assets acquired and liabilities assumed at the date of an acquisition requires knowledge of current market values, and the values of assets in use, and often requires the application of judgment regarding estimates and assumptions. While the ultimate responsibility resides with management, for certain acquisitions we retain the services of certified valuation specialists to assist with assigning estimated values to certain acquired assets and assumed liabilities, including intangible assets and tangible long-lived assets. Acquired intangible assets, excluding goodwill, are valued using various methodologies such as the discounted cash flow method which is based on future cash flows specific to the type of intangible asset purchased and the relief from royalty method which is based on the present value of savings resulting from the right to manufacture or sell products that incorporate the intangible asset without having to pay a license for its use. These methodologies incorporate various estimates and assumptions, the most significant being estimated royalty rates, projected revenue growth rates, profit margins and forecasted cash flows based on the discount rate.

Goodwill

Goodwill, which represents the excess of the purchase price of an acquisition over the fair value of the net assets acquired, is carried at cost. Goodwill is tested for impairment annually, in our third and fourth fiscal quarters, or more frequently if events or circumstances indicate a reduction in the fair value below the carrying value. The carrying value of assets is calculated at the reporting unit level. An impairment loss is recorded to the extent that the fair value of the goodwill within the reporting unit is less than its carrying value.

The assessment of fair value for impairment purposes requires significant judgment by management. We generally use a combination of market and income approach methodologies to estimate the fair value of our reporting units. The income approach is generally based on a discounted cash flow analysis, which estimates the present value of the projected free cash flows to be generated by the reporting unit. Assumptions used in the analysis include estimated future revenues and expenses, weighted average cost of capital, capital expenditures and other variables. Assumptions made for future cash flows are developed based on consideration of current and future economic conditions, recent sales trends, planned timing of product launches or other relevant variables. The market approach estimates the value of reporting units by comparing to guideline public companies or guideline transactions. Various valuation multiples of companies that are economically and operationally similar are used as data points for selecting multiples for the reporting units. Changes in assumptions or estimates could materially affect the estimated fair value of our reporting units and the potential for impairment.

During the first quarter of 2020, the Company determined that, based on current economic conditions and potential future impacts from the COVID-19 pandemic, it was more likely than not that the fair value of the Faster reporting unit was less than its carrying value. Upon completion of the interim impairment testing, the Company determined that the carrying value of goodwill was impaired. Upon completion of our subsequent annual goodwill impairment testing for the year ended January 2, 2021, we determined that the remaining carrying amount of goodwill was not impaired. See Note 8 of the Notes to the Consolidated Financial Statements included in this Annual Report for goodwill amounts.

Income Taxes

Our income tax policy provides for a balance sheet approach under which deferred income taxes are provided for based upon enacted tax laws and rates applicable to the periods in which the taxes become payable. These differences result from items reported differently for financial reporting and income tax purposes, primarily depreciation, amortization, accrued expenses and reserves.



Our annual tax rate fluctuates based on our income, statutory tax rates and tax planning opportunities available to us in the various jurisdictions in which we operate. Tax laws are complex and subject to different interpretations by the taxpayer and respective government taxing authorities. Significant judgment is required in determining our tax expense and in evaluating our tax positions, including evaluating uncertainties. We review our tax positions quarterly and adjust the balances as new information becomes available. Indefinite reinvestment is determined by management's judgment about, and intentions concerning, our future operations.

We recognize and measure uncertain tax positions in accordance with ASC 740. We report a liability for unrecognized tax benefits resulting from uncertain tax positions taken or expected to be taken in a tax return. We file annual income tax returns in multiple taxing jurisdictions around the world. Many years may pass before an uncertain tax position is audited by the relevant tax authorities and finally resolved. While it is often difficult to predict the outcome or the timing of resolution of any particular uncertain tax position, we believe that our reserves for income taxes are adequate such that we reflect the benefits more likely than not to be sustained in an examination. We adjust these reserves, as well as the related interest and penalties, where appropriate in light of changing facts and circumstances. Settlement of any particular position could require the use of cash. We recognize interest and penalties, if any, related to unrecognized tax benefits in income tax expense.

See Note 12 of the Notes to the Consolidated Financial Statements included in this Annual Report for income tax amounts, including reserves.

Off Balance Sheet Arrangements

We do not engage in any off balance sheet financing arrangements. In particular, we do not have any material interest in variable interest entities, which include special purpose entities and structured finance entities.

Inflation

The impact of inflation on our operating results has been moderate in recent years, reflecting generally lower rates of inflation in the economy. While inflation has not had, and we do not expect that it will have, a material impact upon operating results, there is no assurance that our business will not be affected by inflation in the future.

ITEM 7A. QUANTITATIVE AND QUALITATIVE DISCLOSURES ABOUT MARKET RISK

We are exposed to market risk primarily from changes in foreign currency exchange rates and interest rates. To reduce such risks, we selectively use financial instruments and other proactive management techniques. All hedging transactions strictly prohibit the use of financial instruments for trading or speculative purposes. A discussion of our accounting policies for derivative financial instruments is included within Notes 2 and 9, of the Notes to the Consolidated Financial Statements included in this Annual Report.

Interest Rate Risk

Our exposure to interest rate risk results from variable debt outstanding under our term loan and revolving credit facility with PNC Bank. We pay interest on outstanding borrowings at interest rates that fluctuate based upon changes in various base rates. As of January 2, 2021, we had \$255.9 million in borrowings outstanding under the revolving credit facility and \$200.0 million in borrowings outstanding under the term loan. Based on our level of variable rate debt outstanding during the year ended January 2, 2021, a one percentage point increase in the reference average interest rate, which generally equaled 3.55%, would have resulted in an approximate \$1.4 million increase in financing costs for the year ended January 2, 2021. As of December 28, 2019, we had \$208.7 million in borrowings outstanding under the term loan. Based on our level of variable rate debt outstanding during the year ended December 28, 2019, a one percentage point increase in the reference average interest rate, which generally equaled 4.16%, would have resulted in an approximate \$1.5 million increase in financing costs for the year ended December 28, 2019.

Foreign Currency Risk

Our exposure to foreign currency exchange fluctuations relate primarily to our locations in Italy, Australia, Germany, South Korea, the UK, China and India. Our operations in these countries are exposed to fluctuations in foreign currency rates primarily from payments received from customers and payments made to suppliers denominated in foreign currencies. During the year ended January 2, 2021 we economically hedged certain foreign currency risks by entering into forward foreign exchange contracts. These contracts were not designated as hedging instruments for accounting purposes. A discussion of our accounting policies for derivative financial instruments is included within Notes 2 and 9, of the Notes to the Consolidated Financial Statements included in this Annual Report.

The strengthening of the U.S. dollar can have an unfavorable impact on our results of operations and financial position as foreign denominated operating results are translated into U.S. dollars. The result of a 10% decrease in the 2020 average exchange rates of the currencies in which our transactions are denominated would have resulted in a decrease in annual sales and net income of \$23.0 million and \$3.1 million, respectively, for the year ended January 2, 2021. The result of a 10% decrease in the 2019 average exchange rates of the currencies in which our transactions are denominated would have resulted in a decrease in annual sales and net income of \$23.0 million and \$3.1 million, respectively, for the year ended January 2, 2021. The result of a 10% decrease in the 2019 average exchange rates of the currencies in which our transactions are denominated would have resulted in a decrease in annual sales and net income of \$21.5 million, respectively, for the year ended December 28, 2019. This sensitivity analysis assumes that each exchange rate changed in the same direction relative to the U.S. dollar and excludes the potential effects that changes in foreign currency exchange rates may have on actual sales or price levels. Similarly, a 10% decline in foreign currency exchange rates relative to the U.S. dollar on our January 2, 2021 and December 28, 2019 financial position would have resulted in a \$55.3 million and \$45.4 million reduction to equity (accumulated other comprehensive loss), respectively, as a result of non-U.S. dollar denominated assets and liabilities being translated into U.S. dollars, our reporting currency.



ITEM 8. FINANCIAL STATEMENTS AND SUPPLEMENTARY DATA

Index to financial statements:	Page
Reports of Independent Registered Public Accounting Firm	47
Consolidated Balance Sheets as of January 2, 2021 and December 28, 2019	50
Consolidated Statements of Operations for the Years Ended January 2, 2021, December 28, 2019, and December 29, 2018	51
Consolidated Statements of Comprehensive Income for the Years Ended January 2, 2021, December 28, 2019, and December 29, 2018	52
Consolidated Statements of Shareholders' Equity for the Years Ended January 2, 2021, December 28, 2019, and December 29, 2018	53
Consolidated Statements of Cash Flows for the Years Ended January 2, 2021, December 28, 2019, and December 29, 2018	54
Notes to the Consolidated Financial Statements	56

Report of Independent Registered Public Accounting Firm

Board of Directors and Shareholders Helios Technologies, Inc.

Opinion on the financial statements

We have audited the accompanying consolidated balance sheets of Helios Technologies, Inc. (a Florida corporation) and subsidiaries (the "Company") as of January 2, 2021 and December 28, 2019, the related consolidated statements of operations, comprehensive income, shareholders' equity, and cash flows for each of the three years in the periods ended January 2, 2021, December 28, 2019, and December 29, 2018, and the related notes (collectively referred to as the "financial statements"). In our opinion, the financial statements present fairly, in all material respects, the financial position of the Company as of January 2, 2021 and December 28, 2019, and the results of its operations and its cash flows for each of the three years in the periods ended January 2, 2021, December 28, 2019, and December 29, 2018, in conformity with accounting principles generally accepted in the United States of America.

We also have audited, in accordance with the standards of the Public Company Accounting Oversight Board (United States) ("PCAOB"), the Company's internal control over financial reporting as of January 2, 2021, based on criteria established in the 2013 Internal Control—Integrated Framework issued by the Committee of Sponsoring Organizations of the Treadway Commission ("COSO"), and our report dated March 2, 2021 expressed an unqualified opinion.

Basis for opinion

These financial statements are the responsibility of the Company's management. Our responsibility is to express an opinion on the Company's financial statements based on our audits. We are a public accounting firm registered with the PCAOB and are required to be independent with respect to the Company in accordance with the U.S. federal securities laws and the applicable rules and regulations of the Securities and Exchange Commission and the PCAOB.

We conducted our audits in accordance with the standards of the PCAOB. Those standards require that we plan and perform the audit to obtain reasonable assurance about whether the financial statements are free of material misstatement, whether due to error or fraud. Our audits included performing procedures to assess the risks of material misstatement of the financial statements, whether due to error or fraud, and performing procedures that respond to those risks. Such procedures included examining, on a test basis, evidence regarding the amounts and disclosures in the financial statements. Our audits also included evaluating the accounting principles used and significant estimates made by management, as well as evaluating the overall presentation of the financial statements. We believe that our audits provide a reasonable basis for our opinion.

Critical audit matter

The critical audit matter communicated below is a matter arising from the current period audit of the financial statements that was communicated or required to be communicated to the audit committee and that: (1) relates to accounts or disclosures that are material to the financial statements and (2) involved our especially challenging, subjective, or complex judgments. The communication of a critical audit matter does not alter in any way our opinion on the financial statements taken as a whole, and we are not, by communicating the critical audit matter below, providing separate opinions on the critical audit matter or on the accounts or disclosures to which it relates.



Interim Evaluation of the Recovery of Goodwill

As described further in Note 2 to the financial statements, the Company performs a test for goodwill impairment annually, or more frequently if events or changes in circumstances indicate it is more likely than not that a reduction in the fair value of goodwill below its carrying value has occurred. The Company has completed several business combinations in the past five years, which have resulted in the recognition of goodwill. Upon completion of the interim impairment testing for the period ended March 28, 2020, the Company determined that the carrying value of goodwill for one of the reporting units was impaired. In estimating fair value, management utilizes an income approach and a market approach. The income approach determines fair value based on discounted cash flow models derived from the reporting units' long-term forecasts. The market approach determines fair value based on earnings multiples derived from prices investors paid for the stocks of comparable, publicly traded companies. We identified this interim evaluation of the recovery of goodwill for one of the reporting units to be a critical audit matter.

The principal considerations for our determination that the evaluation of the recovery of goodwill for one of the reporting units was a critical audit matter are the significant judgements by management when developing the fair value measurement and the related auditor judgement that was required to evaluate certain of management's assumptions used in the Company's estimate of the fair value of that reporting unit. Specifically, the growth rate used in financial projections extending several years, the related discount rate and the terminal value were all assumptions with a high level of estimation uncertainty in the discounted cash flow model. The market value model includes key assumptions such as the selection of comparable public companies used to establish market multiples. Management's assessment was based on qualitative and quantitative factors, such as the impact from competitors, impact of competing products, market demand forces, discount rates and assumptions, and other considerations that were particularly uncertain due to the COVID-19 pandemic.

Our audit procedures related to the interim evaluation of the recovery of goodwill for the one reporting unit included the following, among others.

- We evaluated the design and tested the operating effectiveness of the key controls relating to management's goodwill impairment process, including controls over the valuation of the Company's reporting units, development of the forecast used in the discounted cash flow model, selection of the appropriate discount rate, and selection of comparable public companies used to determine market multiples.
- We involved valuation specialist professionals to assist in evaluating the Company's models and the methodology for the income approach and market approach to conclude on an entity's fair value. The specialists also assisted in the assessment of the assumptions used by management in the models, particularly the discount rate and terminal value used in the income approach and the market multiples used in the market approach.
- We recomputed the arithmetic accuracy of the prospective financial information and evaluated the reasonableness of specific key assumptions such as revenue growth, gross margin changes, and other expenditure changes year over year. We compared these key assumptions to historical information, budgeted information, industry data and subsequent unaudited information to determine the reasonableness of the prospective financial information.

/s/ GRANT THORNTON LLP

We have served as the Company's auditor since 2016.

Tampa, Florida

Report of Independent Registered Public Accounting Firm

Board of Directors and Shareholders Helios Technologies, Inc.

Opinion on internal control over financial reporting

We have audited the internal control over financial reporting of Helios Technologies, Inc. (a Florida corporation) and subsidiaries (the "Company") as of January 2, 2021, based on criteria established in the 2013 *Internal Control—Integrated Framework* issued by the Committee of Sponsoring Organizations of the Treadway Commission ("COSO"). In our opinion, the Company maintained, in all material respects, effective internal control over financial reporting as of January 2, 2021, based on criteria established in the 2013 *Internal Control—Integrated Framework* issued by COSO.

We also have audited, in accordance with the standards of the Public Company Accounting Oversight Board (United States) ("PCAOB"), the consolidated financial statements of the Company as of and for the year ended January 2, 2021, and our report dated March 2, 2021 expressed an unqualified opinion on those financial statements.

Basis for opinion

The Company's management is responsible for maintaining effective internal control over financial reporting and for its assessment of the effectiveness of internal control over financial reporting, included in the accompanying Management's Report on Internal Control over Financial Reporting. Our responsibility is to express an opinion on the Company's internal control over financial reporting based on our audit. We are a public accounting firm registered with the PCAOB and are required to be independent with respect to the Company in accordance with the U.S. federal securities laws and the applicable rules and regulations of the Securities and Exchange Commission and the PCAOB.

We conducted our audit in accordance with the standards of the PCAOB. Those standards require that we plan and perform the audit to obtain reasonable assurance about whether effective internal control over financial reporting was maintained in all material respects. Our audit included obtaining an understanding of internal control over financial reporting, assessing the risk that a material weakness exists, testing and evaluating the design and operating effectiveness of internal control based on the assessed risk, and performing such other procedures as we considered necessary in the circumstances. We believe that our audit provides a reasonable basis for our opinion.

Definition and limitations of internal control over financial reporting

A company's internal control over financial reporting is a process designed to provide reasonable assurance regarding the reliability of financial reporting and the preparation of financial statements for external purposes in accordance with generally accepted accounting principles. A company's internal control over financial reporting includes those policies and procedures that (1) pertain to the maintenance of records that, in reasonable detail, accurately and fairly reflect the transactions and dispositions of the assets of the company; (2) provide reasonable assurance that transactions are recorded as necessary to permit preparation of financial statements in accordance with generally accepted accounting principles, and that receipts and expenditures of the company are being made only in accordance with authorizations of management and directors of the company; and (3) provide reasonable assurance regarding prevention or timely detection of unauthorized acquisition, use, or disposition of the company's assets that could have a material effect on the financial statements.

Because of its inherent limitations, internal control over financial reporting may not prevent or detect misstatements. Also, projections of any evaluation of effectiveness to future periods are subject to the risk that controls may become inadequate because of changes in conditions, or that the degree of compliance with the policies or procedures may deteriorate.

/s/ GRANT THORNTON LLP

Tampa, Florida March 2, 2021



(in thousands, except per share data)	January 2, 2021			
Assets				
Current assets:				
Cash and cash equivalents	\$	25,216	\$	22,123
Restricted cash		41		39
Accounts receivable, net of allowance for credit losses of				
\$1,493 and \$1,131		97,623		66,677
Inventories, net		110,372		85,195
Income taxes receivable		1,103		3,196
Other current assets		19,664		15,359
Total current assets		254,019		192,589
Property, plant and equipment, net		163,177		145,854
Deferred income taxes		6,645		5,803
Goodwill		443,533		377,569
Other intangible assets, net		419,375		294,651
Other assets		10,230		5,285
Total assets	\$	1,296,979	\$	1,021,751
Liabilities and shareholders' equity				
Current liabilities:				
Accounts payable	\$	59,477	\$	29,730
Accrued compensation and benefits		22,985		16,898
Other accrued expenses and current liabilities		24,941		14,377
Current portion of long-term non-revolving debt, net		16,229		7,623
Dividends payable		2,891		2,884
Income taxes payable		1,489		4,941
Total current liabilities		128,012		76,453
Revolving line of credit		255,909		208,708
Long-term non-revolving debt, net		189,932		84,062
Deferred income taxes		78,864		49,290
Other noncurrent liabilities		36,472		25,602
Total liabilities		689,189		444,115
Commitments and contingencies		_		_
Shareholders' equity:				
Preferred stock, par value \$0.001, 2,000 shares authorized, no shares issued or outstanding		_		_
Common stock, par value \$0.001, 100,000 shares authorized, 32,121 and 32,047 shares issued and outstanding		32		32
Capital in excess of par value		371,778		365,310
Retained earnings		270,320		267,658
Accumulated other comprehensive loss		(34,340)		(55,364)
Total shareholders' equity		607,790		577.636
Total liabilities and shareholders' equity	\$	1,296,979	\$	1,021,751

The accompanying Notes to the Consolidated Financial Statements are an integral part of these financial statements.

Helios Technologies, Inc. Consolidated Statements of Operations (in thousands, except per share data)

	For the year ended								
	Ja	nuary 2, 2021	Dece	mber 28, 2019	December 29, 2018				
Net sales	\$	523,040	\$	554,665	\$	508,045			
Cost of sales		326,812		342,383	_	315,362			
Gross profit		196,228		212,282		192,683			
Selling, engineering and administrative expenses		106,831		99,665		93,867			
Restructuring charges		_		1,724		—			
Amortization of intangible assets		22,114		18,065		23,262			
Goodwill impairment		31,871		—		—			
Loss on disposal of intangible asset		_		2,713		_			
Operating income		35,412		90,115		75,554			
Interest expense, net		13,286		15,387		13,876			
Foreign currency transaction (gain) loss, net		(1,555)		(846)		3,558			
Other non-operating (income) expense, net		(366)		267		1,725			
Income before income taxes		24,047		75,307		56,395			
Income tax provision		9,829		15,039		9,665			
Net income	\$	14,218	\$	60,268	\$	46,730			
Basic and diluted net income per common share	\$	0.44	\$	1.88	\$	1.49			
Basic and diluted weighted average shares outstanding		32,088		32,015		31,309			
Dividends declared per share	\$	0.36	\$	0.36	\$	0.36			

The accompanying Notes to the Consolidated Financial Statements are an integral part of these financial statements.

Helios Technologies, Inc. Consolidated Statements of Comprehensive Income (in thousands)

			For th	e year ended		
	Janu	ary 2, 2021	Decen	nber 28, 2019	Decer	nber 29, 2018
Net income	\$	14,218	\$	60,268	\$	46,730
Other comprehensive income (loss)						
Foreign currency translation adjustments, net of tax		21,574		(6,048)		(37,466)
Unrealized loss on interest rate swap, net of tax		(550)		(3,063)		(2,309)
Total other comprehensive income (loss)		21,024		(9,111)		(39,775)
Comprehensive income	\$	35,242	\$	51,157	\$	6,955

The accompanying Notes to the Consolidated Financial Statements are an integral part of these financial statements.

Helios Technologies, Inc. Consolidated Statements of Shareholders' Equity (in thousands)

	Preferred shares	Preferred stock	Common shares	Common stock		e	apital in excess of ar value		Retained earnings	com	cumulated other prehensive ome (loss)		Total
Balance at December 30, 2017		s —	27,077	\$ 2	27	\$	95,354	\$	183,770	\$	(6,478)	\$	272,673
Shares issued, restricted stock			102										_
Shares issued, other compensation			24										—
Shares issued, ESPP			36				1,546						1,546
Shares issued, public offering			4,400		5		239,788						239,793
Shares issued, acquisition			333				17,339						17,339
Stock-based compensation							4,271						4,271
Cancellation of shares for payment of employee tax													
withholding			(7)				(365)						(365)
Dividends declared									(11,444)				(11,444)
Net income									46,730				46,730
Other comprehensive loss					_	_					(39,775)	_	(39,775)
Balance at December 29, 2018		<u>s </u>	31,965	\$ 3	2	\$	357,933	\$	219,056	\$	(46,253)	\$	530,768
Shares issued, restricted stock			(7)		_								
Shares issued, other compensation			26										_
Shares issued, ESPP			52				1,650						1,650
Shares issued, ESOP			24				1,152						1,152
Stock-based compensation							5,207						5,207
Cancellation of shares for payment of employee tax													
withholding			(13)				(632)						(632)
Dividends declared									(11,532)				(11,532)
Net income									60,268				60,268
Other comprehensive loss											(9,111)		(9,111)
Impact of adoption of ASU 2016-02, related to leases									(134)				(134)
Balance at December 28, 2019		s —	32,047	\$ 3	2	\$	365,310	\$	267,658	\$	(55,364)	\$	577,636
Shares issued, restricted stock			13			_		_		_		_	_
Shares issued, other compensation			25										
Shares issued, ESPP			45				1,344						1,344
Shares issued, discretionary contribution			1				45						45
Stock-based compensation							5,781						5,781
Cancellation of shares for payment of employee tax withholding			(11)				(702)						(702)
Dividends declared			()						(11,556)				(11,556)
Net income									14,218				14,218
Other comprehensive income											21,024		21,024
Balance at January 2, 2021		<u>s </u>	32,120	\$ 3	32	\$	371,778	\$	270,320	\$	(34,340)	\$	607,790

The accompanying Notes to the Consolidated Financial Statements are an integral part of these financial statements.

Helios Technologies, Inc. Consolidated Statements of Cash Flows (in thousands)

			e year ended			
	Jan	uary 2, 2021	Decem	ber 28, 2019	December 29, 2018	
Cash flows from operating activities:						
Vet income	\$	14,218	\$	60,268	\$	46,730
djustments to reconcile net income to net cash provided by operating activities:		20. (05				20.51
Depreciation and amortization		39,695		35,215		39,714
Goodwill impairment		31,871				
tock-based compensation expense		5,781		5,207		4,27
Amortization of debt issuance costs		1,107		717		729
Benefit for deferred income taxes		(3,631)		(551)		(1,455
mortization of acquisition-related inventory step-up		1,874		—		4,441
Forward contract losses (gains), net		5,458		(2,863)		3,496
Dther, net		1,006		4,614		1,452
Increase) decrease in, net of acquisition:						
Accounts receivable		727		5,657		(5,976
Inventories		570		(1,450)		(11,703
Income taxes receivable		1,731		(2,459)		(4,054
Other current assets		(1,856)		(4,043)		565
Other assets		4,030		1,772		(1,299
ncrease (decrease) in, net of acquisition:						
Accounts payable		10,569		(10,750)		5,894
Accrued expenses and other liabilities		3,806		5,700		(1,400
Income taxes payable		(5,127)		6,234		(5,031
Other noncurrent liabilities		(3,273)		(2,057)		1,076
Contingent consideration payments in excess of acquisition date fair value		_		(10,731)		_
Net cash provided by operating activities		108,556		90,480		77,450
Cash flows from investing activities:						
Acquisitions of a business, net of cash acquired		(217,029)				(534,662
Capital expenditures		(14,580)		(25,025)		(28,380
Proceeds from dispositions of equipment		100		196		62
Cash settlement of forward contracts		(3,524)		2,478		(2,535
Software development costs		(865)				
Net cash used in investing activities		(235,898)		(22,351)		(565,515
Cash flows from financing activities:		(200,000)		(,001)		(000,010
Borrowings on revolving credit facilities		117,565		129,951		282,500
Repayment of borrowings on revolving credit facilities		(79,609)		(176,750)		(142,750
Borrowings on long-term non-revolving debt		119,727		(170,750)		101,447
Repayment of borrowings on long-term non-revolving debt		(5,958)		(5,465)		(3,825
Proceeds from stock issued		1,344		1,650		241,338
Dividends to shareholders		(11,550)		(11,525)		(11,003
Debt issuance costs		(11,550)		(11,525)		(11,003
Payment of contingent consideration liability		(830)		(8,016)		(17,342
Other financing activities		(1,234)		(1,588)		(17,342)
Net cash provided by (used in) financing activities		137,741		(71,743)		447,340
, .				2,261		
ffect of exchange rate changes on cash, cash equivalents and restricted cash		(7,304)				318
Net increase (decrease) in cash, cash equivalents and restricted cash		3,095		(1,353)		(40,407
Cash, cash equivalents and restricted cash, beginning of period		22,162		23,515		63,922
Cash, cash equivalents and restricted cash, end of period	\$	25,257	\$	22,162	\$	23,51
upplemental disclosure of cash flow information:					-	
Cash paid:						
Income taxes	\$	11,341	\$	11,421	\$	20,227
Interest	\$	11,567	S	14,252	\$	12,783



Supplemental disclosure of noncash transactions:			
Common stock issued to ESOP through accrued expenses and other liabilities	\$ —	\$ 1,152	\$ _
Unrealized loss on interest rate swap	\$ 1,887	\$ 3,482	\$ 2,309
Contingent consideration incurred in connection with acquisition	\$ 1,919	\$ _	\$ 938
Indemnified tax liability incurred in connection with acquisition	\$ 3,559	\$ —	\$ —
Stock issued for acquisition	\$ —	\$ _	\$ 17,339
Foreign currency remeasurement impact on euro denominated debt	\$ 7,246	\$ _	\$ —

The accompanying Notes to the Consolidated Financial Statements are an integral part of these financial statements.

HELIOS TECHNOLOGIES, INC. NOTES TO THE CONSOLIDATED FINANCIAL STATEMENTS (Currencies in thousands, except per share data)

1. COMPANY BACKGROUND

Helios Technologies, Inc. ("Helios," or the "Company") together with its wholly-owned subsidiaries, is a global leader in highly engineered motion control and electronic controls technology for diverse end markets, including construction, material handling, agriculture, energy, recreational vehicles, marine, health and wellness. Helios sells its products to customers in over 85 countries around the world. The Company's strategy for growth is to be the leading provider in niche markets, with premier products and solutions through innovative product development and acquisition.

The Company operates in two business segments: Hydraulics and Electronics. There are three key technologies within the Hydraulics segment: cartridge valve technology (CVT), quick-release hydraulic coupling solutions (QRC) and hydraulic system design (Systems). CVT products provide functions important to a hydraulic system: to control rates and direction of fluid flow and to regulate and control pressures. QRC products allow users to connect and disconnect quickly from any hydraulic circuit without leakage and ensure high-performance under high temperature and pressure using one or multiple couplers. Systems provide engineered solutions for machine users, manufacturers or designers to fulfill complete system design requirements including electro-hydraulic, remote control, electronic control and programmable logic controller systems, as well as automation of existing equipment. The Electronics segment provides complete, fully-tailored display and control solutions for engines, engine-driven equipment, specialty vehicles and therapy baths and spas. This broad range of products is complemented by extensive application expertise and unparalleled depth of software, embedded programming, hardware and sustaining engineering teams. This technology is referred to as Electronic Controls (EC).

2. SUMMARY OF SIGNIFICANT ACCOUNTING POLICIES

Basis of Presentation

The Company reports on a fiscal year that ends on the Saturday closest to December 31 st. Each quarter generally consists of thirteen weeks, with a fourteen-week quarter occurring periodically. The 2020 fiscal year contained 53 weeks and ended January 2, 2021. The 2019 and 2018 fiscal years contained 52 weeks and ended December 28, 2019 and December 29, 2018, respectively.

The Company faces various risks related to health epidemics, pandemics and similar outbreaks, including the global outbreak of COVID-19. The current COVID-19 pandemic has had an impact on markets the Company serves, its operations and, as a result, the financial results for the year and the Company's near-term outlook. The Company cannot at this time predict the impact of the COVID-19 pandemic on its business or economic conditions as a whole, but it could have a material adverse effect on the business, financial position, results of operations and/or cash flows.

The Consolidated Financial Statements include the accounts and operations of Helios Technologies and its direct subsidiaries. All significant intercompany accounts and transactions are eliminated in consolidation.

Use of Estimates

The preparation of financial statements in conformity with accounting principles generally accepted in the United States of America requires management to make estimates and assumptions that affect the reported amounts of assets and liabilities and disclosure of contingent assets and liabilities at the date of the financial statements and the reported amounts of revenues and expenses during the reporting period. Actual results could differ from those estimates.



Foreign Currency Translation and Transactions

The financial statements of foreign subsidiaries are translated into U.S. dollars using period-end exchange rates for assets and liabilities and average exchange rates for operating results. Unrealized translation gains and losses are included in accumulated other comprehensive income (loss) ("AOCI") in shareholders' equity. When a transaction is denominated in a currency other than the subsidiary's functional currency, the Company recognizes a transaction gain or loss in foreign currency transaction (gain) loss, net.

Business Combinations

Business combinations are accounted for under the acquisition method of accounting, which requires recognition separately from goodwill, the assets acquired and the liabilities assumed at their acquisition date fair values. While best estimates and assumptions are used to accurately value assets acquired and liabilities assumed at the acquisition date as well as contingent consideration, when applicable, the estimates are inherently uncertain and subject to refinement. As a result, during the measurement period, which may be up to one year from the acquisition date, adjustments that are based on new information obtained about facts and circumstances that existed as of the acquisition date are recorded to the assets acquired and liabilities assumed with the corresponding offset to goodwill. Upon the conclusion of the measurement period or final determination of the values of assets acquired or liabilities assumed, whichever comes first, any subsequent adjustments are recognized in the Consolidated Statements of Operations.

Fair Value Measurements

The Company applies fair value accounting guidelines for all financial assets and liabilities and non-financial assets and liabilities that are recognized or disclosed at fair value in the financial statements on a recurring basis (at least annually). Under these guidelines, fair value is defined as the price that would be received for the sale of an asset or paid to transfer a liability (i.e., an exit price) in an orderly transaction between market participants at the measurement date. The guidance establishes a three-tier fair value hierarchy that prioritizes the inputs used in measuring fair value as follows:

Level 1 - Quoted prices in active markets for identical assets or liabilities.

Level 2 - Observable inputs other than quoted prices included in Level 1, such as quoted prices for similar assets or liabilities in active markets or quoted prices for identical assets or liabilities in inactive markets.

Level 3 - Unobservable inputs that are supported by little, infrequent, or no market activity and reflect the Company's own assumptions about inputs used in pricing the asset or liability.

The fair value hierarchy also requires an entity to maximize the use of observable inputs and minimize the use of unobservable inputs when measuring fair value.

The fair value of the Company's cash and cash equivalents, accounts receivable, other current assets, accounts payable, accrued expenses and other liabilities approximate their carrying value, due to their short-term nature. Contingent consideration and newly acquired intangible assets are measured at fair value using level 3 inputs. The Company utilizes risk-adjusted probability analysis to estimate the fair value of contingent consideration arrangements. Forward foreign exchange contracts are measured at fair value based on quoted foreign exchange forward rates at the reporting dates. The fair value of interest rate swap contracts is based on the expected cash flows over the life of the trade. Expected cash flows are determined by evaluating transactions with a pricing model using a specific market environment. The values are estimated using the closing and mid-market market rate/price environment as of the end of the period. See Note 4 for detail on the level of inputs used in determining the fair value of assets and liabilities.

Cash and Cash Equivalents

The Company considers all highly liquid investments purchased with an original maturity of three months or less to be cash equivalents. Cash and cash equivalents are maintained at financial institutions and, at times, balances may exceed federally insured limits. The Company has never experienced any losses related to these balances.

Accounts Receivable, net

Accounts receivable are stated at amounts owed by customers, net of an allowance for estimated credit losses. The allowance for estimated credit losses is based on management's assessment of amounts which may become uncollectible in the future and is estimated from a review of historical experience and specific identification of those accounts that are significantly in arrears. Account balances are charged against the allowance when it is probable the receivable will not be recovered. See the Consolidated Balance Sheets for the allowance amounts.

Inventories, net

Inventories are valued at the lower of cost and net realizable value, on a first-in, first-out basis. On an ongoing basis, component parts found to be obsolete through design or process changes are disposed of and charged to material cost. The Company reviews on-hand balances of products and component parts against specific criteria. Products and component parts without usage or that have excess quantities on hand are evaluated. An inventory reserve is then established for the appropriate inventory value of those products and component parts deemed to be obsolete or slow moving. See Note 5 for inventory reserve amounts.

Property, Plant and Equipment, net

Property, plant and equipment is stated at cost. Expenditures for repairs and improvements that significantly add to the productive capacity or extend the useful life of an asset are capitalized. Repairs and maintenance are expensed as incurred. Depreciation is computed using the straight-line method over the following useful lives:

	Years
Machinery and equipment	2 - 14
Office furniture and equipment	2 - 14
Buildings	25 - 40
Building and land improvements	7 - 40
Leasehold improvements	3-6

Gains or losses on the retirement, sale, or disposal of property, plant, and equipment are reflected in the Consolidated Statement of Operations in the period in which the assets are taken out of service.

Leases

In February 2016, the FASB issued ASU 2016-02, *Leases*. ASU 2016-02 requires an entity to recognize both assets and liabilities arising from financing and operating leases, along with additional qualitative and quantitative disclosures. The Company adopted the standard for the fiscal year beginning December 30, 2018, using the effective date method which required a cumulative-effect adjustment to be recorded to the opening balance of retained earnings. Under the effective date method, financial results reported in periods prior to fiscal year 2019 are unchanged. The Company also elected the package of practical expedients, which among other things, does not require reassessment of lease classification. As of the adoption date, the Company recorded right-of-use ("ROU") assets and lease liabilities of approximately \$13,900 to the balance sheet and a cumulative-effect adjustment of \$ 134 was recognized in retained earnings.

The Company determines whether an arrangement is a lease at its inception. Operating lease ROU assets represent the Company's right to use an underlying asset for the lease term and are presented in Property, plant and equipment in the Consolidated Balance Sheets. Operating lease liabilities represent the Company's obligation to make lease payments arising from the leases and are presented in Other accrued expenses and current liabilities and Other noncurrent liabilities in the Consolidated Balance Sheets. ROU assets and lease liabilities are recognized at the lease commencement date based on the estimated present value of lease payments over the lease term.

The Company utilizes an estimated incremental borrowing rate, which is derived from information available at the lease commencement date, in determining the present value of lease payments. The Company considers its existing credit facilities when calculating the incremental borrowing rate.

Lease terms include options to extend the lease when it is reasonably certain that the Company will exercise the option. Leases with a term of 12 months or less are not recorded on the balance sheet. See Note 7 for additional disclosures related to leases.

Goodwill and Other Intangible Assets

Goodwill, which represents the excess of the purchase price of an acquisition over the fair value of the net assets acquired, is carried at cost. Goodwill is tested for impairment annually, in the third and fourth quarters, or more frequently if events or circumstances indicate a reduction in the fair value below the carrying value. As part of the impairment test, the Company has the option to first assess qualitative factors to determine whether the existence of events or circumstances leads to a determination that it is more likely than not that the fair value of a reporting unit is less than its carrying amount. If after this optional qualitative assessment, the Company determines that impairment is more likely than not, then the Company performs the quantitative impairment test. The carrying value of assets is calculated at the reporting unit level. An impairment loss is recorded to the extent that the carrying value of the reporting unit exceeds its fair value, with the impairment loss limited to the amount of goodwill allocated to the reporting unit.

During the first quarter of 2020, the Company determined that based on current economic conditions and potential future impacts from the COVID-19 pandemic, it was more likely than not that the fair value of its Faster reporting unit was less than its carrying value. Upon completion of the interim impairment testing, the Company determined that the carrying value of goodwill was impaired. In the third and fourth quarters of 2020, the Company completed its annual goodwill impairment testing and determined that the remaining carrying amount of goodwill was not impaired. See Note 8 for discussion of interim impairment testing and goodwill amounts.

Other intangible assets with definite lives consist primarily of technology, customer relationships, trade names and brands, a favorable supply agreement and sales order backlog, and are amortized over their respective estimated useful lives, ranging from less than one to twenty-six years.

Impairment of Long-Lived Assets

Long-lived assets, such as property and equipment, and purchased intangibles subject to amortization, are reviewed for impairment whenever events or changes in circumstances indicate that the carrying amount of an asset may not be recoverable. Recoverability of the asset is measured by comparison of its carrying amount to future net cash flows the asset is expected to generate. If such assets are considered impaired, the impairment to be recognized is measured as the amount by which the carrying amount of the asset exceeds its fair value. For the year ended January 2, 2021, there were no impairments recorded based on our analysis.

Revenue Recognition

Revenue recognition is evaluated through the following five steps: 1) identification of the contracts with customers; 2) identification of the performance obligations in the contract; 3) determination of the transaction price; 4) allocation of the transaction price to the performance obligations in the contract; and 5) recognition of revenue as or when performance obligations are satisfied.



The Company disaggregates revenue by reporting segment as well as by geographic destination of the sale. See disaggregated revenue balances in Note 1 6, Segment Reporting. These categories depict how the nature, amount, timing and uncertainty of revenue and cash flows are affected by economic factors.

Revenue from Product Sales

The significant majority of the Company's contracts with its customers are for standard product sales under standard ship and bill arrangements. The contracts are generally accounted for as having a single performance obligation for the manufacture of product, which is considered the only distinct promise in the contract, and are short term in nature, typically completed within one quarter and not exceeding one year in duration. The transaction price is agreed upon in the contract. Revenue is recognized upon satisfaction of the performance obligation, which is typically at a point in time when control is transferred to the customer. Typically, control is transferred upon shipment to the customer but can also occur upon delivery to the customer, depending on contract terms. Revenue recognition can also occur over time for these contracts when the following criteria are met: the Company has no alternative use for the product; and the Company has an enforceable right to payment (including a reasonable margin) for performance completed to date.

Revenue is recognized in an amount that reflects the consideration the Company expects to be entitled to in exchange for the goods. Consideration for product sales is primarily fixed in nature with insignificant amounts recognized for sales discounts, rebates and product returns. The Company's estimates for sales discounts, rebates and product returns reduce revenue recognized at the time of the sale.

Revenue from Services

The Company generates revenue from various services provided to customers including system design, maintenance, repairs, installation and commissioning and various other services. This is not a significant revenue stream for the Company, as it represents less than 5% of total revenue. Service contracts are typically completed within one quarter and do not exceed one year in duration. These contracts are generally accounted for as having a single distinct performance obligation for the performance of the service. The transaction price is agreed upon in the contract and can be based on a fixed amount or on a time and material arrangement. Revenue is recognized over time for service contracts as the customer receives and consumes the benefits as the Company performs. The method of over time recognition considers total costs incurred to date and the applicable margin on the total expected efforts to complete the performance obligation.

Contract Assets & Liabilities

Contract assets are recognized when the Company has a conditional right to consideration for performance completed on contracts. Contract asset balances totaled \$2,776 and \$2,796 at January 2, 2021 and December 28, 2019, respectively and are presented in Other current assets in the Consolidated Balance Sheets. Accounts receivable balances represent unconditional rights to consideration from customers and are presented separate from contract assets in the Consolidated Balance Sheets.

Contract liabilities are recognized when payment is received from customers prior to satisfying the underlying performance obligation. Contract liabilities totaled \$4,208 and \$353 at January 2, 2021 and December 28, 2019, respectively, and are presented in Other accrued expenses and current liabilities in the Consolidated Balance Sheets.

Other Revenue Recognition Considerations

Contracts do not have significant financing components and payment terms do not exceed one year from the date of the sale. The Company does not incur significant credit losses from contracts with customers.

The Company applies the practical expedient as permitted by the Financial Accounting Standards Board, which allows the omission of certain disclosures related to remaining performance obligations, as contract duration does not exceed one year.



The Company's warranties provide assurance that products will function as intended. Estimated costs of product warranties are recognized at the time of the sale. The estimates are based upon current and historical warranty trends and other related information known to the Company.

The Company treats shipping and handling activities that occur after control of the product transfers as fulfillment activities, and therefore, does not account for shipping and handling costs as a separate performance obligation. Shipping and handling costs billed to customers are recorded in revenue. Shipping costs incurred by the Company are recorded in cost of goods sold.

Derivative Instruments and Hedging Activities

All derivative instruments are recorded gross on the Consolidated Balance Sheets at their respective fair values. The accounting for changes in the fair value of a derivative instrument depends on the intended use of the derivative, whether the Company has elected to designate a derivative in a hedging relationship and apply hedge accounting and whether the hedging relationship has satisfied the criteria necessary to apply hedge accounting. Derivatives designated and qualifying as a hedge of the exposure to variability in expected future cash flows, or other types of forecasted transactions, are considered cash flow hedges. For derivative instruments that are designated and qualify as a cash flow hedge, the effective portion of the gain or loss on the derivative instrument is initially reported as a component of AOCI and is subsequently reclassified into the line item within the Consolidated Statements of Operations in which the hedged items are recorded in the same period in which the hedged item affects earnings.

The Company enters into foreign exchange currency contracts that are not designated as hedging instruments for accounting purposes. Changes in the fair value of foreign exchange currency contracts not designated as hedging instruments are recognized in earnings. Derivative financial instruments are utilized as risk management tools and are not used for trading or speculative purposes.

The Company utilizes foreign currency denominated debt to hedge currency exposure in foreign operations. The Company designates certain foreign currency denominated debt as hedges of net investments in foreign operations, which reduces the Company's exposure to changes in currency exchange rates on investments in non-U.S. subsidiaries. Gains and losses on net investments in non-U.S. operations are economically offset by losses and gains on foreign currency borrowings. The change in the U.S. dollar value of foreign currency denominated debt is recorded in Foreign currency translation adjustments, a component of AOCI.

Research and Development

The Company conducts research and development R&D to create new products and to make improvements to products currently in use. R&D costs are charged to expense as incurred and totaled \$15,557, \$15,163 and \$14,122 for the 2020, 2019 and 2018 fiscal years, respectively.

Restructuring Charges

During 2019, the Company incurred \$1,724 of early retirement and severance costs associated with an organizational restructure. The restructuring plan was initiated to improve the global cost structure of the business while aligning employee talent with the strategic operational goals of the Company. All actions from this restructuring plan have been completed.

Stock-Based Compensation

All share-based compensation cost is measured at the grant date, based on the fair value of the award, and is recognized as an expense in earnings over the requisite service period. For performance-based share awards, the Company recognizes expense when it is determined the performance criteria are probable of being met. The probability of vesting is reassessed at each reporting date and compensation cost is adjusted using a cumulative catch up adjustment. Forfeitures are recognized in compensation cost when they occur. Benefits or deficiencies of tax deductions in excess of recognized compensation costs are reported within operating cash flows.

Income Taxes

The Company's income tax policy provides for a balance sheet approach under which deferred income taxes are provided for based upon enacted tax laws and rates applicable to the periods in which the taxes become payable. These differences result from items reported differently for financial reporting and income tax purposes, primarily depreciation, accrued expenses and reserves. If necessary, the measurement of deferred tax assets is reduced by the amount of any tax benefits that are not expected to be realized based on available evidence.

The Company reports a liability for unrecognized tax benefits resulting from uncertain tax positions taken or expected to be taken in a tax return. The Company recognizes potential interest and penalties related to its unrecognized tax benefits in income tax expense.

The Company accounts for Global Intangible Low-Taxed Income ("GILTI") as a current-period expense when incurred.

Capitalized Software Development Costs

The Company sells certain products that contain embedded software that is integral to the functionality of the products. Internal and external costs incurred for developing this software are charged to expense until technological feasibility has been established, at which point the development costs are capitalized. Capitalized software development costs primarily include payroll, benefits and other headcount related expenses. Once the products are available for general release to customers, no additional costs are capitalized.

Earnings Per Share

The following table presents the computation of basic and diluted earnings per common share (in thousands except per share data):

	January 2, 2021		December 28, 2019	 December 29, 2018	
Net income	\$ 14,218	\$	60,268	\$ 46,730	
Basic and diluted weighted average shares outstanding	32,088		32,015	31,309	
Basic and diluted net income per common share	\$ 0.44	\$	1.88	\$ 1.49	

Reclassifications

Certain reclassifications have been made to the prior period Consolidated Financial Statements to conform to the current year presentation.

Recently Adopted Accounting Standards

In January 2017, the FASB issued ASU 2017-04, *Intangibles – Goodwill and Other: Simplifying the Test for Goodwill Impairment*. ASU 2017-04 eliminates the second step in the goodwill impairment test, which requires an entity to determine the implied fair value of the reporting unit's goodwill. Instead, an entity should recognize an impairment loss if the carrying value of the net assets assigned to the reporting unit exceeds the fair value of the reporting unit, with the impairment loss not to exceed the amount of goodwill allocated to the reporting unit. The Company adopted the standard for the fiscal year beginning December 29, 2019, and conducted its impairment testing accordingly.

In June 2016, the FASB issued ASU 2016-13, *Financial Instruments-Credit Losses*. The standard replaces the incurred loss model with the current expected credit loss ("CECL") model to estimate credit losses for financial assets measured at amortized cost and certain off-balance sheet credit exposures. The CECL model requires a Company to estimate credit losses expected over the life of the financial assets based on historical experience, current conditions and reasonable and supportable forecasts. The Company adopted the standard for the fiscal year beginning December 29, 2019. Adoption of the standard did not have a material impact on the Consolidated Financial Statements.

Recently Issued Accounting Standards

In December 2019, the FASB issued ASU 2019-12, *Income Taxes (Topic 740): Simplifying the Accounting for Income Taxes.* This update simplifies accounting for income taxes by eliminating some exceptions to the general approach in ASC 740, Income Taxes, related to intraperiod tax allocation, the methodology for calculating income tax in an interim period and the recognition of deferred tax liabilities for outside basis differences. This update is effective for fiscal years, and interim periods within those fiscal years, beginning after December 15, 2020, with early adoption permitted. The amendments in this update should be applied on either retrospective basis, modified retrospective basis or prospectively, depending on the provision within the amendment. The Company does not expect the adoption of this guidance to have a material impact on its Consolidated Financial Statements.

3. BUSINESS ACQUISITION

Acquisition of Balboa Water Group

On November 6, 2020, the Company completed the acquisition of Balboa Water Group, LLC ("Balboa"), an innovative market leader of electronic controls for the health and wellness industry with proprietary and patented technology that enables end-to-end electronic control systems for therapy bath and spas. Pursuant to the Agreement and Plan of Merger (the "Purchase Agreement"), the Company acquired all of the outstanding equity interests of BWG Holdings I Corp., the owner of 100% of the share capital of Balboa. The acquisition was completed for cash consideration totaling \$223,158 and was financed with cash on hand and borrowings on the Company's credit facility.

The acquisition enables Helios to enter new and adjacent, high growth markets with a robust complementary product portfolio and diversifies Helios's end markets, customers and product offerings while enhancing scale, addressable market and innovation in electronic control systems. The results of Balboa's operations are reported in the Company's Electronics segment and have been included in the Consolidated Financial Statements since the acquisition date.



The Purchase Agreement allows for future payments to the sellers for certain tax benefits realized, related to the pre-acquisition period, through tax periods ending on or before December 31, 2023. The estimated fair value of the contingent liability was determined to be \$1,919, as of the acquisition date.

The fair value of total purchase consideration consisted of the following:

Cash	\$ 223,158
Post closing adjustment receivable, net	(431)
Acquisition date fair value of contingent consideration	1,919
Total purchase consideration	224,646
Less: cash acquired	(6,129)
Total purchase consideration, net of cash acquired	\$ 218,517

The purchase price was allocated to tangible and intangible assets acquired and liabilities assumed based on their estimated fair values. The fair value of identifiable intangible assets acquired was based on estimates and assumptions made by management at the time of the acquisition. As additional information becomes available, as of the acquisition date, management will finalize its analysis of the estimated fair value of the identified intangible assets and tax related items. As management completes its evaluation, the preliminary purchase price allocation may be revised during the remainder of the measurement period (which will not exceed 12 months from the acquisition date). Any such revisions or changes to the fair values of the tangible and intangible assets acquired and liabilities assumed may be material.

The preliminary allocation of the total purchase price, net of cash acquired, is as follows:

Accounts receivable	\$ 28,328
Inventories	24,807
Property, plant and equipment	12,562
Goodwill	76,031
Intangible assets	128,000
Other assets	12,233
Total assets acquired	281,961
Accounts payable	17,840
Other accrued expenses and current liabilities	11,219
Deferred income taxes	23,823
Other noncurrent liabilities	10,562
Total liabilities assumed	63,444
Fair value of net assets acquired	\$ 218,517

Goodwill is primarily attributable to Balboa's assembled workforce and anticipated synergies and economies of scale expected from the operations of the combined company. The synergies included certain cost savings, operating efficiencies, access to key end markets, and strategic benefits to be achieved as a result of the acquisition. Goodwill of \$6,436 is expected to be deductible for tax purposes.

Transaction costs of \$6,644 incurred in connection with the acquisition are included in selling, engineering and administrative expenses in the Consolidated Statement of Operations for the year ended January 2, 2021.

Net sales and loss before income taxes of Balboa included in the Consolidated Statement of Operations for the period from acquisition date through January 2, 2021 totaled \$26,057 and \$1,547, respectively. Included in Balboa's loss for the period are \$1,874 of charges related to the purchase accounting effects of inventory step up to fair value and \$4,041 of amortization of acquisition related intangible assets.

The preliminary fair value of identified intangible assets and their respective useful lives are as follows:

			Weighted-
			Average
			Amortization
	Fair	Value	Periods (Yrs)
Trade name	\$	22,000	18
Technology		13,000	8
Customer relationships		85,000	25
Sales order backlog		8,000	0.5
Identified intangible assets	\$	128,000	21

Unaudited Pro Forma Information

The following unaudited pro forma financial information presents combined results of operations for each of the periods presented, as if Balboa had been acquired as of the beginning of 2019.

The pro forma information includes adjustments to amortization and depreciation for intangible assets and property, plant, and equipment and interest expense to reflect the borrowings of the combined entity. Non-recurring pro forma adjustments directly attributable to the Balboa acquisition included in the pro forma information presented below include the purchase accounting effect of inventory step up to fair value of \$1,874, transaction costs for both entities totaling \$7,239, other acquisition related costs of Balboa in 2019 of \$1,683, other non-recurring costs of Balboa incurred in 2019 of \$1,471 and amortization of sales order backlog intangible asset totaling \$8,000.

The pro forma information does not reflect any operating efficiencies or potential cost savings that may result from the acquisitions. Accordingly, the pro forma information is for illustrative purposes only and is not intended to present or be indicative of the actual results of operations of the combined company that may have been achieved had the acquisition actually occurred at the beginning of 2019, nor is it intended to represent or be indicative of future results of operations of the combined business. Consequently, actual results will differ from the unaudited pro forma information presented below:

	 Fiscal Year			
	2020		2019	
Net sales	\$ 638,288	\$	667,524	
Net income	30,332		54,487	
Basic and diluted net income per common share	0.95		1.70	

4. FAIR VALUE OF FINANCIAL INSTRUMENTS

The following tables provide information regarding the Company's assets and liabilities measured at fair value on a recurring basis at January 2, 2021 and December 28, 2019.

	January 2, 2021						
	Total		Quoted Market Prices (Level 1)		Significant Other Observable Inputs (Level 2)		Significant Unobservable Inputs (Level 3)
Assets							
Forward foreign exchange contracts	\$ 211	\$	_	\$	211	\$	_
Total	\$ 211	\$	_	\$	211	\$	—
Liabilities							
Interest rate swap contract	\$ 7,679	\$	_	\$	7,679	\$	_
Forward foreign exchange contracts	1,551		_		1,551		_
Contingent consideration	1,919						1,919
Total	\$ 11,149	\$	_	\$	9,230	\$	1,919

December 28, 2019							
	Total		Quoted Market Prices (Level 1)		Significant Other Observable Inputs (Level 2)		Significant Unobservable Inputs (Level 3)
\$	815	\$	_	\$	815	\$	_
\$	815	\$	—	\$	815	\$	—
\$	5,792	\$	_	\$	5,792	\$	_
	219		—		219		—
	828						828
\$	6,839	\$		\$	6,011	\$	828
	<u>\$</u> \$ \$	\$ <u>815</u> \$815 \$5,792 219 828	\$ 815 \$ 815 \$ \$ \$ \$ \$ \$ \$ \$ \$ \$ \$ \$ \$ \$ \$ \$ \$ \$ \$	Total Quoted Market Prices (Level 1) \$ 815 \$ \$ 815 \$ \$ 5,792 \$ 219 828	Total Quoted Market Prices (Level 1) \$ 815 \$	Total Quoted Market Prices (Level 1) Significant Other Observable Inputs (Level 2) \$ 815 \$ \$ 815 \$ 815 \$ \$ 815 \$ 5,792 \$ \$ 5,792 219 \$ 219 828	Total Quoted Market Prices (Level 1) Significant Other Observable Inputs (Level 2) \$ 815 \$ — \$ 815 \$ \$ 815 \$ — \$ 815 \$ \$ 5,792 \$ — \$ 5,792 \$ 219 — 219 — 219 — 219 828 — — — — — —

A summary of changes in the estimated fair value of contingent consideration at January 2, 2021 and December 28, 2019 is as follows:

Balance at December 29, 2018	\$ 18,960
Change in estimated fair value	652
Payment on liability	(18,747)
Currency remeasurement	 (37)
Balance at December 28, 2019	\$ 828
Change in estimated fair value	 (47)
Contingent consideration incurred in connection with Balboa acquisition	1,919
Payment on liability	(830)
Currency remeasurement	49
Balance at January 2, 2021	\$ 1,919

During the years ended December 28, 2019, and January 2, 2021, the third and final payment to the sellers of Enovation Controls was made as well as the final payment to the sellers of Faster, respectively.

5. INVENTORIES

At January 2, 2021 and December 28, 2019, inventory consisted of the following:

	Janu	ary 2, 2021	December 28, 2019
Raw materials	\$	49,361 \$	34,340
Work in process		30,675	28,667
Finished goods		39,332	29,711
Provision for obsolete and slow moving inventory		(8,996)	(7,523)
Total	\$	110,372 \$	85,195

6. PROPERTY, PLANT, AND EQUIPMENT

At January 2, 2021 and December 28, 2019, property, plant and equipment consisted of the following:

	January 2, 2021		December 28, 2019
Machinery and equipment	\$	168,012	\$ 144,820
Office furniture and equipment		23,888	19,808
Buildings		57,854	54,979
Building and land improvements		15,440	15,377
Leasehold improvements		3,122	1,133
Land		13,930	 13,585
	\$	282,246	\$ 249,702
Less: Accumulated depreciation		(153,211)	(133,582)
Construction in progress		17,526	 17,424
	\$	146,561	\$ 133,544
Operating lease ROU assets		16,616	12,310
Total	\$	163,177	\$ 145,854

Depreciation expense for the years ended January 2, 2021, December 28, 2019, and December 29, 2018 totaled \$17,570, \$17,150, and \$16,452, respectively.

7. OPERATING LEASES

The Company leases machinery, equipment, vehicles, buildings and office space throughout its locations, that are classified as operating leases. Remaining terms on these leases range from less than one year to ten years. For the years ended January 2, 2021 and December 28, 2019, operating lease costs totaled \$ 4,119 and \$3,689, respectively.

Supplemental balance sheet information related to operating leases is as follows:

	Janua	January 2, 2021				
Right-of-use assets	\$	16,616	\$	12,310		
Lease liabilities:						
Current lease liabilities	\$	4,736	\$	3,155		
Non-current lease liabilities		12,728		9,312		
Total lease liabilities	\$	17,464	\$	12,467		
Weighted average remaining lease term (in years):		5.1				
Weighted average discount rate:		5.0 %				

Supplemental cash flow information related to leases is as follows:

		For the Year Ended					
	January 2	January 2, 2021 December 28, 20					
Cash paid for amounts included in the measurement of lease liabilities:							
Operating cash flows from operating leases	\$	4,077	\$	3,714			
Non-cash impact of new leases and lease modifications	\$	1,270	\$	1,834			

Maturities of lease liabilities are as follows:

2021	\$	5,487
2022		3,561
2023		3,228
2024	:	2,599
2025		2,003
Thereafter		2,920
Total lease payments	19	9,798
Less: Imputed interest		2,334)
Total lease obligations	11	7,464
Less: Current lease liabilities	(*	4,736)
Non-current lease liabilities	\$ 12	2,728

8. GOODWILL AND INTANGIBLE ASSETS

Goodwill

A summary of changes in goodwill by segment for the years ended January 2, 2021 and December 28, 2019 is as follows:

	 Hydraulics	 Electronics	 Total
Balance at December 29, 2018	\$ 276,758	\$ 106,373	\$ 383,131
Faster acquisition measurement period adjustment	(343)	—	(343)
Custom Fluidpower acquisition measurement period adjustment	1,205	—	1,205
Currency translation	(6,424)	—	(6,424)
Balance at December 28, 2019	\$ 271,196	\$ 106,373	\$ 377,569
Acquisition of Balboa	—	76,031	76,031
Impairment charge	(31,871)	—	(31,871)
Currency translation	21,804	—	21,804
Balance at January 2, 2021	\$ 261,129	\$ 182,404	\$ 443,533

During the first quarter of 2020, the global economy was significantly impacted by the COVID-19 pandemic. Given the economic impact, primarily in Europe, government-mandated facility closures and an unfavorable outlook for certain end markets, the Company concluded that this change in circumstances triggered the need to conduct an interim impairment review of its Faster reporting unit. The interim review was performed as of March 28, 2020. A recoverability test for the long-lived assets within the Faster reporting unit was performed first and resulted in the conclusion that the carrying value of the long-lived assets was fully recoverable. An interim quantitative impairment test for goodwill was then performed.

The fair value of the Faster reporting unit was determined based on a combination of income and market approach methodologies. The income approach utilized a discounted cash flow analysis, which estimates the present value of the projected free cash flows to be generated by the reporting unit. Principal assumptions used in the analysis include the Company's estimates of future revenue and terminal growth rates, margin assumptions and discount rates. While assumptions utilized are subject to a high degree of judgment and complexity, the Company made every effort to estimate future cash flows as accurately as possible, given the high degree of economic uncertainty that existed. The market approaches estimate fair value by comparing to guideline public companies and guideline transactions. Various valuation multiples of companies that are economically and operationally similar were used as data points for selecting multiples. The Company concluded that the estimated fair value of the Faster reporting unit was less than its carrying value, and as a result, recorded a non-cash, non-tax-deductible goodwill impairment charge of \$31,871. If the economic impact from the COVID-19 pandemic is more severe than anticipated, or if the economic recovery takes longer to materialize or does not materialize as strongly as anticipated, it could result in further goodwill impairment charges.

Intangibles Assets

At January 2, 2021 and December 28, 2019, intangible assets consisted of the following:

			January 2, 2021						December 28, 2019						
	Useful life (years)		Gross carrying amount				Accumulated amortization		Net carrying amount		Gross carrying amount		Accumulated amortization		et carrying amount
Definite-lived intangibles:															
Trade names and brands	10-20	\$	80,402	\$	(11,188)	\$	69,214	\$	56,032	\$	(7,658)	\$	48,374		
Non-compete agreements	5		950		(776)		174		950		(586)		364		
Technology	7 - 13		45,955		(12,368)		33,587		31,704		(8,661)		23,043		
Supply agreement	10		21,000		(8,575)		12,425		21,000		(6,475)		14,525		
Customer relationships	15 - 26		330,406		(31,431)		298,975		227,844		(19,499)		208,345		
Sales order backlog	0.5		8,000		(3,000)		5,000				_		_		
		\$	486,713	\$	(67,338)	\$	419,375	\$	337,530	\$	(42,879)	\$	294,651		

During 2019, the Company terminated its technology licensing agreement with Sturman Industries, Inc. A phase out of all digital logic valve ("DLV") related products was completed and no further sales of any related products or technologies will occur. The termination of the agreement resulted in the recognition of a loss on disposal of the related intangibles asset totaling \$2,713.

Amortization expense for the 2020, 2019 and 2018 fiscal years was approximately \$22,114, \$18,065 and \$23,262, respectively. Future estimated amortization expense is presented below.

Year:	
2021	\$ 29,955
2022	24,692
2023	24,633
2024	23,978
2025	23,909
Thereafter	292,208
Total	\$ 419,375

9. DERIVATIVE INSTRUMENTS & HEDGING ACTIVITIES

The Company addresses certain financial exposures through a controlled program of risk management that includes the use of derivative financial instruments. The Company enters into foreign currency forward contracts to reduce the effects of fluctuating foreign currency exchange rates. In addition, the Company enters into interest rate derivatives to manage the effects of interest rate movements on the Company's credit facilities.

For each derivative contract entered into where the Company looks to obtain hedge accounting treatment, the Company formally and contemporaneously documents all relationships between hedging instruments and hedged items, as well as its risk-management objective and strategy for undertaking the hedge transaction, the nature of the risk being hedged, how the hedging instruments' effectiveness in offsetting the hedged risk will be assessed prospectively and retrospectively. This process includes linking all derivatives to specific assets and liabilities on the balance sheet or to specific firm commitments or forecasted transactions. The Company also formally assesses, both at the inception of the hedges and on an ongoing basis, whether the derivatives that are used in hedging transactions are highly effective in offsetting changes in fair values or cash flows of hedged items. If it is determined that a derivative is not highly effective, or that it has ceased to be a highly effective hedge, the Company will discontinue hedge accounting with respect to that derivative prospectively.

The fair value of the Company's derivative financial instruments included in the Consolidated Balance Sheets is presented as follows:

		Asset	Derivatives				Liabil	ity Derivatives		
	Balance Sheet	Fair	Value (1)	Fa	ir Value (1)	Balance Sheet	Fair	r Value (1)	Fair	Value (1)
	Location	Janua	ry 2, 2021	Decer	nber 28, 2019	Location	Janu	ary 2, 2021	December 28, 2019	
Derivatives designated as hedging ins	struments:									
Interest rate swap contract	Other assets	\$	_	\$		Other non-current liabilities	\$	7,679	\$	5,792
Derivatives not designated as hedging	g instruments:									
Forward foreign exchange contracts	Other current assets		169		509	Other current liabilities		1,413		213
8 8						Other non-current				
Forward foreign exchange contracts	Other assets		42		306	liabilities		138		6
Total derivatives		\$	211	\$	815		\$	9,230	\$	6,011
(1) See Note 4 for information regarding	g the inputs used in de	etermining	the fair value	of derivat	ive assets and liab	ilities.				

The amount of gains and losses related to the Company's derivative financial instruments for the 2020 and 2019 years are presented as follows:

-	Amount of Gain or (Loss) Recognized in Other Comprehensive Income on Derivative (Effective Portion)				A	Amount of Gain or (Loss) Reclassified from Accumulated Other Comprehensive Income into Earnings (Effective Portion)				
		January 2, 2021	December 28, 2019	into Earnings (Effective Portion)		January 2, 2021	December 28, 2019			
Derivatives in cash flow hedg	ging r	elationships:								
Interest rate swap contract	\$	(1,887)\$	(3,482)	Interest expense, net	\$	(3,712)\$	(1,110)			

Interest expense presented in the Consolidated Statements of Operations, in which the effects of cash flow hedges are recorded, totaled \$ 13,286 and \$15,387 for the years ended January 2, 2021 and December 28, 2019, respectively.

	Amount of Gain or (in Earnings on	Location of Gain or (Loss) Recognized		
	January 2, 2021	December 28, 2019		in Earnings on Derivatives
Derivatives not designated as hedging instruments:				
Forward foreign exchange contracts	\$ (5,458) \$	\$	2,863	Foreign currency transaction gain loss, net

Interest Rate Swap Contract

Helios primarily utilizes variable-rate debt, which exposes the Company to variability in interest payments. The Company enters into various types of derivative instruments to manage fluctuations in cash flows resulting from interest rate risk attributable to changes in the benchmark interest rates.

The Company assesses interest rate cash flow risk by continually identifying and monitoring changes in interest rate exposures that may adversely impact expected future cash flows and by evaluating hedging opportunities.

The Company maintains risk management control systems to monitor interest rate cash flow risk attributable to both the Company's outstanding and forecasted debt obligations as well as the Company's offsetting hedge positions. The risk management control systems involve the use of analytical techniques to estimate the expected impact of changes in interest rates on the Company's future cash flows.

The Company has entered into interest rate swap transactions to hedge the variable interest rate payments on its credit facilities. In connection with the transactions, the Company pays interest based upon a fixed rate as agreed upon with the respective counterparties and receives variable rate interest payments based on the one-month LIBOR. The interest rate swaps have an aggregate notional amount of \$195,000, with periodic decreases, have been designated as hedging instruments and are accounted for as cash flow hedges. The interest rate swaps are scheduled to expire in April 2023, and October 2025. The contracts are settled with the respective counterparties on a net basis at each settlement date. Assuming LIBOR rates consistent with year-end, the estimated losses included in AOCI at January 2, 2021, that are expected to be reclassified into earnings during the 2021 fiscal year total \$3,978.

Forward Foreign Exchange Contracts

The Company has entered into forward contracts to economically hedge translational and transactional exposure associated with various business units whose local currency differs from the Company's reporting currency. The Company's forward contracts are not designated as hedging instruments for accounting purposes.

At January 2, 2021, the Company had twelve forward foreign exchange contracts with an aggregate notional value of \in 51,798, maturing at various dates through July 2022.

<u>Net Investment Hedge</u>

The Company utilizes foreign currency denominated debt to hedge currency exposure in foreign operations. The Company has designated \notin 90,000 of borrowings on the revolving credit facility as a net investment hedge of a portion of the Company's European operations. The carrying value of the euro denominated debt totaled \$109,909 as of January 2, 2021 and is included in the Revolving line of credit line item in the Consolidated Balance Sheets. The loss on the net investment hedge recorded in AOCI as part of the currency translation adjustment was \$7,246, net of tax, for the year ended January 2, 2021. A loss of \$164, associated with the net investment hedge, was reclassified from AOCI into income for the year ended January 2, 2021.

10. CREDIT FACILITIES

Total long-term non-revolving debt consists of the following:

	Maturity Date	January 2, 2021	December	28, 2019
Long-term non-revolving debt:				
Term loan credit facility with PNC Bank	10/28/2025	\$ 200,000	\$	91,250
Term loan credit facility with Intesa Sanpaolo S.p.A.	12/23/2021	6,106		
Term loan credit facility with Citibank	11/22/2023	400		—
Other long-term debt	Various	 264		1,238
Total long-term non-revolving debt		206,770		92,488
Less: current portion of long-term non-revolving debt		16,229		7,623
Less: unamortized debt issuance costs		 609		803
Total long-term non-revolving debt, net		\$ 189,932	\$	84,062

Information on the Company's revolving credit facilities is as follows:

		 Balance				Available credit			
	Maturity Date	 January 2, 2021		December 28, 2019		January 2, 2021		December 28, 2019	
Revolving line of credit with PNC Bank	10/28/2025	\$ 255,909	\$	208,708	\$	144,045	\$	191,292	
Revolving line of credit with Citibank	11/18/2021	\$ 315	\$	_	\$	1,982	\$	—	

Future maturities of total debt are as follows:

Year:	
2021	\$ 16,670
2022 2023 2024	15,274
2023	15,141
2024	20,000
2025 Total	395,909
Total	\$ 462,994

Term Loan and Line of Credit with PNC Bank

On October 28, 2020, the Company amended and restated its credit agreement with PNC Bank, National Association, as administrative agent, and the lenders party thereto. The amendment increased the term loan credit facility to an aggregate principle amount of \$200,000 and revised the accordion feature to permit the increase of the amended and restated facility by up to an additional \$300,000. The aggregate maximum borrowing amount on the revolving line of credit remained unchanged at \$400,000. Borrowings under the line of credit bear interest at defined rates plus an applicable margin based on the Company's leverage ratio.

The credit agreement requires the Company to comply with a number of restrictive covenants, including limitations on the Company's ability to incur indebtedness; create or maintain liens on its property or assets; make investments, loans and advances; repurchase shares of its common stock; engage in acquisitions, mergers, joint ventures, consolidation and asset sales; and pay dividends and distributions. The Company (together with its subsidiaries) is also required to comply with certain financial tests, including a minimum interest coverage ratio (as defined therein) of 3.0 to 1.0 and a maximum leverage ratio of 3.75 to 1.0. As of January 2, 2021, the Company was in compliance with all covenants related to the credit agreement.

The credit facility is guaranteed by the Company's U.S. domestic subsidiaries and requires any future U.S. domestic subsidiaries to join as guarantors. In addition, the credit facility is required to be secured by substantially all of the assets of the Company and its current and future U.S. domestic subsidiaries of the Company.

To hedge currency exposure in foreign operations, \notin 90,000 of the borrowings on the line of credit are denominated in euros. The borrowings have been designated as a net investment hedge, see additional information in Note 9.

The effective interest rate on the credit agreement at January 2, 2021, was 2.96%. Interest expense recognized on the credit agreement during the years ended January 2, 2021, December 28, 2019 and December 29, 2018 was \$9,500, \$14,149 and \$12,799, respectively.

Term Loan with Intesa Sanpaolo S.p.A.

On June 23, 2020, the Company entered into an agreement with Intesa Sanpaolo S.p.A. that provided an unsecured term loan of \notin 5,000. The facility bears interest at 1.25%. Repayment of the facility begins in January 2021 and is due in 12 monthly installments. The loan bears a guarantee from SACE S.p.A. – the Italian export public credit agency operating in the insurance and financial services sectors – pursuant to the Law Decree No. 23 of April 8, 2020, converted (with amendments) into Law No. 40 of June 5, 2020.

Term Loan and Line of Credit with Citibank

On May 18, 2020, the Company entered into an uncommitted fixed asset facility agreement (the "Fixed Asset Facility") and short-term revolving facility agreement (the "Working Capital Facility") with Citibank (China) Co., Ltd. Shanghai Branch, as lender.

Under the Fixed Asset Facility, the Company may, from time-to-time for a period of 180 days, borrow amounts on a secured basis up to a total of RMB 50,000. The proceeds of such loans may be used for purchases of certain equipment. Outstanding borrowings under the Fixed Asset Facility accrue interest at a rate equal to the National Interbank Funding Center 1-year loan prime rate plus 1.50%, to be repaid on a specified schedule with the final payment due in November 2023.

Under the Working Capital Facility, the Company may from time to time borrow amounts on an unsecured revolving facility of up to a total of RMB 15,000. Proceeds may only be used for expenditures related to production at the Company's facility located in Kunshan City, China. Outstanding borrowings under the Working Capital Facility accrue interest at a rate equal to the National Interbank Funding Center 1-year loan prime rate plus 0.50%. All outstanding balances will be due in November 2021.

As of the date of this filing, the Company was in compliance with all debt covenants related to the Fixed Asset Facility and Working Capital Facility.

Other Credit Facilities

The Company had a credit agreement with Shinhan Bank that provided a term loan of KRW 1,000,000. The loan matured in March 2020, at which time the balance was paid in full.

The Company's other long-term debt consists of auto loans payable to National Australia Bank. Interest is charged at various rates ranging from 4.5% to 5.1%. Principal and interest payments are due monthly. The loans mature at various dates through July 2023.

11. DIVIDENDS TO SHAREHOLDERS

The Company declared dividends of \$11,556, \$11,532, and \$11,444 to shareholders in 2020, 2019, and 2018, respectively.

The Company declared the following regular quarterly dividends to shareholders during 2020, 2019 and 2018. The dividends were declared to shareholders of record on the 5th day following the respective quarter end and paid on the 20th day of each month following the date of declaration.

	 2020		2019		2018
First quarter	\$ 0.09	\$	0.09	\$	0.09
Second quarter	0.09		0.09		0.09
Third quarter	0.09		0.09		0.09
Fourth quarter	0.09		0.09		0.09

12. INCOME TAXES

For financial reporting purposes, income before income taxes includes the following components:

	For the year ended							
Januar	January 2, 2021 December 28, 2019			December 29, 2018				
\$	30,619	\$	51,007	\$	44,693			
	(6,572)		24,300		11,702			
\$	24,047	\$	75,307	\$	56,395			
	Januar \$ \$	\$ 30,619 (6,572)	January 2, 2021 Decent \$ 30,619 \$ (6,572)	January 2, 2021 December 28, 2019 \$ 30,619 \$ 51,007 (6,572) 24,300	January 2, 2021 December 28, 2019 December 28, 2019 \$ 30,619 \$ 51,007 \$ (6,572) 24,300 \$			

The Company derives its pretax income based on the consolidated results of its legal entities. Products manufactured in the U.S. are sold worldwide and are the primary reason that pretax income in the U.S. is higher than foreign pretax income. The U.S. legal entities had third-party export sales of \$106,147, \$105,976, and \$98,876 for the 2020, 2019 and 2018 years, respectively. Foreign pretax income is impacted by the level of foreign manufacturing, sales at varying market levels, as well as direct sales to large OEM customers.

The components of the income tax provision (benefit) are as follows:

	For the year ended							
	January 2, 2021			December 28, 2019		December 29, 2018		
Current tax expense (benefit):								
United States	\$	3,251	\$	7,380	\$	4,229		
State and local		1,166		(388)		2,522		
Foreign		7,430		9,107		3,707		
Total current		11,847		16,099		10,458		
Deferred tax expense (benefit):								
United States		3,190		665		380		
State and local		(326)		58		110		
Foreign		(4,882)		(1,783)		(1,283)		
Total deferred		(2,018)		(1,060)		(793)		
Total income tax provision	\$	9,829	\$	15,039	\$	9,665		

On December 22, 2017, the Tax Cuts and Jobs Act of 2017 (the "Act") was signed into law making significant changes to the Internal Revenue Code. Changes include, but are not limited to, a corporate tax rate decrease from 35% to 21% effective for tax years beginning after December 31, 2017, the transition of U.S international taxation from a worldwide tax system to a territorial system, and a one-time transition tax on the mandatory deemed repatriation of cumulative foreign earnings as of December 31, 2017. As a result of the Act, the Company recorded in the 2017 year-end income tax provision \$459 of additional income tax expense, including a benefit of \$1,541 related to remeasurement of deferred tax assets and liabilities and \$ 2,000 of expense related to one-time transition tax on mandatory deemed repatriation of foreign earnings. Refinements to these items were made during 2018 for the purpose of 2017 tax return reporting, and provision-to-return adjustments have been recorded in the 2018 year-end provision to adjust the transition tax to \$630. The Company elected to pay the transition tax in full during the 2018 fiscal year.

As of January 2, 2021, the Company had approximately \$ 19,300 of undistributed earnings of its non-U.S. subsidiaries for which it has not provided for non-U.S. withholding taxes and state taxes because such earnings are intended to be reinvested in international operations.

In January 2018, the FASB released guidance on the accounting for tax on the global intangible low-taxed income ("GILTI") provisions of the Act. The GILTI provisions impose a tax on foreign income in excess of a deemed return on tangible assets of foreign corporations. The guidance indicates that either accounting for deferred taxes related to GILTI inclusions or treating any taxes on GILTI inclusions as a period cost are acceptable methods subject to an accounting policy election. The Company has elected to treat any taxes on GILTI inclusions as period costs.

The reconciliation between the effective income tax rate and the U.S. federal statutory rate is as follows:

	Jai	nuary 2, 2021	Dece	ember 28, 2019	Dece	mber 29, 2018
U.S. federal taxes at statutory rate	\$	5,057	\$	15,815	\$	11,843
Increase (decrease)						
986(c) FX gain/(loss)				(281)		—
Foreign withholding tax		326		_		_
Capitalized transaction costs		387		_		—
Foreign income taxed at different rate		1,363		1,446		1,292
FDII deduction		(1,265)		(1,790)		(2,195)
Changes in estimates related to prior years including foreign		(2,530)		_		(2,049)
Goodwill impairment		6,693		_		_
State and local taxes, net		595		(73)		1,462
Current year tax credits		(674)		(663)		(633)
Foreign deferred other true up				_		(810)
Change in reserve		(453)		957		578
Foreign patent box benefit				(1,213)		(937)
Increase in valuation allowance				116		526
Other		330		725		588
Income tax provision	\$	9,829	\$	15,039	\$	9,665

Deferred income tax assets and liabilities are provided to reflect the future tax consequences of differences between the tax basis of assets and liabilities and their reported amounts in the financial statements. The temporary differences that give rise to significant portions of the deferred tax assets and liabilities as of January 2, 2021, and December 28, 2019, are presented below:

	Janu	ary 2, 2021	December 28, 2019
Deferred tax assets:			
Foreign tax benefit of U.S. reserves	\$	5,086	\$ 3,691
Net operating losses		6,159	510
Inventory		2,495	1,824
Intangible assets and goodwill		675	2,518
Accrued expenses and other		5,485	2,883
Other comprehensive income			3,887
Total deferred tax assets		19,900	15,313
Less: Valuation allowance		(428)	(428)
Net deferred tax assets		19,472	14,885
Deferred tax liabilities:			
Depreciation		(7,493)	(6,495)
Intangible assets and goodwill		(82,126)	(51,834)
Other deferred tax liabilities		(1,564)	(43)
Other comprehensive income		(508)	
Total deferred tax liabilities		(91,691)	(58,372)
Net deferred tax liabilities	\$	(72,219)	\$ (43,487)

As of January 2, 2021, the Company has federal net operating loss ("NOL") carryforwards of approximately \$ 14,400, Oklahoma NOLs carryforwards of \$14,300 and California NOL carryforwards of \$33,400. The Oklahoma NOLs are expected to be fully utilized by 2024. The federal and California NOLs were generated by Balboa during pre-acquisition tax years 2011-2019 and are subject to a 20-year carryforward period. As a result of the acquisition, both the federal and the California NOLs are subject to various limitations under Internal Revenue Code ("IRC") Section 382. IRC Section 382 limits the use of NOLs to the extent there has been an ownership change of more than 50 percent. Additionally, California enacted legislation in June 2020 to suspend the usage of NOLs for tax years 2020, 2021, and 2022. Despite these limitations, the Company expects to fully utilize the federal NOLs by 2027 and the California NOLs by 2025 and thus has recorded a deferred tax asset of \$6,159 for all NOLs. Approximately \$2,685 of the expected NOL benefit is payable to the previous owners of Balboa. The payout is considered contingent consideration and has an estimated fair value of \$1,919 as of the acquisition date.

A valuation allowance to reduce the deferred tax assets reported is required if, based on the weight of the evidence, it is more likely than not that some portion or all of the deferred tax assets will not be realized. For the fiscal years ended 2020 and 2019 management has determined that no material valuation allowances were required.

The Company prescribes a recognition threshold and measurement attribute for an uncertain tax position taken or expected to be taken in a tax return.

The following is a roll-forward of the Company's unrecognized tax benefits:

Unrecognized tax benefits - December 30, 2017	\$ 4,542
Increases from positions taken during prior periods	372
Increases from positions taken during current period	2,036
Settled positions	_
Lapse of statute of limitations	 (837
Jnrecognized tax benefits - December 29, 2018	\$ 6,113
Increases from positions taken during prior periods	1,121
Increases from positions taken during current period	817
Settled positions	
Lapse of statute of limitations	
Unrecognized tax benefits - December 28, 2019	\$ 8,051
Increases from positions taken during prior periods	656
Increases from positions taken during current period	459
Current year acquisitions	3,170
Settled positions	(947
Lapse of statute of limitations	
Unrecognized tax benefits - January 2, 2021	\$ 11,389

At January 2, 2021, the Company had unrecognized tax benefits of \$11,389 including accrued interest. If recognized, \$1,842 of unrecognized tax benefits would reduce the effective tax rate in future periods. The Company recognizes interest and penalties related to income tax matters in income tax expense. Interest related to the unrecognized tax benefit has been recognized and included in income tax expense. Interest accrued as of January 2, 2021, is not considered material to the Company's Consolidated Financial Statements.

The Company remains subject to income tax examinations in the U.S. and various state and foreign jurisdictions for tax years 2009-2019. Although the Company is not currently under examination in most jurisdictions, limited transfer pricing disputes exist for years dating back to 2008. The Company believes it has adequately reserved for income taxes that could result from any audit adjustments. Although the timing of the resolution and/or closure of audits is highly uncertain, it is reasonably possible that the balance of gross unrecognized tax benefits could significantly change in the next 12 months.

13. STOCK-BASED COMPENSATION

Equity Incentive Plan

The Company's 2019 Equity Incentive Plan ("2019 Plan") and its predecessor equity plan provide for the grant of shares of restricted stock, restricted share units, stock options, stock appreciation rights, dividend or dividend equivalent rights, stock awards and other awards valued in whole or in part by reference to or otherwise based on the Company's common stock, to officers, employees and directors of the Company. As of January 2, 2021, 968,666 shares remained available to be issued through the 2019 Plan.

Restricted Stock and Restricted Stock Units

The Company grants restricted shares of common stock and restricted stock units ("RSUs") in connection with a long-term incentive plan. Awards with timebased vesting requirements primarily vest ratably over a three-year period. Awards with performance-based vesting requirements cliff vest after a three-year performance cycle and only after the achievement of certain performance criteria over that cycle. The number of shares ultimately issued for the performancebased units may vary from 0% to 200% of their target amount based on the achievement of defined performance targets.

Compensation expense recognized for restricted stock and RSUs totaled \$ 4,182, \$3,465 and \$2,728 for the years ended January 2, 2021, December 28, 2019 and December 29, 2018, respectively.

The following table summarizes restricted stock and RSU activity for the 2020 fiscal year:

	Number of shares / units (in thousands)	Weighted average grant-date fair value per share
Nonvested balance at December 28, 2019	203	\$ 42.73
Granted	186	36.83
Vested	(79)	43.60
Forfeited	(71)	41.78
Nonvested balance at January 2, 2021 (1)	239	\$ 38.95

(1) Includes 61,386 unvested performance-based RSUs.

The grant date fair value of restricted stock and RSUs granted during the 2020, 2019 and 2018 fiscal years totaled \$ 6,843, \$5,079 and \$5,947, respectively.

The Company had \$5,444 of total unrecognized compensation cost related to the restricted stock and RSU awards as of January 2, 2021. That cost is expected to be recognized over a weighted average period of 1.7 years.

Stock Options

The following table summarizes stock options the Company has granted to its officers (in thousands, except per share data):

				January 2, 2021	
	Options	Option Exercise	Options	Options	Options
Date of Grant	Granted	 (Strike) Price	Forfeited	Outstanding	Exercisable
February 28, 2020	18	\$ 39.75	10	9	_
July 1, 2020	5	35.04		5	_
Total	23		10	14	_

The exercise prices per share are equal to the market price of Helios stock on the respective grant dates. The options vest ratable over a three-year period and have a 10-year expiration. The grant date fair value of the options was estimated using a Black Scholes valuation model. At January 2, 2021, the Company had \$133 of unrecognized compensation cost related to the options which is expected to be recognized over a weighted average period of 2.3 years.

Employee Stock Purchase Plans

The Company maintains an Employee Stock Purchase Plan ("ESPP") in which U.S. employees are eligible to participate. Employees who choose to participate are granted an opportunity to purchase common stock at 85 percent of market value on the first or last day of the quarterly purchase period, whichever is lower. Employees in the United Kingdom ("UK"), under a separate plan, are granted an opportunity to purchase the Company's common stock at market value, on the first or last day of the quarterly purchase period, whichever is lower, with the Company issuing one additional free share of common stock for each six shares purchased by the employee under the plan. The ESPP authorizes the issuance, and the purchase by employees, of up to 1,096,875 shares of common stock at through payroll deductions. No U.S. employee is allowed to buy more than \$25 of common stock in any year, based on the market value of the common stock at the beginning of the purchase period, and no UK employee is allowed to buy more than the lesser of £1.5 or 10% of his or her annual salary in any year.

Employees purchased 43,574 shares at a weighted average price of \$ 30.86, and 49,195 shares at a weighted average price of \$ 33.55, under the ESPP and UK Plan during the years ended January 2, 2021 and December 28, 2019, respectively. The Company recognized \$431, \$551 and \$324 of compensation expense during the years ended January 2, 2021, December 28, 2019 and December 29, 2018, respectively. At January 2, 2021, 411,629 shares remained available to be issued through the ESPP and the U.K. plan.

Nonemployee Director Fees Plan

In March 2012, the Board of Directors adopted the Sun Hydraulics Corporation 2012 Nonemployee Director Fees Plan (the "2012 Directors Plan"), which was approved by the shareholders of the Company at its 2012 annual meeting. Under the 2012 Directors Plan, Nonemployee Directors are compensated for their Board service solely in shares of common stock. In February 2015, the Board adopted amendments to the 2012 Directors Plan, which revised the compensation for Nonemployee Directors. Each Nonemployee Director receives an annual retainer of 2,000 shares of Common Stock. The Chairman's retainer is twice that of a regular director, and the retainer for the chairs of each Board Committee is 150% that of a regular director. In addition, each Nonemployee Director receives 250 shares of Common Stock for attendance at each Board meeting and each meeting of each committee of the Board on which he or she serves when the committee meeting is not held within one day of a meeting of the Board. In June 2015, the Company's shareholders approved the amendments to the 2012 Directors Plan.

The Board has the authority to change from time to time, in any manner it deems desirable or appropriate, the share compensation to be awarded to all or any one or more Nonemployee Directors, provided that, with limited exceptions, such changes are subject to prior shareholder approval. The aggregate number of shares which may be issued during any single calendar year is limited to 35,000 shares. The 2012 Directors Plan authorizes the issuance of up to 270,000 shares of common stock. At January 2, 2021, 71,549 shares remained available for issuance under the 2012 Directors Plan. Directors were granted 26,675 and 25,200 shares for the years ended January 2, 2021 and December 28, 2019, respectively. The Company recognized director stock compensation expense of \$1,178, \$1,162 and \$1,213 for the years ended January 2, 2021, December 28, 2019 and December 29, 2018, respectively.

14. EMPLOYEE BENEFITS

The Company has a defined contribution retirement plan, under the provisions of Section 401(k) of the Internal Revenue Code, covering substantially all of its eligible U.S. employees. Employer contribution costs recognized under the retirement plan amounted to approximately \$2,373, \$3,511, and \$3,807 during 2020, 2019, and 2018, respectively.

The Company provides supplemental pension benefits to its employees of foreign operations in addition to mandatory benefits included in local country payroll statutes. These benefits amounted to approximately \$3,591, \$1,905, and \$1,865 during 2020, 2019, and 2018, respectively.

15. ACCUMULATED OTHER COMPREHENSIVE LOSS

The following table presents changes in accumulated other comprehensive loss by component:

Balance at December 30, 2017S $-$ S $(6,478)$ S $(6,478)$ Other comprehensive loss before reclassifications $(2,741)$ $(37,466)$ $(40,207)$ Amounts reclassified from accumulated other comprehensive loss 432 $ 432$ Net current period other comprehensive loss $(2,309)$ $(37,466)$ $(39,775)$ Balance at December 29, 2018 S $(2,309)$ $(37,466)$ $(39,775)$ Other comprehensive loss before reclassifications $(2,616)$ $(9,515)$ $(12,131)$ Amounts reclassified from accumulated other comprehensive loss, net of tax (866) $ (866)$ Tax effect 419 $3,467$ $3,886$ Net current period other comprehensive loss S $(5,372)$ $(49,992)$ S Other comprehensive loss net of tax 975 $27,306$ $28,281$ Amounts reclassifications 975 $27,306$ $28,281$ Amounts reclassified from accumulated other comprehensive loss, net of tax $(2,862)$ $ (2,862)$ Other comprehensive loss, net of tax $(2,862)$ $ (2,862)$ $-$ Amounts reclassifications 975 $27,306$ $28,281$ Amounts reclassified from accumulated other comprehensive loss, net of tax $(2,862)$ $ (2,862)$ It current period other comprehensive loss, ine of tax $(2,862)$ $ (2,862)$ Net current period other comprehensive (loss) income (550) $21,574$ $21,024$		Ga (Losses)	realized sins and on Derivative truments	Foreign Currency Items		Total
Other comprehensive loss before reclassifications $(2,741)$ $(37,466)$ $(40,207)$ Amounts reclassified from accumulated other comprehensive loss 432 — 432 Net current period other comprehensive loss $(2,309)$ $(37,466)$ $(39,775)$ Balance at December 29, 2018 $(2,309)$ $(37,466)$ $(46,253)$ Other comprehensive loss before reclassified from accumulated other comprehensive loss, net of tax $(2,616)$ $(9,515)$ $(12,131)$ Amounts reclassified from accumulated other comprehensive loss, net of tax (866) — (866) Tax effect 419 $3,467$ $3,886$ Net current period other comprehensive loss $(3,063)$ $(6,048)$ $(9,111)$ Balance at December 28, 2019 $(5,572)$ $(49,992)$ $(55,564)$ Other comprehensive income before reclassifications 975 $27,306$ $28,281$ Amounts reclassified from accumulated other comprehensive loss, net of tax $(2,862)$ — $(2,862)$ Tax effect $1,337$ $(5,732)$ $(4,395)$ Net current period other comprehensive loss, net of tax $(2,862)$ — $(2,862)$ Tax effect $1,337$ $(5,732)$ $(4,395)$ Net current period other comprehensive loss, net of tax $(2,862)$ — $(2,862)$ Tax effect $1,337$ $(5,732)$ $(4,395)$ Net current period other comprehensive (loss) income (550) $21,574$ $21,024$	Balance at December 30, 2017	\$	— \$		\$	
reclassifications $(2,741)$ $(37,466)$ $(40,207)$ Amounts reclassified from accumulated other comprehensive loss 432 - 432 Net current period other comprehensive loss $(2,309)$ $(37,466)$ $(39,775)$ Balance at December 29, 2018\$ $(2,309)$ \$ $(43,944)$ \$Other comprehensive loss before reclassifications $(2,616)$ $(9,515)$ $(12,131)$ Amounts reclassified from accumulated other comprehensive loss, net of tax (866) - (866) Tax effect419 $3,467$ $3,886$ Net current period other comprehensive loss $(3,063)$ $(6,048)$ $(9,111)$ Balance at December 28, 2019\$ $(5,372)$ \$ $(49,992)$ \$Other comprehensive loss, net of tax 975 $27,306$ $28,281$ Amounts reclassified from accumulated other comprehensive loss, net of tax $(2,862)$ - $(2,862)$ Other comprehensive loss $1,337$ $(5,732)$ $(4,395)$ Net current period other comprehensive loss, net of tax $(2,862)$ - $(2,862)$ Tax effect $1,337$ $(5,732)$ $(4,395)$ Net current period other comprehensive loss) income (550) $21,574$ $21,024$		-	Ŧ	(*,***)	+	(*,.,*)
other comprehensive loss 432 432 Net current period other comprehensive loss $(2,309)$ $(37,466)$ $(39,775)$ Balance at December 29, 2018§ $(2,309)$ § $(43,944)$ § $(46,253)$ Other comprehensive loss before reclassifications $(2,616)$ $(9,515)$ $(12,131)$ Amounts reclassified from accumulated other comprehensive loss, net of tax (866) - (866) Tax effect419 $3,467$ $3,886$ Net current period other comprehensive loss $(3,063)$ $(6,048)$ $(9,111)$ Balance at December 28, 2019§ $(5,372)$ § $(49,992)$ §Other comprehensive income before reclassifications 975 $27,306$ $28,281$ Amounts reclassified from accumulated other comprehensive loss, net of tax $(2,862)$ - $(2,862)$ Tax effect $1,337$ $(5,732)$ $(4,395)$ Net current period other comprehensive loss, net of tax $(2,862)$ - $(2,862)$ Tax effect $1,337$ $(5,732)$ $(4,395)$			(2,741)	(37,466)		(40,207)
Net current period other comprehensive loss $(2,309)$ $(37,466)$ $(39,775)$ Balance at December 29, 2018\$ $(2,309)$ \$ $(43,944)$ \$ $(46,253)$ Other comprehensive loss before reclassifications $(2,616)$ $(9,515)$ $(12,131)$ Amounts reclassified from accumulated other comprehensive loss, net of tax (866) $ (866)$ Tax effect 419 $3,467$ $3,886$ Net current period other comprehensive loss $(3,063)$ $(6,048)$ $(9,111)$ Balance at December 28, 2019\$ $(5,372)$ \$ $(49,992)$ \$Other comprehensive income before reclassifications 975 $27,306$ $28,281$ Amounts reclassified from accumulated other comprehensive loss, net of tax $(2,862)$ $ (2,862)$ Tax effect $1,337$ $(5,732)$ $(4,395)$ Net current period other comprehensive (loss) income (550) $21,574$ $21,024$	Amounts reclassified from accumulated					
Balance at December 29, 2018 \$ (2,309) \$ (43,944) \$ (46,253) Other comprehensive loss before (2,616) (9,515) (12,131) Amounts reclassified from accumulated (2,616) (9,515) (12,131) Amounts reclassified from accumulated (866) — (866) Tax effect (419) 3,467 3,886 Net current period other comprehensive loss (3,063) (6,048) (9,111) Balance at December 28, 2019 \$ (5,372) \$ (49,992) \$ (55,364) Other comprehensive income before - (2,862) — (2,862) - (2,862) Tax effect (2,862) — (2,862) — (2,862) - (2,862) Other comprehensive loss, net of tax (2,862) — (2,862) — (2,862) - (2,862) - (2,862) - (2,862) - (2,862) - (2,862) - (2,862) - (2,862) - (2,862) - (2,862) - (2,862) - (2,862) -	other comprehensive loss		432			432
Other comprehensive loss before reclassifications(2,616)(9,515)(12,131)Amounts reclassified from accumulated other comprehensive loss, net of tax(866)—(866)Tax effect4193,4673,886Net current period other comprehensive loss(3,063)(6,048)(9,111)Balance at December 28, 2019\$(5,372)\$(49,992)Other comprehensive income before reclassifications97527,30628,281Amounts reclassified from accumulated other comprehensive loss, net of tax(2,862)—(2,862)Tax effect1,337(5,732)(4,395)Net current period other comprehensive loss, net of tax(2,862)21,57421,024	Net current period other comprehensive loss		(2,309)	(37,466)		(39,775)
reclassifications $(2,616)$ $(9,515)$ $(12,131)$ Amounts reclassified from accumulated other comprehensive loss, net of tax (866) $ (866)$ Tax effect 419 $3,467$ $3,886$ Net current period other comprehensive loss $(3,063)$ $(6,048)$ $(9,111)$ Balance at December 28, 2019§ $(5,372)$ § $(49,992)$ §Other comprehensive income before reclassifications 975 $27,306$ $28,281$ Amounts reclassified from accumulated other comprehensive loss, net of tax $(2,862)$ $ (2,862)$ Tax effect $1,337$ $(5,732)$ $(4,395)$ Net current period other comprehensive (loss) income (550) $21,574$ $21,024$	Balance at December 29, 2018	\$	(2,309) \$	(43,944)	\$	(46,253)
other comprehensive loss, net of tax(866)-(866)Tax effect419 $3,467$ $3,886$ Net current period other comprehensive loss(3,063)(6,048)(9,111)Balance at December 28, 2019\$(5,372)\$(49,992)\$Other comprehensive income before reclassifications97527,30628,281Amounts reclassified from accumulated other comprehensive loss, net of tax(2,862)-(2,862)Tax effect1,337(5,732)(4,395)Net current period other comprehensive (loss) income(550)21,57421,024			(2,616)	(9,515)		(12,131)
Tax effect419 $3,467$ $3,886$ Net current period other comprehensive loss $(3,063)$ $(6,048)$ $(9,111)$ Balance at December 28, 2019\$ $(5,372)$ \$ $(49,992)$ \$ $(55,364)$ Other comprehensive income before reclassifications 975 $27,306$ $28,281$ Amounts reclassified from accumulated other comprehensive loss, net of tax $(2,862)$ $ (2,862)$ Tax effect $1,337$ $(5,732)$ $(4,395)$ Net current period other comprehensive (loss) income (550) $21,574$ $21,024$	Amounts reclassified from accumulated					
Net current period other comprehensive loss $(3,063)$ $(6,048)$ $(9,111)$ Balance at December 28, 2019\$ $(5,372)$ \$ $(49,992)$ \$ $(55,364)$ Other comprehensive income before reclassifications975 $27,306$ $28,281$ Amounts reclassified from accumulated other comprehensive loss, net of tax $(2,862)$ $ (2,862)$ Tax effect $1,337$ $(5,732)$ $(4,395)$ Net current period other comprehensive (loss) income (550) $21,574$ $21,024$			()	_		(866)
Balance at December 28, 2019 \$ (5,372) \$ (49,992) \$ (55,364) Other comprehensive income before reclassifications 975 27,306 28,281 Amounts reclassified from accumulated other comprehensive loss, net of tax (2,862) - (2,862) Tax effect 1,337 (5,732) (4,395) Net current period other comprehensive (loss) income (550) 21,574 21,024	Tax effect		419	3,467		3,886
Other comprehensive income before reclassifications97527,30628,281Amounts reclassified from accumulated other comprehensive loss, net of tax(2,862)—(2,862)Tax effect1,337(5,732)(4,395)Net current period other comprehensive (loss) income(550)21,57421,024	Net current period other comprehensive loss		(3,063)	(6,048)		(9,111)
reclassifications 975 27,306 28,281 Amounts reclassified from accumulated other comprehensive loss, net of tax (2,862) — (2,862) Tax effect 1,337 (5,732) (4,395) Net current period other comprehensive (loss) income (550) 21,574 21,024	Balance at December 28, 2019	\$	(5,372) \$	(49,992)	\$	(55,364)
other comprehensive loss, net of tax (2,862) — (2,862) Tax effect 1,337 (5,732) (4,395) Net current period other comprehensive (loss) income (550) 21,574 21,024			975	27,306		28,281
Tax effect 1,337 (5,732) (4,395) Net current period other comprehensive (loss) income (550) 21,574 21,024	Amounts reclassified from accumulated					
Net current period other comprehensive (loss) income (550) 21,574 21,024				_		(2,862)
	Tax effect		1,337	(5,732)		(4,395)
	Net current period other comprehensive (loss) income		(550)	21,574		21,024
Balance at January 2, 2021 $\$$ (5,922) $\$$ (28,418) $\$$ (34,340)	Balance at January 2, 2021	\$	(5,922) \$	(28,418)	\$	(34,340)

The following table presents reclassifications out of accumulated other comprehensive loss:

Details about Accumulated Other	Affected Line Item in the Consolidated	For the year Ended							
Comprehensive Income Components	Statements of Operations	January 2, 2021		January 2, 2021 December 28, 2019		January 2, 2021 December 28, 2019		Decen	nber 29, 2018
Derivative financial instruments									
Interest rate swap	Interest expense, net	\$	(3,712)	\$	(1,110)	\$	(547)		
	Tax benefit		850		244		115		
	Net of tax	\$	(2,862)	\$	(866)	\$	(432)		
Total reclassifications for the period		\$	(2,862)	\$	(866)	\$	(432)		

16. SEGMENT REPORTING

The Company has two reportable segments: Hydraulics and Electronics. These segments are organized primarily based on the similar nature of products offered for sale, the types of customers served and the methods of distribution and are consistent with how the segments are managed, how resources are allocated and how information is used by the chief operating decision makers.

The Hydraulics segment provides the global capital goods industries with hydraulic components and systems used to transmit power and control force, speed and motion. There are three key technologies within the Hydraulics segment: cartridge valve technology (CVT), quick-release hydraulic coupling solutions (QRC) and hydraulic system design (Systems). CVT products provide functions important to a hydraulic system: to control rates and direction of fluid flow and to regulate and control pressures. QRC products allow users to connect and disconnect quickly from any hydraulic circuit without leakage and ensure high-performance under high temperature and pressure using one or multiple couplers. Systems provide engineered solutions for machine users, manufacturers or designers to fulfill complete system design requirements including electro-hydraulic, remote control, electronic control and programmable logic controller systems, as well as automation of existing equipment.

The Electronics segment provides complete, fully-tailored display and control solutions for engines, engine-driven equipment, specialty vehicles and therapy baths and spas. This broad range of products is complemented by extensive application expertise and unparalleled depth of software, embedded programming, hardware and sustaining engineering teams. This technology is referred to as Electronic Controls (EC). Product categories include traditional mechanical and electronic gauge instrumentation, plug and go CAN-based instruments, robust environmentally sealed controllers, pumps and jets, hydraulic controllers, engineered panels and application specialists, process monitoring instrumentation, proprietary hardware and software development, printed circuit board assembly and wiring harness design and manufacturing and after-market support through global distribution.

The Company evaluates performance and allocates resources based primarily on segment operating income. Certain costs were not allocated to the business segments as they are not used in evaluating the results of, or in allocating resources to the Company's segments. These costs are presented in the Corporate and other line item. For the year ended January 2, 2021, these unallocated costs totaled \$65,947 and include certain corporate costs not deemed to be allocable to either business segment of \$2,567, goodwill impairment recognized on the Faster business unit of \$31,871, acquisition related costs including Balboa transaction costs of \$6,644, charges related to the inventory step up to fair value of \$1,874, amortization of acquisition-related intangible assets of \$22,114 and other acquisition and integration related activities of \$877. The accounting policies of the Company's operating segments are the same as those used to prepare the accompanying Consolidated Financial Statements.

The following table presents financial information by reportable segment for the last three fiscal years:

	2020		2019		2018
Net sales:					
Hydraulics	\$	407,192	\$	442,812	\$ 381,845
Electronics		115,848		111,853	 126,200
Total	\$	523,040	\$	554,665	\$ 508,045
Operating income:					
Hydraulics	\$	81,996	\$	86,027	\$ 83,858
Electronics		19,363		21,994	25,046
Corporate and other		(65,947)		(17,906)	(33,350)
Total	\$	35,412	\$	90,115	\$ 75,554
Capital expenditures:					
Hydraulics	\$	11,725	\$	22,221	\$ 25,782
Electronics		2,855		2,804	2,598
Total	\$	14,580	\$	25,025	\$ 28,380
Total assets:					
Hydraulics	\$	765,155	\$	768,324	\$ 771,409
Electronics		523,502		251,252	263,412
Corporate		8,322		2,175	7,344
Total	\$	1,296,979	\$	1,021,751	\$ 1,042,165

Geographic Region Information:

Net sales are measured based on the geographic destination of sales. Tangible long-lived assets are shown based on the physical location of the assets and primarily include net property, plant and equipment and exclude ROU assets. The following table presents financial information by region for the last three fiscal years:

	2020		2019		 2018
Net sales					
Americas	\$	224,470	\$	258,542	\$ 257,684
EMEA		142,062		150,091	139,776
APAC		156,508		146,032	 110,585
Total	\$	523,040	\$	554,665	\$ 508,045
Tangible long-lived assets					
Americas	\$	96,752	\$	87,104	\$ 83,664
EMEA		31,091		28,436	26,724
APAC		18,718		18,004	16,480
Total	\$	146,561	\$	133,544	\$ 126,868

17. RELATED PARTY TRANSACTIONS

The Company purchases from and sells inventory to entities partially owned or managed by directors of Helios. For the years ended January 2, 2021, December 28, 2019 and December 29, 2018, inventory sales to the entities totaled \$3,493, \$1,441 and \$2,584, respectively, and inventory purchases from the entities totaled \$4,310, \$4,732 and \$6,178, respectively.

The Company also utilizes the legal services of a law firm where a director of Helios is a partner. Expenses incurred from the entity totaled \$ 246 for the year ended January 2, 2021.

At January 2, 2021 and December 28, 2019, total amounts due from the entities totaled \$ 528 and \$73, respectively, and total amounts due to the entity totaled \$421 and \$361, respectively.

18. COMMITMENTS AND CONTINGENCIES

Building Purchase Commitment

The company has entered into a lease to buy agreement for the purchase of a building for \notin 26,683. The agreement includes an option to purchase during the lease period with a commitment to purchase at the end of the 6-year lease period. The purchase price will be reduced by 60% of the lease payments made prior to purchase.

Legal Proceedings

The Company is not a party to any legal proceedings other than routine litigation incidental to its business. In the opinion of management, the amount of ultimate liability with respect to these actions will not materially affect the results of operations, financial position or cash flows of the Company.

Insurance

The Company accrues for certain health care benefit costs under a self-funded plan and records a liability for all unresolved claims at the anticipated cost to the Company at the end of the period based on management's assessment. The Company believes it has adequate reserves for all self-insured claims.

Letters of Credit

In the ordinary course of business, we are at times required to post letters of credit. The letters of credit are issued by financial institutions to guarantee our obligations to various parties. We were contingently liable for \$1,840 of standby letters of credit with financial institutions as of January 2, 2021.

19. UNAUDITED QUARTERLY FINANCIAL INFORMATION

			For the qu	arter er	nded	
	 Jan 2 2021	·	Sept 26, 2020		Jun 27, 2020	Mar 28, 2020
Net sales	\$ 1	51,618	\$ 122,645	\$	119,294	\$ 129,483
Gross profit		52,716	46,943		44,719	51,850
Operating income (loss)		10,400	18,343		16,702	(10,033)
Income (loss) before income taxes		7,156	16,362		13,544	(13,015)
Net income (loss)		5,551	12,982		12,908	(17,223)
Basic and diluted net income (loss) per common share	\$	0.17	\$ 0.40	\$	0.40	\$ (0.54)

			For the qu	arter e	nded	
	Dec 28, 2019		Sept 28, 2019		Jun 29, 2019	Mar 30, 2019
Net sales	\$ 125,92	7 \$	138,045	\$	143,842	\$ 146,851
Gross profit	47,42	7	52,119		56,227	56,509
Operating income	18,77	2	19,138		26,373	25,832
Income before income taxes	16,86	1	15,462		21,925	21,059
Net income	13,80	9	12,791		17,265	16,404
Basic and diluted net income per common share	\$ 0.4	3 \$	0.40	\$	0.54	\$ 0.51

ITEM 9. CHANGES IN AND DISAGREEMENTS WITH ACCOUNTANTS ON ACCOUNTING AND FINANCIAL DISCLOSURE

None.

ITEM 9A. CONTROLS AND PROCEDURES

Disclosure Controls and Procedures

The Company's management, with the participation of the President and Chief Executive Officer and Chief Financial Officer, after evaluating the effectiveness of the Company's "disclosure controls and procedures" (as defined in Rules 13a-15(e) and 15d-15(e) under the Securities Exchange Act of 1934, as amended, the "Exchange Act") as of the end of the period covered by this report, have concluded that our disclosure controls and procedures are effective and are designed to ensure that the information we are required to disclose is recorded, processed, summarized and reported within the necessary time periods. Our disclosure controls and procedures include, without limitation, controls and procedures designed to ensure that information required to be disclosed by us in reports that we file or submit pursuant to the Exchange Act is accumulated and communicated to our management, including our Chief Executive Officer and Chief Financial Officer, as appropriate, to allow timely decisions regarding required disclosure.

Management's Report on Internal Control over Financial Reporting

Management of the Company is responsible for establishing and maintaining adequate internal control over financial reporting, as such term is defined in Exchange Act Rule 13a-15(f). The Company's internal control over financial reporting is a process designed to provide reasonable assurance regarding the reliability of financial reporting and the preparation of financial statements for external purposes in accordance with U.S. GAAP. Internal control over financial reporting includes those policies and procedures that:

- pertain to the maintenance of records that, in reasonable detail, accurately and fairly reflect the transactions and dispositions of the assets of the Company;
- provide reasonable assurance that transactions are recorded, as necessary, to permit preparation of financial statements in accordance with U.S. GAAP, and that receipts and expenditures of the Company are being made only in accordance with authorizations of management and directors of the Company; and
- provide reasonable assurance regarding prevention or timely detection of unauthorized acquisition, use or disposition of the Company's assets that could have a material effect on the financial statements.

Because of its inherent limitations, internal control over financial reporting may not prevent or detect misstatements. Management, with the participation of the President and Chief Executive Officer and Chief Financial Officer, conducted an evaluation of the effectiveness of the Company's internal control over financial reporting based on the criteria set forth in Internal Control - Integrated Framework (2013) issued by the Committee of Sponsoring Organizations of the Treadway Commission. Based on this evaluation under the Internal Control - Integrated Framework, management, with the participation of the Chief Executive Officer and Chief Financial Officer, concluded that the internal control over financial reporting was effective as of January 2, 2021. On November 6, 2020 we acquired Balboa Water Group. Management excluded Balboa from its assessment of the effectiveness of internal control over financial reporting as of January 2, 2021, as we are currently integrating policies, processes, people and technology for the combined companies. Management will continue to evaluate internal control over financial reporting as we execute our integration activities.

Changes in Internal Control Over Financial Reporting

There were no changes in the Company's internal control over financial reporting during the year ended January 2, 2021, that materially affected, or are reasonably likely to materially affect, the Company's internal control over financial reporting.

Attestation Report of Independent Registered Public Accounting Firm

Grant Thornton LLP, our independent registered public accounting firm, has issued an attestation report on our internal control over financial reporting. This report appears on page 49.

ITEM 9B. OTHER INFORMATION

None.

PART III.

ITEM 10. DIRECTORS, EXECUTIVE OFFICERS AND CORPORATE GOVERNANCE MATTERS

Executive Officers

The information required by this item with respect to our executive officers is set forth in our 2021 Proxy Statement under the caption "Governance of the Company" and is incorporated herein by reference.

Directors

The information required by this item with respect to our board of directors and committees thereof is set forth in our 2021 Proxy Statement under the caption "Governance of the Company" and is incorporated herein by reference.

Delinquent Section 16(a) Reports

The information required by this item with respect to Section 16(a) beneficial ownership reporting compliance is set forth in our 2021 Proxy Statement under the caption "Section 16(a) Beneficial Ownership Reporting Compliance" and is incorporated herein by reference.

Code of Business Conduct and Ethics

The information required by this item with respect to our Code of Business Conduct and Ethics is set forth in our 2021 Proxy Statement under the caption "Governance of the Company" and is incorporated herein by reference.

ITEM 11. EXECUTIVE COMPENSATION

The information required by this item is set forth under the caption "Executive Compensation" in our 2021 Proxy Statement and is incorporated herein by reference.

ITEM 12. SECURITY OWNERSHIP OF CERTAIN BENEFICIAL OWNERS AND MANAGEMENT AND RELATED STOCKHOLDER MATTERS

The information required by this item with respect to equity compensation plans is set forth under the caption "Equity Compensation Plan Information" in our 2021 Proxy Statement and with respect to security ownership of certain beneficial owners, directors and executive officers is set forth under the caption "Security Ownership of Certain Beneficial Owners and Management and Related Shareholder Matters" in our 2021 Proxy Statement and is incorporated herein by reference.

ITEM 13. CERTAIN RELATIONSHIPS, RELATED TRANSACTIONS AND DIRECTOR INDEPENDENCE

The information required by this item is set forth under the captions "Compensation Committee Interlocks and Insider Participation," "Certain Relationships and Related Transactions" and "Independence and Committees of the Board of Directors" in our 2021 Proxy Statement and is incorporated herein by reference.

ITEM 14. PRINCIPAL ACCOUNTING FEES AND SERVICES

The information required by this item is set forth under the caption "Ratification of the Appointment of Independent Registered Public Accounting Firm" in our 2021 Proxy Statement and is incorporated herein by reference.

PART IV

ITEM 15. EXHIBITS, FINANCIAL STATEMENT SCHEDULES

1. The following financial statements are included in Part II, Item 8:	Page
Reports of Independent Registered Public Accounting Firm	47
Consolidated Balance Sheets as of January 2, 2021 and December 28, 2019	50
Consolidated Statements of Operations for the Years Ended January 2, 2021, December 28, 2019, and December 29, 2018_	51
Consolidated Statements of Comprehensive Income for the Years Ended January 2, 2021, December 28, 2019, and December 29, 2018	52
Consolidated Statements of Shareholders' Equity for the Years Ended January 2, 2021, December 28, 2019, and December 29, 2018	53
Consolidated Statements of Cash Flows for the Years Ended January 2, 2021, December 28, 2019, and December 29, 2018	54
Notes to the Consolidated Financial Statements	56
All other schedules are omitted as the required information is inapplicable or the information is presented in the Consolidated Financial Sta	atements and

87

notes thereto in Item 8 above.

2. Exhibits:

Exhibit Number	Exhibit Description
2.1	Share Purchase Agreement dated February 18, 2018 among the Company, Capvis IV Co-Investors Faster L.P. and certain Co-Investors (previously filed as Exhibit 2.1 to the Company's Report on Form 8-K filed on February 20, 2018, and incorporated herein by reference).
2.2	Agreement and Plan of Merger, dated as of October 9, 2020, by and among Helios Technologies, Inc., Vitality Merger Sub, Inc., BWG Holdings I Corp., ICM Holdco I Corp., and SBF II Representative Corp. (previously filed as Exhibit 2.1 to the Company's Form 8-K filed on October 13, 2020, and incorporated herein by reference).*
2.3	First Amendment to Agreement and Plan of Merger, dated as of November 3, 2020, by and among Helios Technologies, Inc., Vitality Merger Sub, Inc., BWG Holdings I Corp., ICM Holdco I Corp., and SBF II Representative Corp. (previously filed as Exhibit 2.1 to the Company's Form 8-K filed on November 9, 2020, and incorporated herein by reference).*
3.1	Amended and Restated Articles of Incorporation of the Company (previously filed as Exhibit 3.1 in the Pre-Effective Amendment No. 4 to the Company's Registration Statement on Form S-1 filed on December 19, 1996 (File No. 333-14183), and incorporated herein by reference).
3.2	Articles of Amendment to Articles of Incorporation effective June 8, 2011 (previously filed as Exhibit 3.1 to the Company's Form 8-K filed on June 9, 2011, and incorporated herein by reference).
3.3	Articles of Amendment to Amended and Restated Articles of Incorporation as filed with the Secretary of State of Florida on June 4, 2014 (previously filed as Exhibit 3.1 to the Company's Report on Form 8-K filed on June 4, 2014, and incorporated herein by reference).
3.4	Articles of Amendment to Amended and Restated Articles of Incorporation as filed with the Secretary of State of Florida on June 13, 2019 (previously filed as Exhibit 3.1 to the Company's Form 8-K filed on June 18, 2019, and incorporated herein by reference).
3.5	Second Amended and Restated Bylaws dated June 14, 2019 (previously filed as Exhibit 3.2 to the Company's Form 8-K filed on June 18, 2019, and incorporated herein by reference).
3.6	Third Amended and Restated Bylaws dated August 7, 2020 (previously filed as Exhibit 3.1 to the Company's Form 8-K filed on August 10, 2020 and incorporated herein by reference).
4.1	Description of Registrant's Securities Registered Pursuant to Section 12 of the Securities Exchange Act of 1934 (previously filed as Exhibit 4.1 to the Company's Annual Report on Form 10-K filed on February 25, 2020, and incorporated herein by reference).
10.1+	Form of Indemnification Agreement (previously filed as Exhibit 10.1 to the Company's Form 8-K filed on April 23, 2020, and incorporated herein by reference).

Exhibit Number **Exhibit Description** 10.2 +Sun Hydraulics Corporation Employee Stock Purchase Plan (previously filed as Exhibit 10.14+ to the Company's Annual Report on Form 10-K filed on March 9, 2011, and incorporated herein by reference). 10.3 +Amendment No. 1 to Sun Hydraulics Corporation Employee Stock Purchase Plan dated July 1, 2017 (previously filed as Exhibit 10.7+ to the Company's Annual Report on Form 10-K filed on February 27, 2018, and incorporated herein by reference). 10.4 +Amendment No. 2 to Helios Technologies, Inc. Employee Stock Purchase Plan dated September 20, 2019 (previously filed as Exhibit 10.4+ to the Company's Annual Report on Form 10-K filed on February 25, 2020, and incorporated herein by reference). 10.5 +2011 Equity Incentive Plan (previously filed as Appendix A to the Company's Definitive Proxy Statement on Schedule 14A for the 2012 Annual Meeting of Shareholders filed on April 20, 2012, and incorporated herein by reference). 10.6 +Form of agreement for grants of restricted shares under the Sun Hydraulics 2011 Equity Incentive Plan (previously filed as Exhibit 10.24+ to the Company's Annual Report on Form 10-K filed on March 13, 2012, and incorporated herein by reference). 10.7 +Helios Technologies 2019 Equity Incentive Plan (previously filed as Appendix A to the Company's Definitive Proxy Statement on Schedule 14A for the 2019 Annual Meeting of Shareholders filed on April 26, 2019, and incorporated herein by reference). Form of Restricted Stock Unit Grant Agreement (previously filed as Exhibit 10.4+ to the Company's Form 8-K filed on June 18, 2019, and 10.8 +incorporated herein by reference). 10.9 +Sun Hydraulics Corporation Executive Compensation Policy (previously filed as Exhibit 99.2 to the Company's Form 8-K filed on February 25, 2018, and incorporated herein by reference). Sun Hydraulics Corporation 2012 Nonemployee Director Fee Plan (previously filed as Appendix B to the Company's Definitive Proxy 10.10 +Statement on Schedule 14A for the 2012 Annual Meeting of Shareholders filed on April 20, 2012, and incorporated herein by reference) 10.11 +Sun Hydraulics Corporation Amendment No. 1 to 2012 Nonemployee Director Fees Plan (previously filed as Appendix "A" to the Company's Definitive Proxy Statement on Schedule 14A for the 2015 Annual Meeting of Shareholders filed on April 20, 2015, and incorporated herein by reference) 10.12 +Sun Hydraulics Limited Share Incentive Plan (previously filed as Exhibit 4 to the Company's Registration Statement on Form S-8 filed on March 27, 2009 (File Number 333158245), and incorporated herein by reference). 10.13 +Form of Executive Officer Continuity Agreement (previously filed as Exhibit 10.3+ to the Company's Form 8-K filed on June 18, 2019, and incorporated herein by reference). 10.14 +Form of Executive Officer Severance Agreement (previously filed as Exhibit 10.2+ to the Company's Form 8-K filed on June 18, 2019, and incorporated herein by reference).

Ev.	hi	hit	
F 2 X		1711	

Exhibit Number 10.15+	Exhibit Description Executive Officer Severance Agreement between Josef Matosevic and Helios Technologies, Inc., dated June 1, 2020(previously filed as Exhibit 10.1+
	to the Company's Form 8-K filed on May 15, 2020, and incorporated herein by reference).
10.16+	Separation Agreement between Wolfgang H. Dangel and Helios Technologies, Inc., dated April 5, 2020 (previously filed as Exhibit 10.1+ to the Company's Report on Form 8-K filed on April 9, 2020, and incorporated herein by reference).*
10.17	Revolving Credit Facility Credit Agreement, dated July 29, 2016, between Sun Hydraulics Corporation and PNC Capital Markets LLC, SunTrust Robinson Humphrey, Inc. and JPMorgan Chase Bank, N.A. (previously filed as Exhibit 99.1 to the Company's Report on Form 8-K filed on August 3, 2016, and incorporated herein by reference).
10.18	Pledge Agreement dated July 29, 2016 (previously filed as Exhibit 99.2 to the Company's Report on Form 8-K filed on August 3, 2016, and incorporated herein by reference).
10.19	Revolving Credit Note dated July 29, 2016 (previously filed as Exhibit 99.3 to the Company's Report on Form 8-K filed on August 3, 2016, and incorporated herein by reference).
10.20	Second Amended and Restated Credit Agreement, dated October 28, 2020, by and among Helios Technologies, Inc. as Borrower, the Guarantor parties thereto, the financial institutions party thereto from time to time as lenders, and PNC Bank, National Association, as Administrative Agent. (previously filed as Exhibit 10.1 to the Company's Report on Form 8-K filed on October 30, 2020, and incorporated herein by reference).
10.21+	Separation Agreement between Rajasekhar Menon and Helios Technologies, Inc., dated September 9, 2020 (previously filed as Exhibit 10.1+ to the Company's Quarterly Report on Form 10-Q filed on November 2, 2020, and incorporated herein by reference).
10.22+	Employment Agreement between Matteo Arduini and Helios Technologies, Inc., dated December 20, 2018, as amended on February 28, 2020 and December 16, 2020 (filed herewith).
10.23+	Helios Technologies 2020 Executive Compensation Policy (previously filed as Exhibit 10.1+ to the Company's Form 8-K filed on March 3, 2020, and incorporated herein by reference).
10.24+	Form of Restricted Stock Unit and Stock Option Agreement (previously filed as Exhibit 10.2+ to the Company's Form 8-K filed on March 3, 2020, and incorporated herein by reference).
10.25+	Form of Special Potentian Postricted Stock Unit Agreement (previously filed as Exhibit 10.1+ to the Company's Form & K filed on April 28

- Form of Special Retention Restricted Stock Unit Agreement (previously filed as Exhibit 10.1+ to the Company's Form 8-K filed on April 28, 2020, and incorporated herein by reference). 10.25 +
- 14 Helios Code of Business Conduct and Ethics (filed herewith).

Exhibit Number 21	Exhibit Description
23.1	Consent of Independent Registered Public Accounting Firm.
31.1	CEO Certification pursuant to Section 302 of the Sarbanes-Oxley Act of 2002.
31.2	CFO Certification pursuant to Section 302 of the Sarbanes-Oxley Act of 2002.
32.1	CEO Certification pursuant to 18 U.S.C. § 1350.
32.2	CFO Certification pursuant to 18 U.S.C. § 1350.
101.INS	Inline XBRL Instance Document – the instance document does not appear in the Interactive Data File because its XBRL tags are embedded within the Inline XBRL document.
101.SCH	Inline XBRL Taxonomy Extension Schema Document
101.CAL	Inline XBRL Taxonomy Extension Calculation Linkbase Document
101.DEF	Inline XBRL Taxonomy Extension Definition Linkbase Document
101.LAB	Inline XBRL Taxonomy Extension Label Linkbase Document
101.PRE	Inline XBRL Taxonomy Extension Presentation Linkbase Document
104	The cover page from the Company's Annual Report on Form 10-K for the year ended January 2, 2021, has been formatted in Inline XBRL.

- + Executive management contract or compensatory plan or arrangement.
- * Certain portions of the exhibit have been omitted pursuant to Rule 601(b)(2) of Regulation S-K. The omitted information is (i) not material and (ii) would likely cause competitive harm to Helios if publicly disclosed.

SIGNATURES

Pursuant to the requirements of Section 13 or 15(d) of the Securities Exchange Act of 1934, the Registrant has duly caused this Report to be signed on its behalf by the undersigned, thereunto duly authorized on March 2, 2021.

HELIOS TECHNOLOGIES, INC.

By: /s/ Josef Matosevic

Josef Matosevic, President and Chief Executive Officer

Pursuant to requirements of the Securities Exchange Act of 1934, this Report has been signed by the following persons on behalf of the Registrant and in the capacities and on the dates indicated.

Signature	Title	Date
/s/ Josef Matosevic Josef Matosevic	President, Chief Executive Officer and Director	March 2, 2021
/s/ Tricia L. Fulton Tricia L. Fulton	_ Chief Financial Officer (Principal Financial and Accounting Officer)	March 2, 2021
/s/ Philippe Lemaitre Philippe Lemaitre	_ Director, Chairman of the Board of Directors	March 2, 2021
/s/ Marc Bertoneche Marc Bertoneche	Director	March 2, 2021
/s/ Douglas M. Britt Douglas M. Britt	Director	March 2, 2021
/s/ Laura Dempsey Brown Laura Dempsey Brown	Director	March 2, 2021
/s/ Cariappa M. Chenanda Cariappa M. Chenanda	_Director	March 2, 2021

Exhibit 10.22

Faster

Rivolta d'Adda, 20/12/2018	Rivolta d'Adda, 20/12/2018
a mano	by hand
Egregio signor dott. Matteo Arduini c/o sede	Dear Mr. Matteo Arduini Company's office
Egregio dott. Arduini,	Dear Mr. Arduini,
come anticipatoLe oralmente, a seguito della acquisizione, da parte di Sun Hydraulics Corporation d/b/a Helios Technologies (" Helios ") del 100% del capitale sociale di Faster S.p.A. (la " Società "), Lei – alla luce della professionalità e delle competenze, anche a livello manageriale, dimostrate nell'esercizio delle Sue attività quale <i>Chief</i> <i>Financial Officer</i> – è stato individuato quale manager chiave nell'ambito della organizzazione della Società e del Gruppo (per " Gruppo " si intende Helios Technologies Corporation e le società da quest'ultima direttamente o indirettamente controllate, ivi inclusa la Società). Pertanto, con la presente siamo a confermarLe le seguenti modifiche al Suo contratto di lavoro con la Società del 16 aprile 2018 (di seguito, il " Contratto ") e che saranno efficaci con decorrenza dal 1° gennaio 2019.	As discussed, following the acquisition by Sun Hydraulics Corporation d/b/a Helios Technologies ("Helios") of 100% of the corporate capita of Faster S.p.A. ("Company"), you – considering the degree or professionalism and skills, also managerial, manifested in carrying ou your duties as Chief Financial Officer of the Company – have beer identified as a key manager within the organization of the Company and o the Group (with "Group" referring to Helios Technologies Corporation and the companies it directly or indirectly controls, including the Company) Therefore, we hereby confirm the following changes to the terms and conditions of your employment contract dated 16 April 2018 (the "Contract") which shall be effective as from 1 January 2019.
 Premesse Le premesse formano parte integrante e sostanziale del presente accordo (di seguito, l'"Accordo"). 	1. Premises 1.1 The premises constitute a substantial and integrative part of the agreement (hereinafter, the "Agreement").
 Decorrenza del nuovo ruolo quale dirigente e funzioni A far data dal 1° gennaio 2019, Le sarà assegnato il ruolo di Direttore Generale e, in tale ruolo, Lei dovrà svolgere tutte le attività tipiche di un direttore generale di organizzazioni quali la nostra Società, occupandosi della direzione, gestione e coordinamento delle diverse funzioni aziendali. Inoltre, fino a quando la Società non avrà individuato le nuove figure di vertice dell'area amministrazione e finanza e, in ogni caso, fino a nuova disposizione, Lei continuerà a svolgere <i>ad</i> <i>interim</i> le funzioni in precedenza assegnateLe quale <i>Chief</i> <i>Financial Officer</i>. 	 Starting date of the new role as employee and responsibilities The role of General Manager shall be assigned to you as of 1 Januar 2019 and, as General Manager, you shall perform all the typica activities associated with the role of a general manager of entities similar to our Company, taking on the direction, management an coordination of the various company functions. Moreover, for the period necessary for the Company to hire the new management of the administration and financial department and, i any case, until otherwise directed, you shall continue to perform a <i>interim</i> the functions previously assigned to you as Chief Financia Officer.

Uffici, stabilimento Faster Spa T +39 0363 377211 Cap. Soc. € 9.189.405,00 i.v. e sede legale Via Ludovico Ariosto, 7 PI/CF 04879470963 F +39 0363 377333 Headquarters I-26027 Rivolta d'Adda info@fastercouplings.com REA Cremona 172071 Registered Office Cremona, Italy www.fastercouplings.com PEC faster@pec.faster.it

2.3	Quale Direttore Generale della Società, Lei riporterà al Consiglio di Amministrazione della Società.	2.3	As General Manager of the Company, you shall report to the Board of Directors of the Company.
3. 3.1	Cariche nell'ambito del Gruppo Lei sarà nominato componente del Consiglio di Amministrazione della Società e il Consiglio di Amministrazione La nominerà Amministratore Delegato delegandoLe poteri generali di rappresentanza. Resta inteso che, alla cessazione della Sua carica per qualsivoglia ragione, la Società non sarà tenuta a rinominarLa, e Lei non avrà alcun diritto a essere rinominato amministratore e Amministratore Delegato.	3. 3.1	Offices within the Group You shall be appointed as member of the Board of Directors of the Company and the Board of Directors shall appoint you as Managing Director with general powers of representation. It is understood that, upon the termination of your office for any reason whatsoever, the Company will not be obliged to reappoint you and you will not be entitled to be reappointed as member of the Board of Directors and Managing Director.
3.2	Come previsto dalle <i>policy</i> di Gruppo per tutte le figure di vertice delle controllate della capogruppo Helios, società quotata in borsa negli Stati Uniti, Lei, nel 2019, sarà, altresì, nominato dalla medesima capogruppo quale proprio <i>Section 16 officer</i> .	3.2	As provided for by Group policies for the top managers of the subsidiaries of Helios, listed on the stock exchange in the USA, in 2019 you shall also be appointed by the parent company as a Section 16 officer of the parent company.
3.3	Resta espressamente inteso che il Suo trattamento retributivo complessivo, così come modificato dal presente Accordo, comprende l'intero compenso a Lei dovuto per tutte le attività da Lei svolte a favore della Società e del Gruppo, ivi incluse le attività conseguenti alla Sua nomina quale amministratore e Amministratore Delegato della Società e/o di qualsivoglia altra società del Gruppo, e alla delega di qualsiasi incarico e/o potere, ivi incluso il Suo ruolo quale Section 16 officer della capogruppo.	3.3	It is expressly understood that your overall economic treatment, as modified by this Agreement, shall include any and all consideration due to you for the activities performed in favor of the Company and the Group, including the activities carried out as director and Managing Director of the Company and/or of any other company of the Group, and in execution of any appointment or power assigned to you, including your appointment as a Section 16 officer of the parent company.
3.4	Laddove, per ipotesi, Le fosse comunque riconosciuto un emolumento o qualsivoglia altro compenso o indennità a fronte delle cariche e/o altri incarichi a Lei conferiti, tale emolumento, compenso o indennità non sarà, in nessun caso, considerato quale parte della Sua retribuzione quale dipendente e, pertanto, non rientrerà nella base di calcolo del TFR o di qualsivoglia indennità che la Società dovesse essere tenuta a corrisponderLe alla cessazione del Suo rapporto di lavoro a norma di legge e del Contratto Collettivo Nazionale per i dirigenti di aziende produttrici di beni e servizi ("CCNL").	3.4	Should you receive any director fee or any other consideration or indemnity for the offices or other appointments assigned to you, such director fee, consideration or indemnity shall not, in any event, be considered part of your salary as employee and therefore, will not be included in any calculation of your severance payment (TFR) or any indemnity which the Company should be obliged to pay you at the termination of your employment relationship under to the law and the National Collective Labor Agreement for manager of industrial companies ("CCNL").
		2	
	Uffici, stabilimentoFaster Spae sede legaleVia Ludovico Ariosto, 7HeadquartersI-26027 Rivolta d'AddaRegistered OfficeCremona, Italy	F +3 info	99 0363 377211 Cap. Soc. € 9.189.405,00 i.v. 19 0363 377333 PI/CF 04879470963 @fastercouplings.com REA Cremona 172071 w.fastercouplings.com PEC faster@pec.faster.it

4. 4.1	Trattamento economico A partire dalla data del 1° gennaio 2019, in aggiunta a quanto previsto al successivo articolo 5, Lei avrà diritto al seguente trattamento economico.	4 4	 Beginning 1 January 2019, in addition to what provided for by article 5 below, you will be entitled to the following economic treatment.
4.2	La retribuzione annua lorda a Lei spettante sarà pari a Euro 220.000, suddivisa in tredici mensilità, comprensiva della somma di Euro 50.000 lordi a titolo di corrispettivo per il patto di non concorrenza allegato al Contratto (di seguito, il "PNC"), come modificato ai sensi del successivo articolo 7. Il superminimo, che costituisce parte della Sua retribuzione, continuerà ad assorbire, nei limiti dello stesso e nella misura massima consentita, ogni e qualsiasi aumento salariale previsto dal CCNL in vigore e successive modifiche. Restano valide, anche per incrementi del superminimo a fronte di aumenti <i>ad personam</i> della Sua retribuzione, le previsioni precedenti circa l'assorbimento del superminimo.	4	1.2 Your annual gross base salary will be equal to Euro 220,000, payable in 13 monthly instalments of equal amount, which includes the gross sum on Euro 50,000 as consideration for the non-competition agreement attached to the Contract (hereinafter, the "NCA"), as modified by article 7 below. The difference in your salary between the minimum legal wage and that which you shall receive (a.k.a. <i>superminimum</i>) shall continue to absorb, to the maximum extent allowed, any future increase provided for by the CCNL and amendments hereto. The provisions above regarding the absorption of the <i>superminimum</i> shall also apply to increases of the <i>superminimum</i> arising from <i>ad personam</i> increases of your salary.
4.3	In aggiunta alla retribuzione annua lorda, Lei potrà ottenere una retribuzione variabile ai sensi del piano di incentivazione aziendale, c.d. <i>Short Term Incentive Plan</i> (di seguito definito "STIP"), il cui target bonus sarà pari al 30% della Sua retribuzione annua lorda di cui al precedente articolo 4.2 (di seguito, il "Target Bonus"). Sulla base della performance della Società e del raggiungimento di determinati obiettivi, l'ammontare della retribuzione variabile a Lei eventualmente spettante potrà essere compreso tra 0 e 150% del Target Bonus (pertanto, l'ammontare totale della retribuzione variabile potrà raggiungere la misura massima del 45% della Sua retribuzione annua lorda). Il pagamento della retribuzione variabile, se spettante e nella misura effettivamente dovuta, sarà effettuato entro il 15 marzo dell'anno successivo a quello di riferimento (o in qualsiasi altro momento antecedente, così come eventualmente stabilito dal <i>compensation committee</i> del consiglio di amministrazione di Helios)a condizione che Lei sia in forza alla Società al momento del pagamento e che non sia in corso alcun periodo di preavviso per dimissioni.	4	.3 In addition to the gross base salary, you will be eligible to earn variable compensation under the Company's short term incentive plan ("STIP") with a target bonus of thirty (30%) of your annual gross base salary as per article 4.2 above. Depending on the Company's performance and achievement of certain targets, your bonus payout can range between 0-150% of target under the plan (for clarity, the total maximum payout could be 45% of your annual gross base salary). The variable salary, if due and payable, shall be paid within March 15 th of the year following the one of reference (or such earlier time as may be determined by the compensation committee of the Helios board) on condition that you will be employed by the Company on the payment date and that, at that date, no notice period arising from your resignation be pending.

Uffici, stabilimento e sede legale Headquarters Registered Office Faster Spa Via Ludovico Ariosto, 7 I-26027 Rivolta d'Adda Cremona, Italy

T +39 0363 377211 F +39 0363 377333 info@fastercouplings.com www.fastercouplings.com

4.4 Quale persona chiave all'interno del Gruppo, Lei parteciperà al 4.4 As key manager within the Group, you shall participate in the soc.d. Long Term Incentive Plan (di seguito definito "LTIP") nel called Long Term Incentive Plan ("LTIP") in the context of which, as specified in the relevant regulation which includes all the contesto del quale, come specificato nel relativo regolamento che racchiude tutti i termini e condizioni applicabili, Le saranno applicable terms and conditions, you will receive a restricted stock assegnate restricted stock della capogruppo quotata Helios ai award of the listed parent company, Helios, under the terms and termini e condizioni specificati nel medesimo LTIP e il cui valore conditions of the LTIP, whose overall value will be equal to a complessivo sarà nella misura massima del 50% della Sua maximum of 50% of your annual gross salary as per article 4.2 retribuzione annua lorda di cui al precedente articolo 4.2 ("LTIP ("LTIP Target"). Under the LTIP, you will have the ability to earn Target"). Nell'ambito del LTIP, Lei potrà ottenere fino a 1.50 up to 1.50 times the LTIP Target in the case of achievement or volte il suddetto LTIP Target nel caso di raggiungimento o exceedance of certain performance metrics under the terms and superamento di determinati parametri di performance, secondo i conditions of the LTIP on the portion of the award that is termini e condizioni di cui al medesimo LTIP, in relazione alla performance based vesting. The vesting of the restricted stock award parte di restricted stock la cui maturazione è determinata sulla may be performance or time based and the allocation of the vesting base della performance. La maturazione delle restricted stock a will be determined by the compensation committee of the Helios Lei assegnate potrà essere legata alla performance o al decorso board of directors. It is understood that all and any values or del tempo, secondo la quanto sarà determinato dal compensation advantages in your favor arising from the LTIP shall not, in any committee del Consiglio di Amministrazione di Helios. Resta sin event, be considered part of your salary as employee and, therefore, d'ora espressamente inteso che qualsivoglia valore o vantaggio will not be included in any calculation of your severance payment in Suo favore derivante dal LTIP non sarà, in nessun caso, (TFR) or any indemnity which the Company should be obliged to pay considerato quale parte della Sua retribuzione e, pertanto, non you at the termination of your employment relationship under to the rientrerà nella base di calcolo del TFR o di qualsivoglia indennità law and the CCNL. che la Società dovesse essere tenuta a corrisponderLe alla cessazione del Suo rapporto di lavoro a norma di legge e del CCNL.

4

Uffici, stabilimento e sede legale Headquarters Registered Office Faster Spa Via Ludovico Ariosto, 7 I-26027 Rivolta d'Adda Cremona, Italy T +39 0363 377211 F +39 0363 377333 info@fastercouplings.com www.fastercouplings.com

o i) o a o, e e o,		respect to the amount of Euro 60,000 gross possibly due to you with the pay-slip of April 2019; (iii) art. 6 of the Contract, concerning variable pay; (iv) articles 4 and 5 of the NCA (as better specified under article 7 below); (v) the Retention Plan; and (vi) the Stock Grants. You hereby expressly acknowledge and declare that the overall economic treatment provided for in this article 4 is a more favorable treatment than the current one and, as from 1 January 2019, it shall entirely supersede and replace the treatment originally agreed and currently in force. You hereby declare to be fully satisfied of the agreement reached and hereby executed, waiving therefore any exception and/or claim in this regard.
	5.	Fringe benefits
a	5.1	You shall continue to use, for both business and private purposes, a category A company car, in accordance with the classification provided for by the company policies in force, currently assigned to you as fringe benefit.
	to io io ii) to ta 99, te re o, o o	vo io i) i) to ta 9, te re o, o 5. 7.1 a

Uffici, stabilimento e sede legale Headquarters Registered Office Faster Spa Via Ludovico Ariosto, 7 I-26027 Rivolta d'Adda Cremona, Italy T +39 0363 377211 F +39 0363 377333 info@fastercouplings.com www.fastercouplings.com

5.2	Inoltre, Le confermiamo che la Società Le metterà a disposizione un alloggio, ad uso abitativo, il cui costo annuo complessivo non potrà essere superiore a Euro 9.000 (qualsiasi ulteriore spesa o costo per l'appartamento sarà a Suo carico). Resta inteso che, considerata l'importanza della Sua presenza presso gli uffici della Società alla luce del Suo nuovo ruolo, Lei si impegna a cercare un appartamento nelle vicinanze della sede della Società. Il valore economico del fringe benefit in parola, determinato secondo le disposizione dell'art. 51, DPR n. 917/96, sarà assoggettato al trattamento fiscale e previdenziale di legge.		5.2	Moreover, as set forth by the Contract, we hereby confirm that the Company will bear the cost for an apartment up to a maximum annual amount of Euro 9,000 (any additional expense or cost will be borne by you). It is understood that, considering the importance of your presence at the Company offices in light of your new role, you will search an apartment close to Company office. The economic value of the fringe benefit of the apartment, calculated according to the provisions of art. 51 of the Presidential Decree no. 917/96, shall be subjected to the fiscal and social security treatments set forth by the laws.	
6. 6.1	Sede di lavoro La Sua sede di lavoro continuerà ad essere presso gli uffici della Società, attualmente siti in Rivolta d'Adda (CR), Via Ludovico Ariosto n. 7, fermo restando il diritto della Società di assegnarLe una diversa sede nel rispetto dell'art. 2103 cod. civ. e delle applicabili disposizioni del CCNL.		6. 6.1	Working place Your place of work will continue to be at the Company's premises currently located in Rivolta d'Adda (CR), at Via Ludovico Ariosto no. 7, without prejudice to the Company's right to relocate you to a different location in compliance with art. 2103 of the Italian civil code and the applicable provisions of the CCNL.	
6.2	Viaggiare in Italia e all'estero, anche per lunghi periodi, farà espressamente parte della Sua attività quale Direttore Generale della Società. In tale prospettiva, pertanto, Lei avrà diritto esclusivamente al rimborso delle spese ragionevoli di viaggio, vitto e alloggio effettivamente sostenute a fronte della presentazione dei relativi giustificativi, atteso che la Sua retribuzione comprende anche il corrispettivo per tale attività.		6.2	Travelling in Italy and abroad, even for long periods, will be part of your activities as General Manager of the Company. In this perspective, you shall exclusively be entitled to be reimbursed all travel, food and accommodation expenses, effectively incurred, provided that you present the appropriate tax receipts, since your salary also includes such obligation.	
7. 7.1	Patto di non concorrenza Tenuto conto del Suo nuovo ruolo all'interno della Società e del Gruppo e delle responsabilità e attività connesse a tale ruolo, si rendono necessarie le seguenti modifiche e integrazioni al PNC in termini di corrispettivo per gli obblighi da Lei assunti.		7. 7.1	Non-competition agreement Considering your new role and responsibilities within the Company and the Group and your responsibilities related to and arising from this role, the following amendments and integrations to the NCA are necessary with regard to consideration for the obligations you have undertaken.	
	Uffici, stabilimentoFaster Spae sede legaleVia Ludovico Ariosto, 7HeadquartersI-26027 Rivolta d'AddaRegistered OfficeCremona, Italy		F +39 info@	0 0363 377211 Cap. Soc. € 9.189.405,00 i.v. 0 0363 377333 PI/CF 04879470963 Ø fastercouplings.com REA Cremona 172071 .fastercouplings.com PEC faster@pec.faster.it	

7.2	Pertanto, gli artt. 4 e 5 del PNC sono sosti disposizioni: A fronte degli impegni da Lei assunti con il pr concorrenza, Lei riceverà un importo annuo a 50.000, che sarà corrisposto in 13 rate mensili uno con la Sua retribuzione mensile lorda. R inteso che, al momento della cessazione de lavoro con la Società, l'importo totale di quan a titolo di corrispettivo per gli obblighi di no potrà essere inferiore, per ciascun anno di du di non concorrenza, al 50% della Sua ultima annua lorda, determinata escludendo il corrisp pagato per gli obblighi di cui al patto di Laddove, dunque, l'importo complessivamento di corrispettivo per il patto di non concrrenza base annua, al 50% della Sua ultima retribu lorda, la Società Le corrisponderà la differenz posticipate di pari importo nel corso dei 3 anni di non concorrenza. Lei riconosce espressamente e concorda che le nel PNC, così come modificato, limiteranm essere assunto quale dipendente di una soc comunque di sottoscrivere un contratto di la riconosce di aver concordato un corrispettivo per giustificare tali restrizioni che, in ogni formazione, competenza e abilità), come espressamente riconosciuto, non Le impedia adeguatamente le Sue capacità profession svolgere altre attività lavorative.	esente patto di non nnuo lordo di Euro di pari importo, in esta espressamente l Suo rapporto di to da Lei percepito n concorrenza non rata degli obblighi a retribuzione fissa pettivo annuo a Lei non concorrenza. e erogatoLe a titolo risulti inferiore, su izione fissa annua a in rate trimestrali di durata del patto restrizioni previste o la possibilità di ietà concorrente o voro; tuttavia, Lei o equo e adeguato caso (data la Sua dai Lei stesso scono di esplicare	provisions: As consideration for t an annual gross amou- instalments of equal a It is expressly unde- employment relationsh paid to you as consider not be lower, for ea- obligations, than 50 determined excluding non-compete covenan you as consideration by you be lower, on gross annual salary, quarterly instalments period of duration of t You expressly acknow NCA will limit the po- case, to work for, a however, you ackno- congruous and justifi- skills, competence and	vledge and agree that the restrictions under the ossibility to be hired as employee by, or, in any company in competition with the Company; owledge that the consideration agreed is ies such restrictions, which (considering you d ability) in any case will not prevent you from g your professional skills and, therefore, from
	e sede legale Via Headquarters 1-26	Ludovico Ariosto, 7 F + 027 Rivolta d'Adda info	39 0363 377211 39 0363 377333 o@fastercouplings.com w.fastercouplings.com	Cap. Soc. € 9.189.405,00 i.v. PI/CF 04879470963 REA Cremona 172071 PEC faster@pec.faster.it

 3, 4, 5, 6 del Contratto, artt. 4 e 5 del PNC, Piano di Retention e Stock Grants, i quali saranno integralmente sostituiti dalle disposizioni dell'Accordo. 8.2 Lei prende atto e, per quanto occorrer possa, acconsente e accetta che la Sua nomina quale <i>Section 16 officer</i> di Helios, di cui al precedente articolo 3.2, nonché l'assegnazione a Suo favore delle <i>restricted stock</i> ai sensi del LTIP di cui al precedente articolo 4.4. implicano la necessità di adempiere agli obblighi di pubblicazione alla SEC previsti dalla normativa applicabile alla capogruppo Helios quale società quotata, tra i quali vi è l'obbligo 	 3, 4, 5, 6 of the Contract, articles 4 and 5 of the NCA, Retention Plan and Stock Grants, which shall be entirely replaced by the terms and conditions of this Agreement. 8.2 You hereby expressly acknowledge, accept and agree that your appointment as a Section 16 officer of Helios, as per article 3.2 above, as well as the restricted stock grants under the LTIP as per article 4.4 above require the compliance with the SEC filing and publication obligations set forth by the rules applicable to the parent company Helios as listed company, which include the obligation to make public the terms and the economic conditions of your 	
che la Sua nomina quale <i>Section 16 officer</i> di Helios, di cui al precedente articolo 3.2, nonché l'assegnazione a Suo favore delle <i>restricted stock</i> ai sensi del LTIP di cui al precedente articolo 4.4. implicano la necessità di adempiere agli obblighi di pubblicazione alla SEC previsti dalla normativa applicabile alla	appointment as a Section 16 officer of Helios, as per article 3.2 above, as well as the restricted stock grants under the LTIP as per article 4.4 above require the compliance with the SEC filing and publication obligations set forth by the rules applicable to the parent company Helios as listed company, which include the obligation to make public the terms and the economic conditions of your	
di rendere pubblici i termini e le condizioni economiche del Suo rapporto di lavoro con la Società. Tutto ciò presuppone il trasferimento dei Suoi dati personali ad altre società del Gruppo e, in particolare, a Helios con sede negli Stati Uniti. Con la sottoscrizione del presente Accordo, quindi, Lei acconsente espressamente al trasferimento dei Suoi dati all'estero.	employment relationship with the Company. This presupposes the transfer of your personal data to other companies of the Group and, specifically, to Helios in the Unites States. Therefore, by signing this Agreement, you expressly agree to the transfer abroad of your personal data.	
8.3 Resta inteso che l'Accordo è redatto in lingua italiana e tradotto in inglese. In caso di difformità tra il testo italiano e quello inglese, la versione italiana prevarrà.	8.3 This Agreement is drafted in Italian and translated into English. In case of conflict between the Italian and the English versions, the Italian version shall prevail.	
Cordiali saluti.	Sincerely yours,	
Faster S.p.A.	Faster S.p.A.	

8

Uffici, stabilimento e sede legale Headquarters Registered Office Faster Spa Via Ludovico Ariosto, 7 I-26027 Rivolta d'Adda Cremona, Italy T +39 0363 377211 F +39 0363 377333 info@fastercouplings.com www.fastercouplings.com

Per ricevuta e integrale e incondizionata accettazione:	For receipt and integral and unconditioned acceptance:
Luogo: Rivolta d'Adda	Place: Rivolta d'Adda
Data: 20/12/2018	Date: 20/12/2018
Matteo Arduini:	Matteo Arduini:
Io sottoscritto, Matteo Arduini	I, the undersigned Matteo Arduini
acconsento	□ accept
non acconsento	□ do not accept
al trasferimento dei miei dati personale all'estero, come indicato	the transfer of my personal data abroad, as per article 8.2 of this
all'articolo 8.2 del presente Accordo.	Agreement.
Luogo: Rivolta d'Adda	Place: Rivolta d'Adda
Data: 20/12/2018	Date: 20/12/2018
Matteo Arduini:	Matteo Arduini:

9

Uffici, stabilimento e sede legale Headquarters Registered Office Faster Spa Via Ludovico Ariosto, 7 I-26027 Rivolta d'Adda Cremona, Italy

T +39 0363 377211 F +39 0363 377333 info@fastercouplings.com www.fastercouplings.com

By hand

Dear Mr. Matteo Arduini Company's office

Rivolta D'Adda, 28th February 2020

Dear Mr. Arduini,

We are pleased to inform you that - based on your performance and commitment during year 2019 - with effect from January 2020, you will be granted an increase of your annual gross base salary of \notin 17.400,00 (a.k.a superminimum).

We also inform you that - with effect from January 2020 - the annual amount for the non-competition agreement in place with the company (referred to in point 7.2 of the employment contract of 20/12/2018):

- (i) will be increased by \notin 4,600.00 gross and will therefore amount to \notin 54,600.00 gross;
- (ii) will be paid in 4 equal instalments of equal amount.

The Target Bonus of the so-called "Short-Term Incentive plan" (STIP, referred to in point 4.3) will continue to be equal to 30% of the gross annual economic treatment (article 4.2), while the amount, based on the Company's performance, can be included between 0 and 200% of the target Bonus.

You will continue to participate in the so-called "Long-term incentive plan" (LTIP, referred to in point 4.4 of the employment contract of 20/12/2018) whose overall value will be increased incrementally by 25% to account for a new compensation element; specifically, nonqualified stock options ("**SO**").

For 2020 your total LTI award will also be rebalanced to: (a) time based restricted stock units (**RSUs**) that vest ratably over a three year period and which make up 25% of the LTIP award; (b) nonqualified stock options that vest ratably over a three year time period and which make up 25% of the LTIP award; and (c) performance based restricted stock units (**PRSUs**) that cliff vest after the completion of a three performance period (i.e., 2020-2022) and which make up 50% of the LTIP award.

As part of the LTIP, you can obtain up to 2 times the aforementioned LTIP Target on the performance-based restricted stock unit portion of the LTI award, in the event of reaching or exceeding the established performance

10

 Uffici, stabilimento
 Faster Spa

 e sede legale
 Via Ludovic

 Headquarters
 I-26027 Riva

 Registered Office
 Cremona, It

Faster Spa Via Ludovico Ariosto, 7 I-26027 Rivolta d'Adda Cremona, Italy T +39 0363 377211 F +39 0363 377333 info@fastercouplings.com www.fastercouplings.com

parameters assigned. The PRSUs will be calculated based upon achievement of metrics that will be communicated in a separate Award Agreement.

It is understood that any and all LTIP awards are made pursuant to the Helios Technologies 2019 Equity Incentive Plan and each award is further subject to the terms and conditions of the accompanying Award Agreement at the time of grant of the RSU and the Stock Options.

The foregoing provisions and the aforementioned documents ("Helios Technologies 2019 Equity Incentive Plan" and "Award Agreement") replace art. 4.4. of the employment contract 12/20/2018 and any other regulation relating to LTIP award.

It is understood that all and any values or advantages in your favor arising from the LTIP shall not, in any event, be considered part of your salary as employee and, therefore, will not be included in any calculation of your severance payment (TFR) or any indemnity which the Company should be obliged to pay you at the termination of your employment relationship under to the law and the CCNL.

For the rest, the regulatory and economic conditions of your employment contract and related accessory agreements remain unchanged.

This communication is drafted in Italian and translated into English. In case of conflict between the Italian and the English versions, the Italian version shall prevail.

11

By asking you to return the attached copy of this letter signed, we send you my best wishes for a successful job.

Best regards.

President of the Board of Directors Faster S.r.l.

Signed for acceptance

Uffici, stabilimento e sede legale Headquarters Registered Office Faster Spa Via Ludovico Ariosto, 7 I-26027 Rivolta d'Adda Cremona, Italy T +39 0363 377211 F +39 0363 377333 info@fastercouplings.com www.fastercouplings.com

By hand

Dear Mr. Matteo Arduini Company's office

Rivolta D'Adda, December 16th 2020

Dear Mr. Arduini,

We are pleased to inform you that - based on your performance and commitment during year 2020 - with effect from January 2021, you will be granted an increase of your annual gross base salary of \notin 19.000,00 (a.k.a superminimum).

We also inform you that - with effect from January 2021 - the annual amount for the non-competition agreement in place with the company (referred to in point 7.2 of the employment contract of 20/12/2018):

(iii) will be increased by \notin 5,200.00 gross and will therefore amount to \notin 59,800.00 gross;

(iv) will be paid in 4 equal instalments of equal amount.

The Target Bonus of the so-called "Short-Term Incentive plan" (STIP, referred to in point 4.3) will be equal to 40% of the gross annual economic treatment (article 4.2), while the amount, based on the Company's performance, can be included between 0 and 200% of the target Bonus.

You will continue to participate in the so-called "Long-term incentive plan" (LTIP, referred to in point 4.4 of the employment contract of 20/12/2018) whose overall value will be equal to 70% of the gross annual economic treatment (article 4.2).

For 2021 your total LTI award will also be rebalanced to: (a) time based restricted stock units (**RSUs**) that vest ratably over a three year period and which make up 25% of the LTIP award; (b) incentive stock options (**SO**) that vest ratably over a three year time period and which make up 25% of the LTIP award; (a) (c) performance based restricted stock units (**PRSUs**) that cliff vest after the completion of a three performance period (i.e., 2021-2023) and which make up 50% of the LTIP award.

As part of the LTIP, you can obtain up to 2 times the aforementioned LTIP Target on the performance-based restricted stock unit portion of the LTI award, in the event of reaching or exceeding the established performance

12

Uffici, stabilimento e sede legale Headquarters Registered Office

Faster Spa Via Ludovico Ariosto, 7 I-26027 Rivolta d'Adda Cremona, Italy T +39 0363 377211 F +39 0363 377333 info@fastercouplings.com www.fastercouplings.com

parameters assigned. The PRSUs will be calculated based upon achievement of metrics that will be communicated in a separate Award Agreement.

It is understood that any and all LTIP awards are made pursuant to the Helios Technologies 2019 Equity Incentive Plan and each award is further subject to the terms and conditions of the accompanying Award Agreement at the time of grant of the RSU and the Stock Options.

The foregoing provisions and the aforementioned documents ("Helios Technologies 2019 Equity Incentive Plan" and "Award Agreement") replace art. 4.4. of the employment contract 12/20/2018 and any other regulation relating to LTIP award.

It is understood that all and any values or advantages in your favor arising from the STIP and the LTIP shall not, in any event, be considered part of your salary as employee and, therefore, will not be included in any calculation of your severance payment (TFR) or any indemnity which the Company should be obliged to pay you at the termination of your employment relationship under to the law and the CCNL.

For the rest, the regulatory and economic conditions of your employment contract and related accessory agreements remain unchanged.

This communication is drafted in Italian and translated into English. In case of conflict between the Italian and the English versions, the Italian version shall prevail.

13

By asking you to return the attached copy of this letter signed, we send you my best wishes for a successful job.

Best regards.

President of the Board of Directors

Faster S.r.l.

Signed for acceptance

Uffici, stabilimento e sede legale Headquarters Registered Office Faster Spa Via Ludovico Ariosto, 7 I-26027 Rivolta d'Adda Cremona, Italy T +39 0363 377211 F +39 0363 377333 info@fastercouplings.com www.fastercouplings.com

Code of Business Conduct and Ethics





Effective Date: January 1 2021

Table of Contents

4	Preface
5	Conflicts of Interest
5	Fair Dealing
6	Confidential Information & Intellectual Property
7	Computers, Telephones & Other Communications Resources
8	Corporate Assets
8	Environmental, Health & Safety
9	Fair Employment Practices
10	Maintaining Books & Records
11	Anti-Bribery & Anti-Corruption

13 International Trade Controls

- 13 Antiboycott Laws
- 14 Antitrust & Fair Competition Laws
- 14 <u>Compliance with Laws, Rules & Regulations</u>
- 15 <u>Communications & Public Affairs</u>
- 15 <u>Contracts Compliance Policy</u>
- 16 <u>Reporting Violations</u>
- 16 <u>Non-Retaliation for Reporting</u>
- 17 <u>Coordination for Workplace Policies</u>

17 <u>Acknowledgement</u>

2 / CODE OF BUSINESS CONDUCT AND ETHICS

Dear Helios Colleagues:

Helios is committed to conducting business with the highest degree of ethics, integrity, and compliance with laws worldwide. Helios's Code of Ethics and Business Conduct ("Code") reflects this commitment.

Now more than ever, in such a rapidly changing world, it is important to leverage and lean on our collectiveguiding principles and codes. The Code was developed to provide clear guidelines to help you make ethical decisions as we do business globally every day. As a global corporation, we operate in many cultures and countries with different laws and customs. Our commitment to ethical behavior may sometimes set standards that are beyond what is required by local law or custom. I encourage all colleagues to ask questions if you are unsure whether your actions or those of a colleague are permitted under the Code.

Our continued success depends on us conducting business in an ethical manner every day, no exceptions. Therefore, I encourage you to report any misconduct when suspected. Every time you report a concern regarding a violation of our Code, you are making a difference for everyone at Helios Technologies and you have my full support and appreciation.

Our Company's reputation is one of our most valuable assets. Maintaining our reputation is critical to retaining our talented employees, loyal channel partners and supportive shareholders. We have worked over many decades to build our strong corporate reputation and it is something that we all need to focus our energy on maintaining. I believe Warren Buffet's famous quote sums it well:

"It takes 20 years to build a reputation and five minutes to ruin it. If you think about that, you'll do thingsdifferently."

There is never any retribution or reprisals for making a report in good faith. The Helios Reporting hotline can be accessed via the following web address: <u>heliostechnologies.ethicspoint.com</u>.

I would like to thank all of you for your enduring commitment and support in working toward and holding each other to the highest levels of standards and ethics.

Respectfully,

Josef Matosevic President and Chief Executive Officer Helios Technologies, Inc.



Helios Technologies Code of Business Conduct and Ethics



Preface

The world is changing

rapidly, but the way we manage Helios Technologies and the values we live by have not changed.

Helios Technologies (the "Company") demands the highest standards of ethical conduct of its Directors, Officers, and Employees who are expected to conduct their business in an ethical manner consistent with the Helios Code of Business Conduct and Ethics ("Code").

This Code is applicable to all Directors, Officers and Employees (collectively, "Associates") of the Company and all its subsidiaries and affiliates and is in addition to, and not in lieu of, any similar or related program applicable to the Company or in place of any applicable employee handbook that may at one of the Company's subsidiaries.

This Code sets forth the compliance policies of the Company and in

certain cases is supplemented by

4 / CODE OF BUSINESS CONDUCT AND ETHICS

the more detailed implementation guidelines and procedures referenced in the Code. This Code exists in conjunction with both the Helios Code of Conduct for Suppliers and Third-Party Vendors and Corporate Responsibility Policy. Associates will acknowledge receipt and understanding of this Code upon original publication or when they join the Company. Periodic acknowledgements may be required for updates as appropriate. All Associates must read and understand this Code and comply with both letter and spirit. Ignorance of this Code will not excuse any Associates from its requirements. The Code can be found at: https://

ir.heliostechnologies.com/corporategovernance and is also considered to be part

be distributed in your workplace.

This Code does not, and is not intended to, specify all situations that

may call for the exercise of sound,

ethical judgment. Rather, this Code broadly outlines the obligations for the ethical conduct inherent in employment with, and service to, the Company and at the same time reinforces our core values. Associates must conduct themselves in such a manner as to avoid not only any violation of this Code, but also the appearance of any ethical impropriety.

If any Associate becomes aware of a situation or incident that may violate this Code, they must report the situation or incident as outlined below in "Reporting Violations." All Associates may raise concerns anonymously. Any Associate found to have violated any terms of this Code will be subject to disciplinary action, up to and including termination of employment.

Conflicts of Interest

Conflicts of interest are to be avoided. A conflict of interest exists when an individual's private interest interferes, or appears to interfere, with the interests of the Company. Conflicts of interest include, but are not limited to, improper use, misuse or disposal of Company property, information or position for personal gain or competition with the Company, whether such gain or competition is direct or indirect.

Similarly, gifts, entertainment, business opportunities, payments, kickbacks, and any other goods or services provided directly or indirectly to an Associate by, or on behalf of, a customer, vendor, consultant, partner, or anyone else directly or indirectly doing business with the Company may result in a conflict of interest. Promotional items of nominal value and other limited entertainment reasonable and necessary to support business activities, provided the foregoing are infrequent and non-lavish, may be accepted. Situations that may suggest the existence of a conflict of interest may not always be clear, and any Associate who plans to take an action that may give rise to a conflict of interest should address the potential conflict with his or her supervisor or other responsible Company representative. And any Associate who becomes aware of a conflict or potential conflict must immediately disclose the conflict to his or her supervisor or other responsible Company representative. The Company's Board of Directors must determine the existence of and resolve any apparent conflicts of interest between any Director and the Company.

Fair Dealing

Associates should deal fairly with customers, vendors, competitors, and each other. The Company competes in the marketplace in a fair and honest manner, gaining its competitive advantages through superior performance and execution, rather than through unethical or illegal practices. Improper use of proprietary information, manipulation, concealment, or abuse of any information and misrepresentation of material facts are all prohibited by this Code, whether or not such actions are considered unlawful. Associates are prohibited from making deliberate misrepresentations regarding the Company or its business operations or creating or assisting the creation of any false or misleading entry in the books or records of theCompany.

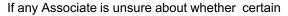
Confidential Information & Intellectual Property

Associates must maintain the integrity of

confidential information and ensure that such information is used only for its intended purposes. Confidential information typically includes valuable commercial information, owned by the Company or another company, which is competition sensitive and not generally known to the public. It may include certain written or oral information, data or documents relating to a business, including, without limitation, current or prospective customer or vendor lists, pricing or rebate information, guidelines, manuals, technical information or drawings, standard operating procedures, personal notes, worksheets, computer data, source code, presentations, memoranda of the company concerning operations or sales and marketing, techniques and studies, financial and corporate records, and information pertaining to pending or future acquisitions, divestures or similar transactions.

information is confidential and what restrictions may apply, please contact the Chief Legal and Compliance Officer (CLCO). Contact information can be found on page 12.

Intellectual Property includes trademarks, tradenames, domain names, software, patents and trade secrets owned by the Company or another entity. Such property must be used properly and protected from infringement by others. Any unauthorized use of Intellectual Property maycause significant liability to the infringing party. If any Associate has any questions concerning the use of the Company's or another entity's intellectual property, please contact the CLCO.





Computers, Telephones & Other Communications Resources

Associates must take all due care to maintain

the security and privacy of the Company's computer, telephone, and other communications resources because they are a crucial aspect of our Company's property, both physical and intellectual. If an Associate has reason to believe that our network security has been violated – if, for instance, (s)he has reason to believe that a network password may have been compromised – (s)he must promptly report the incident to the CLCO.

The Company has a strong interest in protectingits Associates and users and maintaining the security and integrity of its resources and property. Consistent with that interest, the Company reserves the right to monitor access and disclose communications made on or information stored in any and all of its workareas, work product, and equipment, including technological resources. This means that the Company cannot and does not guarantee the confidentiality of any material stored on Company systems or facilities, including any material stored physically or electronically on the Company's email or voicemail systems or on computers on the Company's premises.

This also means that for legitimate businesspurposes (such as the need to access business records, to administer electronic facilities, to investigate suspected misconduct or to prevent misconduct from occurring), we monitor, access, and disclose information or communications, including personal information and communications, made or stored on the Company's facilities or premises. Any misuse of Company property or resources or any other

misconduct discovered through monitoring,

access or disclosure, regardless of the reason for the monitoring, access, or disclosure, is a violation of this Code and is subject to appropriate disciplinary action, up to and including termination of employment.



Living the Code

Q:

My laptop has a large amount of company confidential information on it. I take my laptop home every night, but occasionally stop at the gym or go out to eat on my way home. What should I do with my laptop?

A: You should take all reasonable steps to protect company information and property, keeping your laptop in the safest place possible and not leave it where it is likely to be stolen. You have a duty to safeguard company confidential information you possess and should take steps to encrypt the data stored on your laptop if possible.

Corporate Assets

All Associates have a duty to safeguard the

Company's assets against theft, loss, or misuse. Assets include intangible assets (e.g., customer lists, manufacturing processes, engineering drawings, software code, intellectual property) and tangible assets (e.g., money, vehicles, equipment, supplies, inventory, facilities, materials). The Company expects Associates to be vigilant in protecting trade secrets, business data, and proprietary know-how. Similarly, Associates are required to maintain an accurate accounting for theuse of the Company's assets as well as of personnel time. Resources must not

be diverted for unauthorized uses. Unless

specifically authorized, Associates may notmisuse or remove company property from Company facilities (e.g., furnishings, equipment, supplies, software, systems). Further, Associates are required to prevent theft or misappropriation of company property by taking care to limit such losses by normal precautions and handling assets in a prudent manner.

Environmental, H ealth & Safety

The Company is committed to protecting the environment and complying with applicable environmental laws, rules, and regulations, including without limitation those pertaining to the proper storage, handling, and disposal of hazardous materials and wastes as well as the proper management of wastewater and storm water. All Associates must comply with all appli- cable environmental laws and the environmen- tal, health & safety guidelines applicable to their work location.

Living the Code

Q:

My supervisor asked me not to report a minor injury I recently had at work. Is this ok not to report?

A: No, this is not ok. No matter how minor the injury, you should report all job-related injuries and accidents. Tracking injuries, including those that are minor, helps us to spot trends that can help us avoid more serious accidents.

Fair Employment Practices

The Company believes that all people should be treated with dignity and respect. Any conduct that fails to show appropriate respect to others, including fellow Associates, customers, vendors, and guests, is inconsistent with the Company's values and is unacceptable. The following are examples of such unacceptable conduct: insults; threats; intimidation; retaliation; profanity; ridicule; vulgarity; discrimination; harassment; physical or verbal abuse; sexually explicit humor, conversation or behavior; gossip; slurs or stereotyping; unwelcome sexual advances; unwelcome touching or invasion of personal space; ignoring the rights of others; and insensitivity to the beliefs and customs of others.

The Company is committed to maintaining a workplace environment free from discrimination and harassment. In keeping with this policy, the Company strictly prohibits unlawful discrimination or harassment of any kind,

including discrimination or harassment on the

basis of race, color, veteran status, religion, national origin, ancestry, pregnancy status, gender, sex, age, marital status, disability, medical condition, sexual orientation, gender identity or expression or any other characteristics protected by law. We strictly prohibit all forms of unlawful harassment (whether verbal, physical, visual or otherwise) on the part of all Associates, temporary workers, independent contractors, interns, and other service providers.

The Company is committed to providing workplaces that are free of substance abuse. Accordingly, Associates are expected to perform their duties free from the influence of illegal or unauthorized drugs or alcohol. In addition, the use, possession, or distribution of illegal or unauthorized drugs or alcohol on Company time or Company premises is prohibited.

Living the Code

- Q: A co-worker has been accessing sexually explicit material on his computer and has also been sending me jokes and links to websites that make me feel uncomfortable. What should I do?
- A: If you feel comfortable doing so, you can speak directly to your co-worker and tell that person to stop the behavior. Your best course of action would be to contact Human Resources about the situation or any member of the management team.

Q:

My co-worker came to work today smelling of alcohol, slurring her speech, and stumbling. I think she is drunk. What should I do?

A:

You should report your co-worker's behavior to a member of management or Human Resources immediately. Your co-worker's behavior is in violation of our drug free workplace policies and can put the safety and health of herself and co-workers at risk.

Maintaining Books & Records

Accurate financial reporting is a core aspect

of how we conduct business. Our goal at the Company is, and will always be, accounting transparency and accuracy. To meet this standard, we consider it essential to maintain detailed, accurate books, records, and accounts to accurately reflect our transactions and to provide full, fair, accurate, timely, and understandable disclosure in reports and documents that we file, or may file, with or submit to any governmental agency, or in any other public communications. To ensure that we provide true, accurate, and complete information, we maintain a system of internal accounting controls to reinforce and verify our own compliance with these policies. Associates must always stay in full compliance with any system of internal controls that is communicated to them by Company management.



10 / CODE OF BUSINESS CONDUCT AND ETHICS

Living the Code

- Q: My manager told me that we are under a lot of pressure to make sure we "make our numbers" this quarter. I know a customer who will probably place a sizable order next quarter, can I put this order in now to help the current quarter?
- A: No. We have an obligation to have accurate financial records. If you have questions concerning when revenue can be booked, you should address those to your manager or accounting department.
- Q: My co-worker has had a lot of problems getting to work on time. He has clocked in late several times this month and has been put on disciplinary action. I don't want him to get terminated. Is it okay for me to clock in for him? He is usually just a few minutes late.
- A: No. We have an obligation to accurately record hours worked. Another employee cannot clock in or out for a co-worker, except in limited situations approved by management. Further, clocking in or out for another person can subject you to disciplinary action, up to and including termination of your employment.

Anti-Bribery & Anti-Corruption

The Company's commitment to acting with integrity includes compliance with all anti-corruption laws in the countries where it operates or does business. This includes compliance with the U.S. Foreign Corrupt Practices Act, the U.K. Bribery Act, and other similar laws which prohibit improper payments such as bribes and kickbacks, and promises and offers to make such payments to public officials.

Prohibition on Bribery and Kickbacks

Bribery is the act of giving something of value – including charitable donations, cash, travel expenses, gifts, offers of entertainment, and any other thing of value to the recipient – in order to obtain or retain business or any other improper advantage. Kickbacks are the return of a sum received, or due to be received, as part of an agreement to establish or foster business. Bribes, kickbacks, and offers to make such payments are against Company policy, whether the person engaging in the prohibited conduct is employed by the Company or by a third party. Such third parties include distributors, customers, agents, consultants, brokers, jointventure partners, and business partners of all kinds that are acting on our behalf or in connection with theCompany's business.

Accordingly, Associates are not permitted under any circumstances to pay or receive bribes or kickbacks in connection with your conduct of the Company's business. This includes tips of any size, gratuities, holiday gifts, promotional gifts, charitable contributions, political contributions, and anything else of value. Associates are also prohibited from engaging in any other activitythat would similarly damage the Company's reputation or integrity. This may sometimes be challenging because in some parts of the world (including some places where we operate) making these kinds of payments is commonplace, or even expected. Even in those situations, it is essential thatAssociates adhere to Company policy and refrain from making such payments – even if it makes doing business more difficult. It is not a defense that "everybody does it."

(continued on page 12)

Living the Code

- Q: I am working on getting new business for the Company and plan to host a luncheon that will involve foreign officials. Is this permissible?
- A: A reasonable cost for a normal business lunch with a governmental official may not be prohibited under the FCPA or local law. However, you must receive pre-approval from your manager before the event. Your manager, along with the Helios CLCO, can help determine whether this could create the appearance of bribery.

Anti-Bribery & Anti-Corruption (continued)

Business Partners

Just as Associates are not permitted to make improper payments, Associates are not permitted to employ or use third parties to do so. Our business partners (such as distributors, resellers, integrators, OEM's, consultants, advisors or other third parties who perform services for us) are held to the same high ethical standards that we set for our own employees. If any of our business partners is found or even suspected of engaging in improper acts on our behalf or in connection with our business, those actions or suspicions must be reported to our CLCO so that we may take appropriate action. Contact information for our CLCO is as follows:


Melanie Nealis Chief Legal and Compliance Officer HELIOS TECHNOLOGIES, INC. Direct +1 941 362 1313 Melanie.Nealis@HeliosTechnologies.com

Dealing with Government or Foreign Officials

Associates should exercise particular vigilance when dealing with government or foreign officials. The term "foreign officials" means officials of any government other than the United States. The term "government official" includes any person acting in an official capacity or on behalf of a government, or a governmental agency or department, including businesses with governmental ownership (such as a national oil company), a public international agency (such as the United Nations or World Bank), a political party, or candidate for public office. If an Associate is uncertain whether someone is considered a government or foreign official, consult the CLCO.

Recordkeeping

Our commitment to compliance with anti-corruption laws extends to our recordkeeping. All Company expenses must be accurately recorded and supported by accurate documentation that clearly reflects the economic realities of the underlying transactions.



International Trade Controls

Associates must comply with controlling international trade control and customs laws and regulations, including but not limited to those pertaining to the export of goods, services, technology, and technical data.

In executing their duties, Associates mustensure the Company does not participate in boycotts or other trade practices prohibited or penalized under the laws of the United States of America or other applicable local laws, rules or regulations. Associates with any questions concerning whether the Company is in compliance with controlling international trade controls and customs laws — including complying with laws from other countries that may have laws that conflict with U.S. laws — must address their concerns with the CLCO.

Living the Code

- Q: I have a customer who wants to place an order where our products will be shipped to a country that has been subject to a comprehensive economic embargo by the United States. Can I ask my distributor or my foreign subsidiary to place this order for us instead?
- A: No. The economic embargoes and trade sanctions apply to all of Helios, its distributors, and channel partners. If we know or should have known that our products are going to a denied party or country, we can be held responsible. If you have questions on a trade issue, you should contact the CLCO.

Antiboycott Laws

The U.S. Antiboycott laws and regulations prohibit participation in or cooperation with the Arab boycott of Israel or any other unsanctioned boycott. Prohibited cooperation includes compliance with requests to take boycott-related actions, including providing information or making certifications that are boycott related. Moreover, most boycott-related requests trigger reporting obligations under the law. These laws are exceedingly complicated, containing detailed prohibitions and exceptions, and violations are heavily penalized. To ensure that the Company does not violate these laws, Associates must obtain prompt legal advice from the CLCO (or approved outside counsel) whenever boycott questions arise or if Associates are asked verbally or in writing to take any boycott-related action.

Antitrust & Fair Competition Laws

Competition laws generally prohibit agree- ments that unreasonably restrain competition. Prohibitions include agreements with anyo- ne, including competitors, customers, and suppliers, which unreasonably restrain tra- de. Such agreements can be reflected in tacit understandings, oral commitments, or written contracts.

Associates must never enter into any agree-ment with a competitor pertaining to fixing pri- ces, terms, costs, or profit margins, or refusing to deal with a customer or a supplier, or dividing territories or customers, or restricting research and development. Further, Associates must not enter arrangements that "tie" two products together so that one will not be sold without the other, or that restrict resale prices. Exclusive dealing arrangements and licensing arrange- ments that restrict the scope or terms of resale of the licensed products may also raise issues under the competition laws, and Associates should consult with the CLCO prior to entering into any such arrangement.

It is important that our Associates also maintain and preserve the confidences of prior emplo- yers and/or confidential information that may belong to a competitor or another party. In the event you have questions about how to handle information of a sensitive or competitive nature, you should contact the CLCO.

14 / CODE OF BUSINESS CONDUCT AND ETHICS

Compliance with Laws, Rules & Regulations

The Company takes its responsibilities to comply with applicable laws and regulations very seriously. All Associates must take the time to familiarize themselves with the laws and regulations that apply to their respective work responsibilities. Any violation of applicable law may subject the violating individual to disciplinary action, up to and including termination of employment, in addition to whatever possible civil and/or criminal liability may be incurred by such violation. Please contact the CLCO if you have any questions as to applicable laws or regulations.

Living the Code

At an industry conference, I had lunch with a sales representative of a competitor. He suggested, "we'd all do better if we divide up territories". Is this a good idea?
 A: No. The sales representative is suggesting something that can be in violation of fair competition laws. You should not participate in any discussion of this nature and you should report this conversation to your supervisor and the CLCO.

Communications & Public Affairs

Information disseminated about the Companymust be both accurate and consistent. For this reason, the Investor Relations and Marketing functions are responsible for the Company's internal and external communications. These functions are responsible for all marketing and advertising activities and communications with the media, local communities and government officials in both routine and non- routine situations, and for all Company-wide communications with our Associates.

Contracts Compliance Policy

The Company must ensure that contracts and other agreements ("Contracts") that it is bound by: (a) are reviewed, negotiated and signed by authorized Associates in a consistent manner; (b) contain provisions that reflect our understanding of the particular commercial transaction while limiting any potential risk or liability to the Company; and (c) do not conflict with our organizational documents, Delegation of Authority guidelines, or other businessprocess requirements, if any.

Contracts include any contracts, agreements, documents or understandings, in any form, under which the Company agrees to (a) buy, sell, or store products, (b) provide or receive services, (c) acquire, own, lease, or dispose of real or personal property, or (d)otherwise make a payment or other financial commitment. Contract types may include, but are not limited to: service agreements, sales

Living the Code

Q:

A reporter called to ask for a comment in connection with my work. I know the answer to her question. Can I tell her what she wants to know?

A: No. You should not answer any quetions from reporters unless you receive approval from the Company. If you have any questions about your response, you should contact the Corporate Communications Department.

agreements, supplier buying agreements, consulting agreements, software agreements, bids, equipment agreements, confidentiality and non-disclosure agreements, purchase orders, lease agreements, licenses, memoranda of understanding, letters of intent, requests for proposal, statements of work, formal or informal settlement agreements, releases, and any other contracts used in the day-to-day operations of the business. Contracts also include any contracts, agreements, documents or understandings with federal, state, provincial and local government agencies, including formal and informal settlement agreements, consent orders and such other agreements that bind the Company in any manner. This list is not intended to be all-inclusive; thus, any questions about whether a particular arrangement gives rise to or requires a Contract, or whether a document is subject to this Policy, should be directed to the CLCO.

Reporting Violations

If any Associate discovers a violation of this Code, the Associate should report it promptly to their local leader, the CLCO, or any management-level employee of the Company.

If you still are concerned after speaking with your local leader or feel uncomfortable speaking with them (for whatever reason), you may report your concern to the confidential hotline. We have retained the services of an independent company, EthicsPoint, to take a report from Associates over a toll-free telephone line or via an online submission. The EthicsPoint employees who answer the Reporting Hotline are trained to listen carefully, ask questions and document the situation accurately and anonymously.

The Helios Reporting Hotline can be accessed via the following address: <u>heliostechnologies. ethicspoint.com</u>. From the website, you can identify the country and location you are reporting on and enter the report via an online portal or through a designated phone number specific to the country you are reporting from.

Non-Retaliation for

Reporting

In all cases there will be no reprisals for raisingconcerns in good faith, and every effort will be made to maintain confidentiality. We enforce a strict "no retaliation" policy. Retaliation for raising a potential violation of this Code, or for participating in any investigation of a possible violation of this Code, is strictly prohibited. If a complaint of retaliation is substantiated, appropriate disciplinary action will be taken, up to and including termination of employment of the retaliating person.



This Code of Business Conduct and Ethics does not create a contract between the Company and any Associate, Officer or Director and no promise of any kind is made by the Company in this Code of Business Conduct and Ethics. The Company is free to change the terms of this Code of Business Conduct and Ethics without having to consult with or obtain the agreement of any Associate. Unless otherwise agreed to in writing by the Company and an Associate, each of the Company and our Associates continue to have the authority to terminate the employment relationship at will, and the Company has the authority to change the terms of an Associate's employment, in each case with or without cause and with or without prior notice. This at-will status can only be modified if such modification is in writing.

Coordination with Workplace Policies

This Code is intended to be read in conjunction with any local workplace policies, procedures, and processes. In the event anything in this Code conflicts with a local policy or procedure, this Code will govern.

Acknowledgement

This is an important policy that affects us all. Please acknowledge that you understand the policy, agree and commit to it, and then return your acknowledgement to your local human resources representative.

Date:_____

Signature:

Printed Name:

SUBSIDIARIES OF THE COMPANY

	Organized under the	Additional Name Under Which Subsidiary Does
Name of Subsidiary	laws of	Business
Balboa Water Group, LLC	Delaware	
Custom Fluidpower Pty. Ltd.	Australia	
Custom Fluidpower Vietnam Company Ltd.	Vietnam	
Enovation Controls, LLC	Oklahoma	Murphy, Zero Off
Enovation Controls Europe, Ltd.	United Kingdom	
Enovation Controls, Ltd.	United Kingdom	
Enovation Controls India Private Limited	India	
Faster S.r.l.	Italy	Faster
Faster Inc.	Ohio	Faster
Faster Hydraulics Pvt. Ltd.	India	Faster
Faster Germany GmbH	Germany	Faster
Faster Hydraulics Shanghai Co. Ltd.	The People's Republic of China	Faster
Faster do Brasil Ltda.	Brazil	Faster
Guwing Holdings Pty. Ltd.	Australia	
Helios Center of Engineering Excellence	Delaware	
HydroAir International ApS	Denmark	
Spa & Bath Holdings, Inc	Delaware	
Sun Hydraulics LLC	Florida	
Sun Hydraulik Holdings Limited	United Kingdom	Sun Hydraulics
Sun Hydraulics Limited	United Kingdom	Sun Hydraulics
Sun Hydraulik GmbH	Germany	Sun Hydraulics
Sun Hydraulics Korea Corporation	South Korea	Sun Hydraulics
Sun Hydraulics (China) Co Ltd.	The People's Republic of China	Sun Hydraulics
Sun Murphy International Trading (Shanghai) Co., Ltd.	The People's Republic of China	
Polyusus Lux IV S.A.R.L.	Luxembourg	

Consent of Independent Registered Public Accounting Firm

We have issued our reports dated March 2, 2021, with respect to the consolidated financial statements and internal control over financial reporting included in the Annual Report of Helios Technologies, Inc. and subsidiaries on Form 10-K for the year ended January 2, 2021. We consent to the incorporation by reference of said reports in the Registration Statements of Helios Technologies, Inc. and subsidiaries on Form S-3 (File No. 333-222760) and on Forms S-8 (File No. 333-232173, File No. 333-30801, File No. 333-83269, File No. 333-62816, File No. 333-66008, File No. 333-119367, File No. 333-124174, File No. 333-158245, and File No. 333-184840).

/s/ Grant Thornton LLP

Tampa, Florida March 2, 2021

CERTIFICATION

I, Josef Matosevic, certify that:

1. I have reviewed this Annual Report on Form 10-K for the year ended January 2, 2021, of Helios Technologies, Inc.;

2. Based on my knowledge, this report does not contain any untrue statement of a material fact or omit to state a material fact necessary to make the statements made, in light of the circumstances under which such statements were made, not misleading with respect to the period covered by this report;

3. Based on my knowledge, the financial statements, and other financial information included in this report, fairly present in all material respects the financial condition, results of operations and cash flows of the registrant as of, and for, the periods presented in this report;

4. The registrant's other certifying officer and I are responsible for establishing and maintaining disclosure controls and procedures (as defined in Exchange Act Rules 13a-15(e) and 15d-15(e)) and internal control over financial reporting (as defined in Exchange Act Rules 13a-15(f) and 15d-15(f)) for the registrant and have:

- (a) Designed such disclosure controls and procedures, or caused such disclosure controls and procedures to be designed under our supervision, to ensure that material information relating to the registrant, including its consolidated subsidiaries, is made known to us by others within those entities, particularly during the period in which this report is being prepared;
- (b) Designed such internal control over financial reporting, or caused such internal control over financial reporting to be designed under our supervision, to provide reasonable assurance regarding the reliability of financial reporting and the preparation of financial statements for external purposes in accordance with generally accepted accounting principles;
- (c) Evaluated the effectiveness of the registrant's disclosure controls and procedures and presented in this report our conclusions about the effectiveness of the disclosure controls and procedures, as of the end of the period covered by this report based on such evaluation; and
- (d) Disclosed in this report any change in the registrant's internal control over financial reporting that occurred during the registrant's most recent fiscal quarter (the registrant's fourth fiscal quarter in the case of an annual report) that has materially affected, or is reasonably likely to materially affect, the registrant's internal control over financial reporting; and

5. The registrant's other certifying officer and I have disclosed, based on our most recent evaluation of internal control over financial reporting, to the registrant's auditors and the audit committee of the registrant's board of directors (or persons performing the equivalent functions):

- (a) All significant deficiencies and material weaknesses in the design or operation of internal control over financial reporting which are reasonably likely to adversely affect the registrant's ability to record, process, summarize and report financial information; and
- (b) Any fraud, whether or not material, that involves management or other employees who have a significant role in the registrant's internal control over financial reporting.

Date: March 2, 2021

/s/ Josef Matosevic Josef Matosevic President and Chief Executive Officer

CERTIFICATION

I, Tricia L. Fulton, certify that:

1. I have reviewed this Annual Report on Form 10-K for the year ended January 2, 2021, of Helios Technologies, Inc.;

2. Based on my knowledge, this report does not contain any untrue statement of a material fact or omit to state a material fact necessary to make the statements made, in light of the circumstances under which such statements were made, not misleading with respect to the period covered by this report;

3. Based on my knowledge, the financial statements, and other financial information included in this report, fairly present in all material respects the financial condition, results of operations and cash flows of the registrant as of, and for, the periods presented in this report;

4. The registrant's other certifying officer and I are responsible for establishing and maintaining disclosure controls and procedures (as defined in Exchange Act Rules 13a-15(e) and 15d-15(e)) and internal control over financial reporting (as defined in Exchange Act Rules 13a-15(f) and 15d-15(f)) for the registrant and have:

- (a) Designed such disclosure controls and procedures, or caused such disclosure controls and procedures to be designed under our supervision, to ensure that material information relating to the registrant, including its consolidated subsidiaries, is made known to us by others within those entities, particularly during the period in which this report is being prepared;
- (b) Designed such internal control over financial reporting, or caused such internal control over financial reporting to be designed under our supervision, to provide reasonable assurance regarding the reliability of financial reporting and the preparation of financial statements for external purposes in accordance with generally accepted accounting principles;
- (c) Evaluated the effectiveness of the registrant's disclosure controls and procedures and presented in this report our conclusions about the effectiveness of the disclosure controls and procedures, as of the end of the period covered by this report based on such evaluation; and
- (d) Disclosed in this report any change in the registrant's internal control over financial reporting that occurred during the registrant's most recent fiscal quarter (the registrant's fourth fiscal quarter in the case of an annual report) that has materially affected, or is reasonably likely to materially affect, the registrant's internal control over financial reporting; and

5. The registrant's other certifying officer and I have disclosed, based on our most recent evaluation of internal control over financial reporting, to the registrant's auditors and the audit committee of the registrant's board of directors (or persons performing the equivalent functions):

- (a) All significant deficiencies and material weaknesses in the design or operation of internal control over financial reporting which are reasonably likely to adversely affect the registrant's ability to record, process, summarize and report financial information; and
- (b) Any fraud, whether or not material, that involves management or other employees who have a significant role in the registrant's internal control over financial reporting.

Date: March 2, 2021

/s/ Tricia L. Fulton Tricia L. Fulton Chief Financial Officer

CERTIFICATION PURSUANT TO 18 U.S.C. § 1350

I, Josef Matosevic, the Chief Executive Officer of Helios Technologies, Inc. (the "Company"), certify that (i) the Annual Report on Form 10-K for the Company for the year ended January 2, 2021 (the "Report"), fully complies with the requirements of Section 13(a) or 15(d) of the Securities Exchange Act of 1934 and (ii) the information contained in the Report fairly presents, in all material respects, the financial condition and results of operations of the Company.

/s/ Josef Matosevic Josef Matosevic President and Chief Executive Officer March 2, 2021

CERTIFICATION PURSUANT TO 18 U.S.C. § 1350

I, Tricia L. Fulton, the Chief Financial Officer of Helios Technologies, Inc. (the "Company"), certify that (i) the Annual Report on Form 10-K for the Company for the year ended January 2, 2021 (the "Report"), fully complies with the requirements of Section 13(a) or 15(d) of the Securities Exchange Act of 1934 and (ii) the information contained in the Report fairly presents, in all material respects, the financial condition and results of operations of the Company.

/s/ Tricia L. Fulton Chief Financial Officer March 2, 2021